

# 8. SETUP PHOTOS


#### ANTENNA PORT CONDUCTED RF MEASUREMENT SETUP




## RADIATED RF MEASUREMENT SETUP


### **ABOVE 1GHz**






### **BELOW 1GHz**





## POWERLINE CONDUCTED EMISSIONS MEASUREMENT SETUP





**END OF REPORT**