

1. Photographs of Conducted Emissions Test Configuration




FRONT VIEW





2. Photographs of Radiated Emissions Test Configuration

Test Configuration: 30MHz~1GHz / Test Mode: Mode 1




FRONT VIEW





Test Configuration: Above 1GHz

For Radiated Emission:




FRONT VIEW





For Band Edge:



FRONT VIEW

