

## Appendix A. Test Photos

FCC ID: TC2-N1003 Page No. : A1 of A8






## 1. Photographs of Conducted Emissions Test Configuration



**FRONT VIEW** 



**REAR VIEW** 

FCC ID: TC2-N1003 Page No. : A2 of A8







**CLOSE-UP VIEW** 

FCC ID: TC2-N1003 Page No. : A3 of A8





## 2. Photographs of Radiated Emissions Test Configuration

Test Configuration: 9kHz ~30MHz / Test Mode: Mode 4



**FRONT VIEW** 




**REAR VIEW** 

FCC ID: TC2-N1003 Page No. : A4 of A8






Test Configuration: 30MHz~1GHz / Test Mode: Mode 4



**FRONT VIEW** 




**REAR VIEW** 

FCC ID: TC2-N1003 Page No. : A5 of A8








**CLOSE-UP VIEW** 

FCC ID: TC2-N1003 Page No. : A6 of A8






Test Configuration: Above 1GHz



**FRONT VIEW** 




**REAR VIEW** 

FCC ID: TC2-N1003 Page No. : A7 of A8







**CLOSE-UP VIEW** 

FCC ID: TC2-N1003 Page No. : A8 of A8