

# **COMOSAR E-Field Probe Calibration Report**

Ref: ACR.345.3.20.MVGB.A

# SHENZHEN STS TEST SERVICES CO., LTD. 1/F, BUILDING 2, ZHUOKE SCIENCE PARK, CHONGQING ROAD

## FUYONG, BAO' AN DISTRICT, SHENZHEN, CHINA MVG COMOSAR DOSIMETRIC E-FIELD PROBE SERIAL NO.: SN 41/18 EPG0334

Calibrated at MVG

Z.I. de la pointe du diable Technopôle Brest Iroise - 295 avenue Alexis de Rochon 29280 PLOUZANE - FRANCE

## Calibretion date: 07/14/2020



Accreditations #2-6789 and #2-6814 Scope available on www.cofrac.fr

Summary:

This document presents the method and results from an accredited COMOSAR E-Field probe calibration performed at MVG, using the CALIPROBE test bench, for use with a MVG COMOSAR system only. The test results covered by accreditation are traceable to the International System of Units (SI).



	Name	Function	Date	Signature
Prepared by :	Jérôme LUC	Technical Manager	7/28/2020	JE
Checked by :	Jérôme LUC	Technical Manager	7/28/2020	K
Approved by :	Yann Toutain	Laboratory Director	7/28/2020	this

	Customer Name
Distribution :	Shenzhen STS Test Services Co., Ltd.

Issue	Name	Date	Modifications
А	Jérôme LUC	7/28/2020	Initial release

Page: 2/10



## **TABLE OF CONTENTS**

1	Devi	ce Under Test4	
2	Prod	uct Description	
	2.1	General Information	4
3	Mea	surement Method4	
	3.1	Linearity	4
	3.2	Sensitivity	
	3.3	Lower Detection Limit	5
	3.4	Isotropy	5
	3.5	Boundary Effect	5
4	Mea	surement Uncertainty	
5	Calil	oration Measurement Results	
	5.1	Sensitivity in air	6
	5.2	Linearity	7
	5.3	Sensitivity in liquid	7
	5.4	Isotropy	
6	List	of Equipment10	



## **1 DEVICE UNDER TEST**

Device Under Test			
Device Type	COMOSAR DOSIMETRIC E FIELD PROBE		
Manufacturer	MVG		
Model	SSE2		
Serial Number	SN 41/18 EPGO334		
Product Condition (new / used)	New		
Frequency Range of Probe	0.45 GHz-6GHz		
Resistance of Three Dipoles at Connector	Dipole 1: R1=0.191 MΩ		
	Dipole 2: R2=0.216 MΩ		
	Dipole 3: R3=0.197 MΩ		

A yearly calibration interval is recommended.

## 2 **PRODUCT DESCRIPTION**

## 2.1 <u>GENERAL INFORMATION</u>

MVG's COMOSAR E field Probes are built in accordance to the IEEE 1528 and CEI/IEC 62209 standards.



Figure 1 – MVG COMOSAR Dosimetric E field Dipole

Probe Length	330 mm
Length of Individual Dipoles	2 mm
Maximum external diameter	8 mm
Probe Tip External Diameter	2.5 mm
Distance between dipoles / probe extremity	1 mm

## **3 MEASUREMENT METHOD**

The IEEE 1528 and CEI/IEC 62209 standards provide recommended practices for the probe calibrations, including the performance characteristics of interest and methods by which to assess their affect. All calibrations / measurements performed meet the fore mentioned standards.

## 3.1 <u>LINEARITY</u>

The evaluation of the linearity was done in free space using the waveguide, performing a power sweep to cover the SAR range 0.01W/kg to 100W/kg.

Page: 4/10





## 3.2 <u>SENSITIVITY</u>

The sensitivity factors of the three dipoles were determined using a two step calibration method (air and tissue simulating liquid) using waveguides as outlined in the standards.

## 3.3 LOWER DETECTION LIMIT

The lower detection limit was assessed using the same measurement set up as used for the linearity measurement. The required lower detection limit is 10 mW/kg.

## 3.4 <u>ISOTROPY</u>

The axial isotropy was evaluated by exposing the probe to a reference wave from a standard dipole with the dipole mounted under the flat phantom in the test configuration suggested for system validations and checks. The probe was rotated along its main axis from 0 - 360 degrees in 15 degree steps. The hemispherical isotropy is determined by inserting the probe in a thin plastic box filled with tissue-equivalent liquid, with the plastic box illuminated with the fields from a half wave dipole. The dipole is rotated about its axis (0°-180°) in 15° increments. At each step the probe is rotated about its axis (0°-360°).

## 3.5 BOUNDARY EFFECT

The boundary effect is defined as the deviation between the SAR measured data and the expected exponential decay in the liquid when the probe is oriented normal to the interface. To evaluate this effect, the liquid filled flat phantom is exposed to fields from either a reference dipole or waveguide. With the probe normal to the phantom surface, the peak spatial average SAR is measured and compared to the analytical value at the surface.

## 4 MEASUREMENT UNCERTAINTY

The guidelines outlined in the IEEE 1528 and CEI/IEC 62209 standards were followed to generate the measurement uncertainty associated with an E-field probe calibration using the waveguide technique. All uncertainties listed below represent an expanded uncertainty expressed at approximately the 95% confidence level using a coverage factor of k=2, traceable to the Internationally Accepted Guides to Measurement Uncertainty.

Uncertainty analysis of the probe calibration in waveguide					
ERROR SOURCES	Uncertainty value (%)	Probability Distribution	Divisor	ci	Standard Uncertainty (%)
Incident or forward power	3.00%	Rectangular	$\sqrt{3}$	1	1.732%
Reflected power	3.00%	Rectangular	$\sqrt{3}$	1	1.732%
Liquid conductivity	5.00%	Rectangular	$\sqrt{3}$	1	2.887%
Liquid permittivity	4.00%	Rectangular	$\sqrt{3}$	1	2.309%
Field homogeneity	3.00%	Rectangular	$\sqrt{3}$	1	1.732%
Field probe positioning	5.00%	Rectangular	$\sqrt{3}$	1	2.887%

#### Page: 5/10



Field probe linearity	3.00%	Rectangular	$\sqrt{3}$	1	1.732%
Combined standard uncertainty					5.831%
<b>Expanded uncertainty</b> 95 % confidence level k = 2					12.0%

## 5 CALIBRATION MEASUREMENT RESULTS

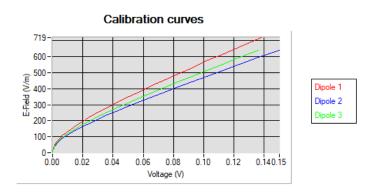
Calibration Parameters		
Liquid Temperature	21 °C	
Lab Temperature	21 °C	
Lab Humidity	45 %	

## 5.1 <u>SENSITIVITY IN AIR</u>

	Normy dipole	
$1 (\mu V/(V/m)^2)$	$2 (\mu V/(V/m)^2)$	$3 (\mu V/(V/m)^2)$
0.60	0.86	0.75

DCP dipole 1	DCP dipole 2	DCP dipole 3
(mV)	(mV)	(mV)
110	110	108

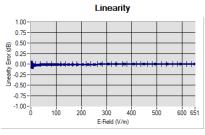
Calibration curves ei=f(V) (i=1,2,3) allow to obtain H-field value using the formula:  $E = \sqrt{E_1^2 + E_2^2 + E_3^2}$ 



Page: 6/10



## 5.2 <u>LINEARITY</u>



Linearity:+/-1.87% (+/-0.08dB)

## 5.3 <u>SENSITIVITY IN LIQUID</u>

$\begin{tabular}{ c c c c c c c c c c c c c c c c c c c$	Liquid	Frequency	Permittivity	Epsilon (S/m)	ConvF
100MHz $1.45$ HL45045045.430.861.42BL45045058.800.901.45HL75075040.760.931.43BL75075056.700.981.49HL85083540.860.921.48BL85083556.350.991.53HL90090042.840.951.51BL90090053.251.051.56HL1450145042.301.231.55BL1450145051.801.351.57HL1640164040.041.301.58BL1640164053.461.381.63HL1800180039.561.401.60BL1800180052.841.591.88HL2000200052.031.521.93HL2000200052.031.521.93HL2000200052.031.521.93HL2000200054.671.852.20HL2300230054.671.852.20HL2600260039.981.891.85BL2600260037.962.871.73BL3500350037.962.871.73BL300350053.403.281.79HL3700370053.353.611.81HL5200520049.025.461.92HL300540049.025.461.92HL50	Liquid		<u>i cimitivity</u>	<u>Epsilon (5/11)</u>	
$\begin{array}{ c c c c c c c c c c c c c c c c c c c$					
$\begin{array}{ c c c c c c c c c c c c c c c c c c c$	HL450		45.43	0.86	1.42
$\begin{array}{ c c c c c c c c c c c c c c c c c c c$					
$\begin{array}{ c c c c c c c c c c c c c c c c c c c$					
HL850 $835$ $40.86$ $0.92$ $1.48$ BL850 $835$ $56.35$ $0.99$ $1.53$ HL900 $900$ $42.84$ $0.95$ $1.51$ BL900 $900$ $53.25$ $1.05$ $1.56$ HL1450 $1450$ $42.30$ $1.23$ $1.55$ BL1450 $1450$ $51.80$ $1.35$ $1.57$ HL1640 $1640$ $40.04$ $1.30$ $1.58$ BL1640 $1640$ $40.04$ $1.30$ $1.58$ BL1640 $1640$ $53.46$ $1.38$ $1.63$ HL1800 $1800$ $39.56$ $1.40$ $1.60$ BL1800 $1800$ $52.84$ $1.45$ $1.66$ HL1900 $1900$ $39.67$ $1.38$ $1.84$ BL2000 $2000$ $52.03$ $1.52$ $1.93$ HL2300 $2000$ $52.03$ $1.52$ $1.93$ HL2300 $2300$ $40.10$ $1.69$ $2.13$ BL2300 $2300$ $54.67$ $1.85$ $2.20$ HL2450 $2450$ $54.91$ $1.97$ $2.02$ HL2600 $2600$ $39.98$ $1.89$ $1.85$ BL2600 $2600$ $37.96$ $2.87$ $1.73$ BL3500 $3500$ $57.77$ $3.10$ $1.74$ BL3700 $3700$ $53.35$ $3.61$ $1.81$ HL500 $5400$ $49.02$ $5.46$ $1.92$ HL3600 $5000$ $47.60$ $5.77$ $2.21$ HL5600 $5600$ $47.60$ $5.77$ $2.21$ <td></td> <td></td> <td></td> <td></td> <td></td>					
BL850 $835$ $56.35$ $0.99$ $1.53$ HL900900 $42.84$ $0.95$ $1.51$ BL900900 $53.25$ $1.05$ $1.56$ HL1450 $1450$ $42.30$ $1.23$ $1.55$ BL1450 $1450$ $51.80$ $1.35$ $1.57$ HL1640 $1640$ $40.04$ $1.30$ $1.58$ BL1640 $1640$ $53.46$ $1.38$ $1.63$ HL1800 $1800$ $39.56$ $1.40$ $1.60$ BL1800 $1800$ $52.84$ $1.45$ $1.66$ HL1900 $1900$ $52.84$ $1.59$ $1.88$ BL2000 $2000$ $38.71$ $1.42$ $1.87$ BL2000 $2000$ $52.03$ $1.52$ $1.93$ HL2300 $2300$ $40.10$ $1.69$ $2.13$ BL2300 $2300$ $54.67$ $1.85$ $2.20$ HL2450 $2450$ $38.72$ $1.80$ $1.97$ BL2450 $2450$ $54.91$ $1.97$ $2.02$ HL2600 $2600$ $39.98$ $1.89$ $1.85$ BL2600 $2600$ $53.40$ $3.28$ $1.79$ HL3700 $3700$ $37.77$ $3.10$ $1.74$ BL3700 $3700$ $53.35$ $3.61$ $1.81$ HL5200 $5200$ $49.02$ $5.46$ $1.92$ HL3600 $5000$ $47.60$ $5.77$ $2.21$ HL5600 $5600$ $35.34$ $4.95$ $2.14$ HL5800 $5800$ $34.81$ $5.08$ $2.09$ <td></td> <td>835</td> <td></td> <td>0.92</td> <td></td>		835		0.92	
$\begin{array}{ c c c c c c c c c c c c c c c c c c c$	BL850	835		0.99	1.53
HL1450145042.301.231.55BL1450145051.801.351.57HL1640164040.041.301.58BL1640164053.461.381.63HL1800180039.561.401.60BL1800180052.841.451.66HL1900190039.671.381.84BL1900190052.841.591.88HL2000200052.031.521.93HL2300200052.031.521.93HL2300230040.101.692.13BL2300230054.671.852.20HL2450245038.721.801.97BL2600260039.981.891.85BL2600260054.422.181.92HL3500350053.403.281.79HL3700370037.773.101.74BL3700370053.353.611.81HL5200520049.025.461.92HL3700520049.025.461.92HL5400540049.555.532.12HL5400540049.555.532.12HL5400540049.555.532.12HL5400540049.555.532.14BL5600560035.344.952.14BL5600560034.815.082.09	HL900	900		0.95	1.51
BL1450         1450         51.80         1.35         1.57           HL1640         1640         40.04         1.30         1.58           BL1640         1640         53.46         1.38         1.63           HL1800         1800         39.56         1.40         1.60           BL1800         1800         52.84         1.45         1.66           HL1900         1900         39.67         1.38         1.84           BL1900         1900         52.84         1.59         1.88           HL2000         2000         38.71         1.42         1.87           BL2000         2000         52.03         1.52         1.93           HL2300         2300         40.10         1.69         2.13           BL2300         2300         54.67         1.85         2.20           HL2450         2450         38.72         1.80         1.97           BL2600         2600         39.98         1.89         1.85           BL2600         2600         54.91         1.97         2.02           HL2600         2600         53.40         3.28         1.79           HL3500         3500         <	BL900	900	53.25	1.05	1.56
HL1640164040.041.301.58BL16401640 $53.46$ 1.381.63HL18001800 $39.56$ 1.401.60BL18001800 $52.84$ 1.451.66HL19001900 $39.67$ 1.381.84BL19001900 $52.84$ 1.591.88HL20002000 $38.71$ 1.421.87BL20002000 $52.03$ 1.521.93HL23002300 $40.10$ 1.692.13BL23002300 $54.67$ 1.852.20HL24502450 $38.72$ 1.801.97BL24502450 $54.91$ 1.972.02HL26002600 $39.98$ 1.891.85BL26002600 $53.40$ $3.28$ 1.79HL3500 $3500$ $57.77$ $3.10$ 1.74BL3700 $3700$ $53.35$ $3.61$ 1.81HL5200 $5200$ $49.02$ $5.46$ 1.92HL5400 $5400$ $49.55$ $5.53$ $2.12$ HL5400 $5400$ $49.55$ $5.53$ $2.12$ HL5600 $5600$ $47.60$ $5.77$ $2.21$ HL5800 $5800$ $34.81$ $5.08$ $2.09$	HL1450	1450	42.30	1.23	1.55
HL1640164040.041.301.58BL16401640 $53.46$ 1.381.63HL18001800 $39.56$ 1.401.60BL18001800 $52.84$ 1.451.66HL19001900 $39.67$ 1.381.84BL19001900 $52.84$ 1.591.88HL20002000 $38.71$ 1.421.87BL20002000 $52.03$ 1.521.93HL23002300 $40.10$ 1.692.13BL23002300 $54.67$ 1.852.20HL24502450 $38.72$ 1.801.97BL24502450 $54.91$ 1.972.02HL26002600 $39.98$ 1.891.85BL26002600 $53.40$ $3.28$ 1.79HL3500 $3500$ $57.77$ $3.10$ 1.74BL3700 $3700$ $53.35$ $3.61$ 1.81HL5200 $5200$ $49.02$ $5.46$ 1.92HL5400 $5400$ $49.55$ $5.53$ $2.12$ HL5400 $5400$ $49.55$ $5.53$ $2.12$ HL5600 $5600$ $47.60$ $5.77$ $2.21$ HL5800 $5800$ $34.81$ $5.08$ $2.09$	BL1450	1450	51.80	1.35	1.57
HL18001800 $39.56$ $1.40$ $1.60$ BL18001800 $52.84$ $1.45$ $1.66$ HL19001900 $39.67$ $1.38$ $1.84$ BL19001900 $52.84$ $1.59$ $1.88$ HL20002000 $38.71$ $1.42$ $1.87$ BL20002000 $52.03$ $1.52$ $1.93$ HL23002300 $40.10$ $1.69$ $2.13$ BL23002300 $54.67$ $1.85$ $2.20$ HL24502450 $38.72$ $1.80$ $1.97$ BL24502450 $54.91$ $1.97$ $2.02$ HL26002600 $39.98$ $1.89$ $1.85$ BL26002600 $54.42$ $2.18$ $1.92$ HL3500 $3500$ $37.96$ $2.87$ $1.73$ BL3500 $3500$ $53.40$ $3.28$ $1.79$ HL3700 $3700$ $37.77$ $3.10$ $1.74$ BL3700 $5200$ $49.02$ $5.46$ $1.92$ HL5400 $5400$ $49.02$ $5.46$ $1.92$ HL5400 $5400$ $36.08$ $4.69$ $2.07$ BL5400 $5400$ $49.55$ $5.53$ $2.12$ HL5600 $5600$ $47.60$ $5.77$ $2.21$ HL5800 $5800$ $34.81$ $5.08$ $2.09$	HL1640	1640	40.04		1.58
HL18001800 $39.56$ $1.40$ $1.60$ BL18001800 $52.84$ $1.45$ $1.66$ HL19001900 $39.67$ $1.38$ $1.84$ BL19001900 $52.84$ $1.59$ $1.88$ HL20002000 $38.71$ $1.42$ $1.87$ BL20002000 $52.03$ $1.52$ $1.93$ HL23002300 $40.10$ $1.69$ $2.13$ BL23002300 $54.67$ $1.85$ $2.20$ HL24502450 $38.72$ $1.80$ $1.97$ BL24502450 $54.91$ $1.97$ $2.02$ HL26002600 $39.98$ $1.89$ $1.85$ BL26002600 $54.42$ $2.18$ $1.92$ HL3500 $3500$ $37.96$ $2.87$ $1.73$ BL3500 $3500$ $53.40$ $3.28$ $1.79$ HL3700 $3700$ $37.77$ $3.10$ $1.74$ BL3700 $5200$ $49.02$ $5.46$ $1.92$ HL5400 $5400$ $49.02$ $5.46$ $1.92$ HL5400 $5400$ $36.08$ $4.69$ $2.07$ BL5400 $5400$ $49.55$ $5.53$ $2.12$ HL5600 $5600$ $47.60$ $5.77$ $2.21$ HL5800 $5800$ $34.81$ $5.08$ $2.09$	BL1640	1640	53.46	1.38	1.63
BL1800         1800         52.84         1.45         1.66           HL1900         1900         39.67         1.38         1.84           BL1900         1900         52.84         1.59         1.88           HL2000         2000         38.71         1.42         1.87           BL2000         2000         52.03         1.52         1.93           HL2300         2300         40.10         1.69         2.13           BL2300         2300         54.67         1.85         2.20           HL2450         2450         38.72         1.80         1.97           BL2600         2600         39.98         1.89         1.85           BL2600         2600         39.98         1.89         1.85           BL2600         2600         54.42         2.18         1.92           HL3500         3500         37.96         2.87         1.73           BL3500         3500         53.40         3.28         1.79           HL3700         3700         37.77         3.10         1.74           BL3700         3700         53.35         3.61         1.81           HL5200         5200         <	HL1800	1800			
HL1900190039.671.381.84BL1900190052.841.591.88HL2000200038.711.421.87BL2000200052.031.521.93HL2300230040.101.692.13BL2300230054.671.852.20HL2450245038.721.801.97BL2450245054.911.972.02HL2600260039.981.891.85BL2600260054.422.181.92HL3500350037.962.871.73BL3500350053.403.281.79HL3700370053.353.611.81HL5200520049.025.461.92HL5400540049.555.532.12HL5400540049.555.532.12HL5600560035.344.952.14BL5600560034.815.082.09	BL1800	1800		1.45	
HL2000200038.711.421.87BL2000200052.031.521.93HL2300230040.101.692.13BL2300230054.671.852.20HL2450245038.721.801.97BL2450245054.911.972.02HL2600260039.981.891.85BL2600260054.422.181.92HL3500350037.962.871.73BL3500350053.403.281.79HL3700370053.353.611.81HL5200520036.684.451.86BL5200520049.025.461.92HL5400540036.084.692.07BL5400540035.344.952.14BL5600560035.344.952.14BL5600560047.605.772.21HL5800580034.815.082.09	HL1900	1900			
BL2000200052.031.521.93HL2300230040.101.692.13BL2300230054.671.852.20HL2450245038.721.801.97BL2450245054.911.972.02HL2600260039.981.891.85BL2600260054.422.181.92HL3500350037.962.871.73BL3500350053.403.281.79HL3700370037.773.101.74BL3700370053.353.611.81HL5200520049.025.461.92HL5400540036.084.692.07BL5400540035.344.952.12HL5600560035.344.952.14BL5600560047.605.772.21HL5800580034.815.082.09	BL1900	1900	52.84	1.59	1.88
HL2300230040.101.692.13BL2300230054.671.852.20HL2450245038.721.801.97BL2450245054.911.972.02HL2600260039.981.891.85BL2600260054.422.181.92HL3500350037.962.871.73BL3500350053.403.281.79HL3700370037.773.101.74BL3700370053.353.611.81HL5200520049.025.461.92HL5400540036.084.692.07BL5400540035.344.952.14BL5600560047.605.772.21HL5800580034.815.082.09	HL2000	2000	38.71	1.42	1.87
BL2300230054.671.852.20HL2450245038.721.801.97BL2450245054.911.972.02HL2600260039.981.891.85BL2600260054.422.181.92HL3500350037.962.871.73BL3500350053.403.281.79HL3700370037.773.101.74BL3700370053.353.611.81HL5200520049.025.461.92HL5400540036.084.692.07BL5400560035.344.952.14BL5600560047.605.772.21HL5800580034.815.082.09	BL2000	2000	52.03	1.52	1.93
HL2450245038.721.801.97BL2450245054.911.972.02HL2600260039.981.891.85BL2600260054.422.181.92HL3500350037.962.871.73BL3500350053.403.281.79HL3700370037.773.101.74BL3700370053.353.611.81HL5200520036.684.451.86BL5200520049.025.461.92HL5400540036.084.692.07BL5400560035.344.952.14BL5600560047.605.772.21HL5800580034.815.082.09	HL2300	2300	40.10	1.69	2.13
BL2450245054.911.972.02HL2600260039.981.891.85BL2600260054.422.181.92HL3500350037.962.871.73BL3500350053.403.281.79HL3700370037.773.101.74BL3700370053.353.611.81HL5200520036.684.451.86BL5200520049.025.461.92HL5400540036.084.692.07BL5400540049.555.532.12HL5600560035.344.952.14BL5600560047.605.772.21HL5800580034.815.082.09	BL2300	2300	54.67	1.85	2.20
HL2600260039.981.891.85BL2600260054.422.181.92HL3500350037.962.871.73BL3500350053.403.281.79HL3700370037.773.101.74BL3700370053.353.611.81HL5200520036.684.451.86BL5200520049.025.461.92HL5400540036.084.692.07BL5400540049.555.532.12HL5600560035.344.952.14BL5600560047.605.772.21HL5800580034.815.082.09	HL2450	2450	38.72	1.80	1.97
BL2600260054.422.181.92HL3500350037.962.871.73BL3500350053.403.281.79HL3700370037.773.101.74BL3700370053.353.611.81HL5200520036.684.451.86BL5200520049.025.461.92HL5400540036.084.692.07BL5400540035.344.952.14BL5600560047.605.772.21HL5800580034.815.082.09	BL2450	2450	54.91	1.97	2.02
HL3500350037.962.871.73BL3500350053.403.281.79HL3700370037.773.101.74BL3700370053.353.611.81HL5200520036.684.451.86BL5200520049.025.461.92HL5400540036.084.692.07BL5400540035.344.952.14BL5600560047.605.772.21HL5800580034.815.082.09	HL2600	2600	39.98	1.89	1.85
BL3500350053.403.281.79HL3700370037.773.101.74BL3700370053.353.611.81HL5200520036.684.451.86BL5200520049.025.461.92HL5400540036.084.692.07BL5400540049.555.532.12HL5600560035.344.952.14BL5600560047.605.772.21HL5800580034.815.082.09	BL2600	2600	54.42	2.18	1.92
HL3700370037.773.101.74BL3700370053.353.611.81HL5200520036.684.451.86BL5200520049.025.461.92HL5400540036.084.692.07BL5400540049.555.532.12HL5600560035.344.952.14BL5600560047.605.772.21HL5800580034.815.082.09	HL3500	3500	37.96	2.87	1.73
BL3700         3700         53.35         3.61         1.81           HL5200         5200         36.68         4.45         1.86           BL5200         5200         49.02         5.46         1.92           HL5400         5400         36.08         4.69         2.07           BL5400         5400         49.55         5.53         2.12           HL5600         5600         35.34         4.95         2.14           BL5600         5600         47.60         5.77         2.21           HL5800         5800         34.81         5.08         2.09	BL3500	3500	53.40	3.28	1.79
HL5200520036.684.451.86BL5200520049.025.461.92HL5400540036.084.692.07BL5400540049.555.532.12HL5600560035.344.952.14BL5600560047.605.772.21HL5800580034.815.082.09	HL3700	3700	37.77	3.10	1.74
BL5200520049.025.461.92HL5400540036.084.692.07BL5400540049.555.532.12HL5600560035.344.952.14BL5600560047.605.772.21HL5800580034.815.082.09	BL3700	3700	53.35	3.61	1.81
HL5400540036.084.692.07BL5400540049.555.532.12HL5600560035.344.952.14BL5600560047.605.772.21HL5800580034.815.082.09	HL5200	5200	36.68	4.45	1.86
BL5400         5400         49.55         5.53         2.12           HL5600         5600         35.34         4.95         2.14           BL5600         5600         47.60         5.77         2.21           HL5800         5800         34.81         5.08         2.09	BL5200	5200	49.02	5.46	1.92
HL5600560035.344.952.14BL5600560047.605.772.21HL5800580034.815.082.09	HL5400	5400	36.08	4.69	2.07
BL5600         5600         47.60         5.77         2.21           HL5800         5800         34.81         5.08         2.09	BL5400	5400	49.55	5.53	2.12
HL5800 5800 34.81 5.08 2.09	HL5600	5600	35.34	4.95	2.14
	BL5600	5600	47.60	5.77	2.21
BL5800 5800 47.81 6.12 2.16	HL5800	5800	34.81		2.09
	BL5800	5800	47.81	6.12	2.16

LOWER DETECTION LIMIT: 9mW/kg

#### Page: 7/10

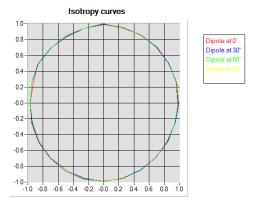


#### 5.4 <u>ISOTROPY</u>

## HL900 MHz

- Axial isotropy:
- Hemispherical isotropy:

0.05 dB 0.08 dB

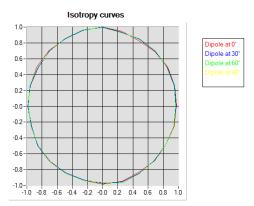


## HL1800 MHz

- Axial isotropy:

- Hemispherical isotropy:

0.06 dB 0.08 dB



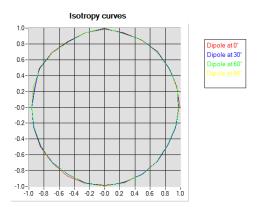
Page: 8/10



## HL5600 MHz

- Axial isotropy:
- Hemispherical isotropy:

0.06 dB 0.10 dB





#### LIST OF EQUIPMENT 6

Equipment Summary Sheet								
Equipment Description			Next Calibration Date					
Flat Phantom	MVG	SN-20/09-SAM71	Validated. No cal required.	Validated. No cal required.				
COMOSAR Test Bench	Version 3	NA	Validated. No cal required.	Validated. No cal required.				
Network Analyzer	Rhode & Schwarz ZVM	100132	05/2019	05/2022				
Network Analyzer - Calibration kit	Rohde & Schwarz ZV-Z235	100223	05/2019	05/2022				
Multimeter	Keithley 2000	1160271	02/2020	02/2023				
Signal Generator	Rhode & Schwarz SMB	106589	04/2019	04/2022				
Amplifier	Aethercomm	SN 046	Characterized prior to test. No cal required.	Characterized prior to test. No cal required.				
Power Meter	NI-US 5680	170100013	05/2019	05/2022				
Directional Coupler	Narda 4216-20	01386	Characterized prior to test. No cal required.	Characterized prior to test. No cal required.				
Waveguide	Mega Industries	069Y7-158-13-712	Validated. No cal required.	Validated. No cal required.				
Waveguide Transition	Mega Industries	069Y7-158-13-712	Validated. No cal required.	Validated. No cal required.				
Waveguide Termination	Mega Industries	069Y7-158-13-712	Validated. No cal required.	Validated. No cal required.				
Temperature / Humidity Sensor	Control Company	150798832	11/2017	11/2020				

Page: 10/10



# **SAR Reference Dipole Calibration Report**

Ref: ACR.262.8.20.MVGB.A

# SHENZHEN STS TEST SERVICES CO., LTD. 1/F., BUILDING B, ZHUOKE SCIENCE PARK,N₀.190, CHONGQING ROAD FUYONG STREET, BAO' AN DISTRICT, SHENZHEN,GUANGDONG,CHINA MVG COMOSAR REFERENCE DIPOLE

FREQUENCY: 1900 MHZ SERIAL NO.: SN 30/14 DIP1G900-333

Calibrated at MVG

Z.I. de la pointe du diable Technopôle Brest Iroise - 295 avenue Alexis de Rochon 29280 PLOUZANE - FRANCE

## Calibretion date: 07/14/2020



Accreditations #2-6789 and #2-6814 Scope available on www.cofrac.fr

Summary:

This document presents the method and results from an accredited SAR reference dipole calibration performed in MVG. using the CALIPROBE test bench. for use with a MVG COMOSAR system only. The test results covered by accreditation are traceable to the International System of Units(SI).



	Name	Function	Date	Signature
Prepared by :	Jérôme LUC	Technical Manager	7/28/2020	JE
Checked by :	Jérôme LUC	Technical Manager	7/28/2020	K
Approved by :	Yann Toutain	Laboratory Director	7/28/2020	tt'n

	Customer Name
Distribution :	Shenzhen STS Test Services Co., Ltd.

Issue	Name	Date	Modifications
А	Jérôme LUC	7/28/2020	Initial release
		<u> </u>	

Page: 2/11



## **TABLE OF CONTENTS**

1	Intro	duction4	
2	Devi	ce Under Test	
3	Prod	uct Description	
	3.1	General Information	4
4	Mea	surement Method	
	4.1	Return Loss Requirements	5
	4.2	Mechanical Requirements	5
5	Mea	surement Uncertainty	
	5.1	Return Loss	5
	5.2	Dimension Measurement	5
	5.3	Validation Measurement	5
6	Calil	oration Measurement Results6	
	6.1	Return Loss and Impedance In Head Liquid	6
	6.2	Return Loss and Impedance In Body Liquid	6
	6.3	Mechanical Dimensions	6
7	Valie	lation measurement7	
	7.1	Head Liquid Measurement	7
	7.2	SAR Measurement Result With Head Liquid	
	7.3	Body Liquid Measurement	9
	7.4	SAR Measurement Result With Body Liquid	10
8	List	of Equipment11	

Page: 3/11



## 1 INTRODUCTION

This document contains a summary of the requirements set forth by the IEEE 1528, OET 65 Bulletin C and CEI/IEC 62209 standards for reference dipoles used for SAR measurement system validations and the measurements that were performed to verify that the product complies with the fore mentioned standards.

## 2 **DEVICE UNDER TEST**

Device Under Test					
Device Type	COMOSAR 1900 MHz REFERENCE DIPOLE				
Manufacturer MVG					
Model	SID1900				
Serial Number SN 30/14 DIP1G900-333					
Product Condition (new / used)	New				

A yearly calibration interval is recommended.

## **3 PRODUCT DESCRIPTION**

## 3.1 <u>GENERAL INFORMATION</u>

MVG's COMOSAR Validation Dipoles are built in accordance to the IEEE 1528, OET 65 Bulletin C and CEI/IEC 62209 standards. The product is designed for use with the COMOSAR test bench only.



Figure 1 – MVG COMOSAR Validation Dipole

Page: 4/11



## 4 MEASUREMENT METHOD

The IEEE 1528, OET 65 Bulletin C and CEI/IEC 62209 standards provide requirements for reference dipoles used for system validation measurements. The following measurements were performed to verify that the product complies with the fore mentioned standards.

## 4.1 <u>RETURN LOSS REQUIREMENTS</u>

The dipole used for SAR system validation measurements and checks must have a return loss of -20 dB or better. The return loss measurement shall be performed against a liquid filled flat phantom, with the phantom constucted as outlined in the fore mentioned standards.

## 4.2 <u>MECHANICAL REQUIREMENTS</u>

The IEEE Std. 1528 and CEI/IEC 62209 standards specify the mechanical components and dimensions of the validation dipoles, with the dimensions frequency and phantom shell thickness dependent. The COMOSAR test bench employs a 2 mm phantom shell thickness therefore the dipoles sold for use with the COMOSAR test bench comply with the requirements set forth for a 2 mm phantom shell thickness.

## 5 MEASUREMENT UNCERTAINTY

All uncertainties listed below represent an expanded uncertainty expressed at approximately the 95% confidence level using a coverage factor of k=2, traceable to the Internationally Accepted Guides to Measurement Uncertainty.

## 5.1 <u>RETURN LOSS</u>

The following uncertainties apply to the return loss measurement:

Frequency band	Expanded Uncertainty on Return Loss
400-6000MHz	0.1 dB

## 5.2 DIMENSION MEASUREMENT

The following uncertainties apply to the dimension measurements:

Length (mm)	Expanded Uncertainty on Length
3 - 300	0.05 mm

## 5.3 VALIDATION MEASUREMENT

The guidelines outlined in the IEEE 1528, OET 65 Bulletin C, CENELEC EN50361 and CEI/IEC 62209 standards were followed to generate the measurement uncertainty for validation measurements.

Scan Volume	Expanded Uncertainty
1 g	20.3 %
10 g	20.1 %



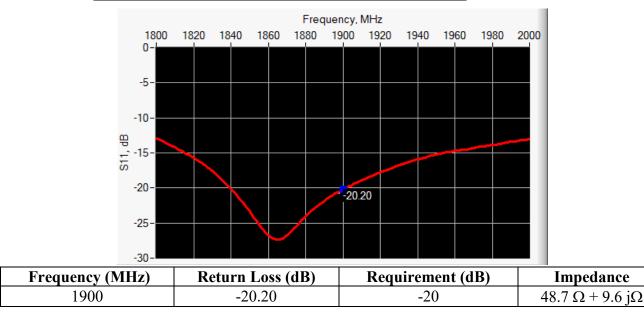


## **6** CALIBRATION MEASUREMENT RESULTS

#### 6.1 RETURN LOSS AND IMPEDANCE IN HEAD LIQUID



## 6.2 <u>RETURN LOSS AND IMPEDANCE IN BODY LIQUID</u>



## 6.3 MECHANICAL DIMENSIONS

Frequency MHz	Lmm		<b>h</b> m	<b>h</b> mm		<b>d</b> mm	
	required	measured	required	measured	required	measured	
300	420.0 ±1 %.		250.0 ±1 %.		6.35 ±1 %.		
450	290.0 ±1 %.		166.7 ±1 %.		6.35 ±1 %.		
750	176.0 ±1 %.		100.0 ±1 %.		6.35 ±1 %.		
835	161.0 ±1 %.		89.8 ±1 %.		3.6 ±1 %.		

Page: 6/11



					1	
900	149.0 ±1 %.		83.3 ±1 %.		3.6 ±1 %.	
1450	89.1 ±1 %.		51.7 ±1 %.		3.6 ±1 %.	
1500	80.5 ±1 %.		50.0 ±1 %.		3.6 ±1 %.	
1640	79.0 ±1 %.		45.7 ±1 %.		3.6 ±1 %.	
1750	75.2 ±1 %.		42.9 ±1 %.		3.6 ±1 %.	
1800	72.0 ±1 %.		41.7 ±1 %.		3.6 ±1 %.	
1900	68.0 ±1 %.	PASS	39.5 ±1 %.	PASS	3.6 ±1 %.	PASS
1950	66.3 ±1 %.		38.5 ±1 %.		3.6 ±1 %.	
2000	64.5 ±1 %.		37.5 ±1 %.		3.6 ±1 %.	
2100	61.0 ±1 %.		35.7 ±1 %.		3.6 ±1 %.	
2300	55.5 ±1 %.		32.6 ±1 %.		3.6 ±1 %.	
2450	51.5 ±1 %.		30.4 ±1 %.		3.6 ±1 %.	
2600	48.5 ±1 %.		28.8 ±1 %.		3.6 ±1 %.	
3000	41.5 ±1 %.		25.0 ±1 %.		3.6 ±1 %.	
3500	37.0±1 %.		26.4 ±1 %.		3.6 ±1 %.	
3700	34.7±1 %.		26.4 ±1 %.		3.6 ±1 %.	

## 7 VALIDATION MEASUREMENT

The IEEE Std. 1528, OET 65 Bulletin C and CEI/IEC 62209 standards state that the system validation measurements must be performed using a reference dipole meeting the fore mentioned return loss and mechanical dimension requirements. The validation measurement must be performed against a liquid filled flat phantom, with the phantom constructed as outlined in the fore mentioned standards. Per the standards, the dipole shall be positioned below the bottom of the phantom, with the dipole length centered and parallel to the longest dimension of the flat phantom, with the top surface of the dipole at the described distance from the bottom surface of the phantom.

Frequency MHz	Relative per	Relative permittivity ( $\epsilon_r'$ )		i <b>ty (</b> σ) S/m
	required	measured	required	measured
300	45.3 ±5 %		0.87 ±5 %	
450	43.5 ±5 %		0.87 ±5 %	
750	41.9 ±5 %		0.89 ±5 %	
835	41.5 ±5 %		0.90 ±5 %	
900	41.5 ±5 %		0.97 ±5 %	
1450	40.5 ±5 %		1.20 ±5 %	
1500	40.4 ±5 %		1.23 ±5 %	
1640	40.2 ±5 %		1.31 ±5 %	
1750	40.1 ±5 %		1.37 ±5 %	
1800	40.0 ±5 %		1.40 ±5 %	
1900	40.0 ±5 %	PASS	1.40 ±5 %	PASS
1950	40.0 ±5 %		1.40 ±5 %	
2000	40.0 ±5 %		1.40 ±5 %	

## 7.1 <u>HEAD LIQUID MEASUREMENT</u>



2100	39.8 ±5 %	1.49 ±5 %	
2300	39.5 ±5 %	1.67 ±5 %	
2450	39.2 ±5 %	1.80 ±5 %	
2600	39.0 ±5 %	1.96 ±5 %	
3000	38.5 ±5 %	2.40 ±5 %	
3500	37.9 ±5 %	2.91 ±5 %	

## 7.2 SAR MEASUREMENT RESULT WITH HEAD LIQUID

The IEEE Std. 1528 and CEI/IEC 62209 standards state that the system validation measurements should produce the SAR values shown below (for phantom thickness of 2 mm), within the uncertainty for the system validation. All SAR values are normalized to 1 W forward power. In bracket, the measured SAR is given with the used input power.

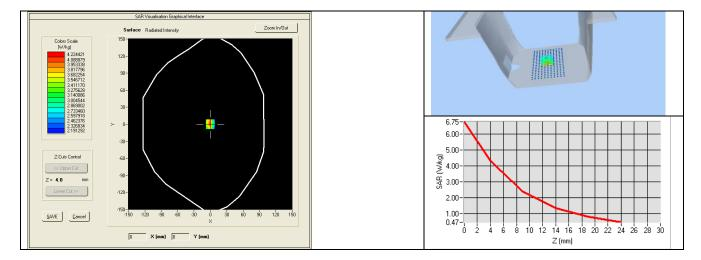
Software	OPENSAR V4
Phantom	SN 20/09 SAM71
Probe	SN 18/11 EPG122
Liquid	Head Liquid Values: eps' : 41.1 sigma : 1.42
Distance between dipole center and liquid	10.0 mm
Area scan resolution	dx=8mm/dy=8mm
Zoon Scan Resolution	dx=8mm/dy=8m/dz=5mm
Frequency	1900 MHz
Input power	20 dBm
Liquid Temperature	21 °C
Lab Temperature	21 °C
Lab Humidity	45 %

<b>Frequency</b> MHz	1 g SAR (W/kg/W)		10 g SAR	(W/kg/W)
	required	measured	required	measured
300	2.85		1.94	
450	4.58		3.06	
750	8.49		5.55	
835	9.56		6.22	
900	10.9		6.99	
1450	29		16	
1500	30.5		16.8	
1640	34.2		18.4	
1750	36.4		19.3	
1800	38.4		20.1	
1900	39.7	39.84 (3.98)	20.5	20.20 (2.02)
1950	40.5		20.9	
2000	41.1		21.1	
2100	43.6		21.9	
2300	48.7		23.3	

#### Page: 8/11



2450	52.4	24	
2600	55.3	24.6	
3000	63.8	25.7	
3500	67.1	25	



## 7.3 BODY LIQUID MEASUREMENT

Frequency MHz	Relative permittivity ( $\epsilon_r$ ')		Conductivity (σ) S/m	
	required	measured	required	measured
150	61.9 ±5 %		0.80 ±5 %	
300	58.2 ±5 %		0.92 ±5 %	
450	56.7 ±5 %		0.94 ±5 %	
750	55.5 ±5 %		0.96 ±5 %	
835	55.2 ±5 %		0.97 ±5 %	
900	55.0 ±5 %		1.05 ±5 %	
915	55.0 ±5 %		1.06 ±5 %	
1450	54.0 ±5 %		1.30 ±5 %	
1610	53.8 ±5 %		1.40 ±5 %	
1800	53.3 ±5 %		1.52 ±5 %	
1900	53.3 ±5 %	PASS	1.52 ±5 %	PASS
2000	53.3 ±5 %		1.52 ±5 %	
2100	53.2 ±5 %		1.62 ±5 %	
2450	52.7 ±5 %		1.95 ±5 %	
2600	52.5 ±5 %		2.16 ±5 %	
3000	52.0 ±5 %		2.73 ±5 %	
3500	51.3 ±5 %		3.31 ±5 %	
5200	49.0 ±10 %		5.30 ±10 %	
5300	48.9 ±10 %		5.42 ±10 %	
5400	48.7 ±10 %		5.53 ±10 %	

#### Page: 9/11

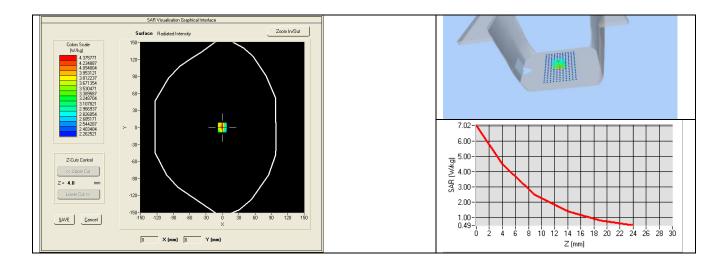


5500	48.6 ±10 %	5.65 ±10 %	
5600	48.5 ±10 %	5.77 ±10 %	
5800	48.2 ±10 %	6.00 ±10 %	

## 7.4 SAR MEASUREMENT RESULT WITH BODY LIQUID

Software	OPENSAR V4
Phantom	SN 20/09 SAM71
Probe	SN 18/11 EPG122
Liquid	Body Liquid Values: eps' : 54.2 sigma : 1.54
Distance between dipole center and liquid	10.0 mm
Area scan resolution	dx=8mm/dy=8mm
Zoon Scan Resolution	dx=8mm/dy=8m/dz=5mm
Frequency	1900 MHz
Input power	20 dBm
Liquid Temperature	21 °C
Lab Temperature	21 °C
Lab Humidity	45 %

Frequency MHz	1 g SAR (W/kg/W)	10 g SAR (W/kg/W)	
	measured	measured	
1900	43.33 (4.33)	21.59 (2.16)	



#### Page: 10/11



## 8 LIST OF EQUIPMENT

Equipment Summary Sheet					
Equipment Description	Manufacturer / Model	Identification No.	Current Calibration Date	Next Calibration Date	
SAM Phantom	MVG	SN-20/09-SAM71	Validated. No cal required.	Validated. No cal required.	
COMOSAR Test Bench	Version 3	NA	Validated. No cal required.	Validated. No cal required.	
Network Analyzer	Rhode & Schwarz ZVA	SN100132	02/2019	02/2022	
Calipers	Carrera	CALIPER-01	01/2020	01/2023	
Reference Probe	MVG	EPG122 SN 18/11	10/2019	10/2020	
Multimeter	Keithley 2000	1188656	01/2020	01/2023	
Signal Generator	Agilent E4438C	MY49070581	01/2020	01/2023	
Amplifier	Aethercomm	SN 046	Characterized prior to test. No cal required.	Characterized prior to test. No cal required.	
Power Meter	HP E4418A	US38261498	01/2020	01/2023	
Power Sensor	HP ECP-E26A	US37181460	01/2020	01/2023	
Directional Coupler	Narda 4216-20	01386	Characterized prior to test. No cal required.	Characterized prior to test. No cal required.	
Temperature and Humidity Sensor	Control Company	15098832	11/2017	11/2020	

Page: 11/11