



Power Line Conducted Emission (without aluminum shield)




Power Line Conducted Emission (without aluminum shield)



Power Line Conducted Emission (with aluminum shield)



Power Line Conducted Emission (with aluminum shield)



Radiated Emissions at 10 m, Below 30 MHz



Radiated Emissions at 3 m, 30 to 1000 MHz