

## Solo Executive Charger Base Board Layout

Top



Bottom





## Solo Executive Microphone Board Layout


Top




Bottom








Solo Executive Microphone
Main PCB Control Side Can Lids Removed





**Solo Executive Microphone Main PCB RF Side Can Lids Removed**