Parque Tecnológico de Andalucía, c/ Severo Ochoa nº 2 · 29590 Campanillas · Málaga · España C.I.F. A29 507 456





FCC LISTED, REGISTRATION NUMBER: 720267 ISED LISTED REGISTRATION NUMBER 4621A-2

Test report No:

NIE: 52341RRF.004

Partial Test report REFERENCE STANDARD: USA FCC Part 22 & Part 24 CANADA IC RSS-132, RSS-133

Identificación del objeto ensayado: Identification of item tested	TELEMATICS CONTROL UNIT
Marca: Trademark	LDL-TECHNOLOGY
Modelo y/o referencia tipo: Model and /or type reference	16102
Other identification of the product:	FCC ID: T4516102 IC: 6450A-16102
Final HW version:	314-069-0090-B (NA)
Final SW version:	414069191012
Características: Features	Radiofrequency, low frequency, GNSS, GSM/UMTS, Bluetooth Low energy CAN, LIN, RS232
Solicitante: Applicant	LDL-TECHNOLOGY 3 rue GIOTTO 31520 RAMONVILLE-SAINT-AGNE TOULOUSE (FRANCE)
Método de ensayo solicitado, norma: Test method requested, standard	USA FCC Part 22 10-1-15 Edition. - FCC § 22.917 Radiated emissions USA FCC Part 24 10-1-15 Edition. - FCC § 24.238 Radiated emissions CANADA IC RSS-132 Issue 3, Jan. 2013. - 5.5 Transmitter Unwanted Emissions CANADA IC RSS-133 Issue 6, Jan. 2013. - 6.5 Transmitter Unwanted Emissions Measurement Guidance 971168 D01 v02r02 for certification of Licensed Digital Transmitters. ANSI/TIA-603-D (2010).
Resultado: Summary	IN COMPLIANCE
Approved by (name / position & signature)	A. Llamas RF Lab. Manager
Fecha de realización	2017-06-16

DEKRA Testing and Certification, S.A.U.
Parque Tecnológico de Andalucía,
c/ Severo Ochoa nº 2 ⋅ 29590 Campanillas ⋅ Málaga ⋅
España
C.I.F. A29 507 456



Formato de informe No.: FDT08_19 Report template No

Page 2 of 26 2017-06-16

DEKRA Testing and Certification, S.A.U.
Parque Tecnológico de Andalucía,
c/ Severo Ochoa nº 2 ⋅ 29590 Campanillas ⋅ Málaga ⋅
España
C.I.F. A29 507 456



Index

Competences and guarantees	4
General conditions	
Uncertainty	
Usage of samples	
Test sample description	
Identification of the client	
Testing period	5
Environmental conditions	
Remarks and comments	6
Testing verdicts	
Appendix A – Test result for FCC Part 22/IC RSS-132	
Appendix B – Test result for FCC Part 24/IC RSS-133	

Parque Tecnológico de Andalucía, c/ Severo Ochoa nº 2 · 29590 Campanillas · Málaga ·

C.I.F. A29 507 456



Competences and guarantees

DEKRA Testing and Certification is a testing laboratory accredited by the National Accreditation Body (ENAC - Entidad Nacional de Acreditación), to perform the tests indicated in the Certificate No. 51/LE 147.

DEKRA Testing and Certification is a laboratory with a measurement facility in compliance with the requirements of Section 2.948 of the FCC rules and has been added to the list of facilities whose measurements data will be accepted in conjuction with applications for Certification under Parts 15 or 18 of the Commission's Rules. Registration Number: 720267.

DEKRA Testing and Certification is a laboratory with a measurement site in compliance with the requirements of RSS 212, Issue 1 (Provisional) and has been added to the list of filed sites of the Canadian Certification and Engineering Bureau. Reference File Number: ISED 4621A-2.

In order to assure the traceability to other national and international laboratories, DEKRA Testing and Certification has a calibration and maintenance program for its measurement equipment.

DEKRA Testing and Certification guarantees the reliability of the data presented in this report, which is the result of the measurements and the tests performed to the item under test on the date and under the conditions stated on the report and, it is based on the knowledge and technical facilities available at DEKRA Testing and Certification at the time of performance of the test.

DEKRA Testing and Certification is liable to the client for the maintenance of the confidentiality of all information related to the item under test and the results of the test.

The results presented in this Test Report apply only to the particular item under test established in this document.

<u>IMPORTANT:</u> No parts of this report may be reproduced or quoted out of context, in any form or by any means, except in full, without the previous written permission of DEKRA Testing and Certification.

General conditions

- 1. This report is only referred to the item that has undergone the test.
- 2. This report does not constitute or imply on its own an approval of the product by the Certification Bodies or competent Authorities.
- 3. This document is only valid if complete; no partial reproduction can be made without previous written permission of DEKRA Testing and Certification..
- 4. This test report cannot be used partially or in full for publicity and/or promotional purposes without previous written permission of DEKRA Testing and Certification and the Accreditation Bodies.

Uncertainty

Uncertainty (factor k=2) was calculated according to the DEKRA Testing and Certification.internal document PODT000.

Usage of samples

Samples undergoing test have been selected by: the client

Sample S/01 is composed of the following elements:

ı	Control Nº	Description	Model	Serial N°	Date of reception
	52341C/005	TELEMATICS CONTROL UNIT	16102	8519E028	2017-04-06



Auxiliary elements used with the sample S/01:

Control Nº	Description	Model	Serial N°	Date of reception
52341C/012	HARNESS			2014-04-06

Sample S/01 has undergone following test(s).
 All tests indicated in appendixes A and B.

Test sample description

The test sample consists of:

Radiofrequency, low frequency, GNSS, GSM/UMTS, Bluetooth Low energy CAN, LIN, RS232

Identification of the client

LDL-TECHNOLOGY

3 rue GIOTTO 31520 RAMONVILLE-SAINT-AGNE TOULOUSE (FRANCE)

Testing period

The performed test started on 2017-05-16 and finished on 2017-05-14.

The tests have been performed at DEKRA Testing and Certification.

Environmental conditions

In the control chamber, the following limits were not exceeded during the test:

Temperature	Min. = 15 °C Max. = 35 °C
Relative humidity	Min. = 20 % Max. = 75 %
Shielding effectiveness	> 100 dB
Electric insulation	$> 10 \text{ k}\Omega$
Reference resistance to earth	< 1 Ω

C.I.F. A29 507 456



In the semianechoic chamber, the following limits were not exceeded during the test.

Temperature	Min. = 15 °C Max. = 35 °C
Relative humidity	Min. = 20 % Max. = 75 %
Air pressure	Min. = 860 mbar Max. = 1060 mbar
Shielding effectiveness	> 100 dB
Electric insulation	$> 10 \text{ k}\Omega$
Reference resistance to earth	< 1 Ω
Normal site attenuation (NSA)	$<\pm4$ dB at 10 m distance between item under test and receiver antenna, (30 MHz to 1000 MHz)
Field homogeneity	More than 75% of illuminated surface is between 0 and 6 dB (26 MHz to 1000 MHz).

Remarks and comments

- 1. The tests have been performed by the technical personnel: Carlos Alberto Contreras.
- 2. Used instrumentation:

Radiated Measurements

		Last Cal. date	Cal. due date
1.	Semianechoic Absorber Lined Chamber ETS FACT3 200STP	N.A.	N.A.
2.	BiconicalLog antenna ETS LINDGREN 3142E	2015/06	2018/06
3.	Multi Device Controller EMCO 2090	N.A.	N.A.
4.	Double-ridge Guide Horn antenna 1-18 GHz SCHWARZBECK BBHA 9120 D	2016/11	2019/11
5.	Broadband Horn antenna 18-40 GHz SCHWARZBECK BBHA 9170	2017/03	2020/03
6.	EMI Test Receiver R&S ESU 40	2016/03	2018/03
7.	Spectrum analyser Rohde & Schwarz FSW50	2015/12	2017/12
8.	RF pre-amplifier 20 MHz-7 GHz PAM-0207	2016/09	2017/09
9.	RF pre-amplifier 1-18 GHz Bonn Elektronik BLMA 0118-1M	2016/02	2018/02
10.	RF pre-amplifier 18-40 GHz BONN ELEKTRONIK BLMA 1840-1M	2015/12	2017/12
11.	Universal Radio communication Tester R&S CMW500	2014/07	2017/07

3. GSM mode has not been tested to prove USA FCC Part 22 and Part 24 and Canada IC RSS-132 and RSS-133 compliance because the modulation scheme and the power maximum levels are the same as for GPRS mode.

Taking into account the above comments, testing in GSM mode is redundant for FCC Parts 22 and Part 24 and IC RSS-132 and RSS-133 as it is the same as GPRS mode. GPRS mode has been tested as indicated on the present test report.

4. HSDPA modulation mode has not been tested to prove USA FCC Part 22 and Part 24 compliance because it is an improved mode of operation only for Downlink (UE reception), but using the normal WCDMA mode for UL (Up Link, UE transmission). Therefore HSDPA has no associated a Power class or modulation scheme different than WCDMA mode for the UL transmission.

Taking into account the above comments, testing in HSDPA modulation mode is redundant for FCC Part 22 and Part 24 as it is the same as WCDMA mode as long as UE transmission is concerned. WCDMA modulation mode has been tested as indicated on the present test report.

5. Test not requested. Only co-location radiated spurious emission test was requested.

Parque Tecnológico de Andalucía, c/ Severo Ochoa nº 2 · 29590 Campanillas · Málaga · España C.I.F. A29 507 456



Testing verdicts

Not applicable:	N/A
Pass:	P
Fail:	F
Not measured:	N/M

FCC PART 22/IC RSS-132 PARAGRAPH		VERDICT		
	NA	P	F	NM
Clause 22.913/RSS-132 Clause 5.4: RF output power				NM ⁵
Clause 2.1047/RSS-132 Clause 5.2: Modulation characteristics				NM ⁵
Clause 22.355/RSS-132 Clause 5.3: Frequency stability				NM ⁵
Clause 2.1049: Occupied Bandwidth				NM ⁵
Clause 22.917/RSS-132 Clause 5.5: Spurious emissions at antenna terminals		NM ⁵		
Clause 22.917/RSS-132 Clause 5.5: Radiated emissions		P		

^{5:} see section "Remarks and comments".

FCC PART 24/IC RSS-133 PARAGRAPH		VERDICT		
	NA	P	F	NM
Clause 24.232/RSS-133 Clause 6.4: RF output power				NM ⁵
Clause 2.1047/RSS-133 Clause 6.2: Modulation characteristics				NM ⁵
Clause 24.235/RSS-133 Clause 6.3: Frequency stability				NM ⁵
Clause 2.1049: Occupied Bandwidth				NM ⁵
Clause 24.238/RSS-133 Clause 6.5: Spurious emissions at antenna terminals		NM ⁵		
Clause 24.238/RSS-133 Clause 6.5: Radiated emissions		P		

^{5:} see section "Remarks and comments".

Parque Tecnológico de Andalucía, c/ Severo Ochoa nº 2 · 29590 Campanillas · Málaga · España C.I.F. A29 507 456



Appendix A – Test result for FCC Part 22/IC RSS-132

DEKRA Testing and Certification, S.A.U.
Parque Tecnológico de Andalucía,
c/ Severo Ochoa nº 2 · 29590 Campanillas · Málaga · España
C.I.F. A29 507 456



INDEX

TEST CONDITIONS	10
Radiated emissions	11

Parque Tecnológico de Andalucía, c/ Severo Ochoa nº 2 · 29590 Campanillas · Málaga · España C.I.F. A29 507 456



TEST RESULTS FOR FCC PART 22 AND IC RSS-132

TEST CONDITIONS

Power supply (V):

 $V_{nominal} = 12/24 \text{ Vdc}$

Type of power supply = DC voltage from external power supply.

TEST FREQUENCIES:

GPRS AND EDGE MODULATION

Middle channel (190): 836.6 MHz

WCDMA AND HSUPA MODULATION

Middle channel (4182): 836.4 MHz

Parque Tecnológico de Andalucía, c/ Severo Ochoa nº 2 \cdot 29590 Campanillas \cdot Málaga \cdot España C.I.F. A29 507 456



Radiated emissions

SPECIFICATION

FCC § 22.917

RSS-132. Clause 5.5.

The power of emissions shall be attenuated below the transmitter power (P) by a factor of at least $43 + 10 \log (P)$ dB. P in watts.

METHOD

The measurement was performed with the EUT inside an anechoic chamber. The spectrum was scanned from 30 MHz to at least the 10th harmonic of the highest frequency generated within the equipment.

The EUT was placed on a non-conductive stand at a 3 meter distance from the measuring antenna for measurements below 1 GHz and at 1 m distance for measurements above 1 GHz.

Detected emissions were maximized at each frequency by rotating the EUT and adjusting the measuring antenna height and polarization. The maximum meter reading was recorded. The radiated emissions were measured with peak detector and 1 MHz bandwidth.

Each detected emission at less than 20 dB respect to the limit is substituted by the Substitution method, in accordance with the ANSI/TIA-603-D: 2010.

The test was performed with the equipment transmitting in cellular mode, BT LE (modulation GFSK, which is the worst case), 433.92 MHz and LF 125 kHz (antenna 3, which is the worst case) radios simultaneously to check the impact of the co-location of all radio interfaces. The results and plots below show the worst results obtained in all modes.

Measurement Limit:

According to specification, the power of emissions shall be attenuated below the transmitter power (P) by a factor of at least $43 + 10 \log (P) dB$. P in watts.

At Po transmitting power, the specified minimum attenuation becomes 43+10log (Po) and the level in dBm relative Po becomes:

Po $(dBm) - [43 + 10 \log (Po in mwatts) - 30] = -13 dBm$

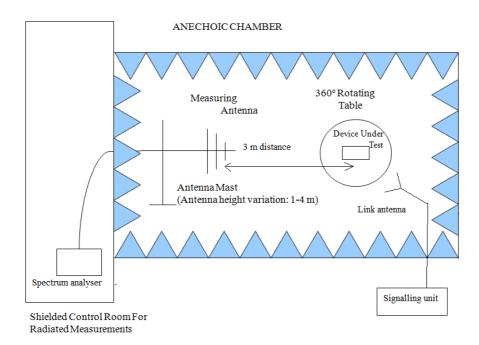
Parque Tecnológico de Andalucía, c/ Severo Ochoa nº 2 · 29590 Campanillas · Málaga · España

C.İ.F. A29 507 456

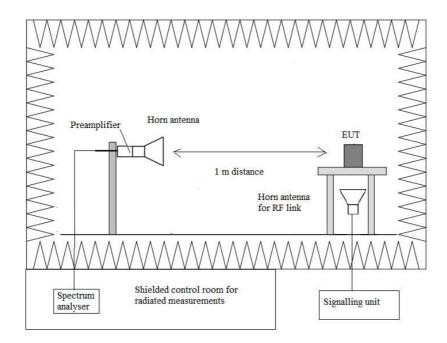


TEST SETUP

Radiated measurements below 1 GHz.



Radiated measurements above 1 GHz.



Parque Tecnológico de Andalucía, c/ Severo Ochoa nº 2 · 29590 Campanillas · Málaga ·

C.İ.F. A29 507 456



RESULTS

GPRS AND EDGE MODULATION

A preliminary scan determined the GPRS modulation as the worst case. The following tables and plots show the results for GPRS modulation.

CHANNEL: MIDDLE

Frequency range 30 MHz-1000 MHz.

No spurious signals were found at less than 20 dB respect to the limit.

Frequency range 1 GHz-10 GHz.

No spurious signals were found at less than 20 dB respect to the limit.

WCDMA AND HSUPA MODULATION

A preliminary scan determined the WCDMA modulation as the worst case. The following tables and plots show the results for WCDMA modulation.

CHANNEL: MIDDLE

Frequency range 30 MHz-1000 MHz.

No spurious signals were found at less than 20 dB respect to the limit.

Frequency range 1 GHz-10 GHz.

No spurious signals were found at less than 20 dB respect to the limit.

Measurement uncertainty (dB)	<±3.88 for f < 1GHz
	$<\pm4.87$ for $f \ge 1$ GHz up to 10 GHz

Verdict: PASS

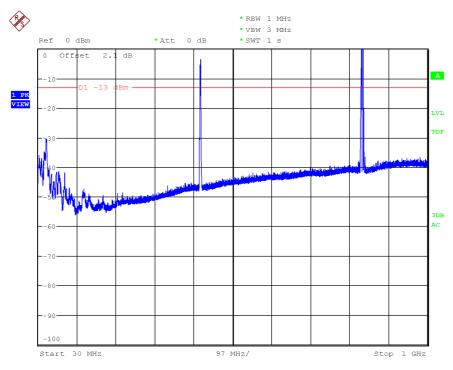
Page 13 of 26 2017-06-16

España C.I.F. A29 507 456



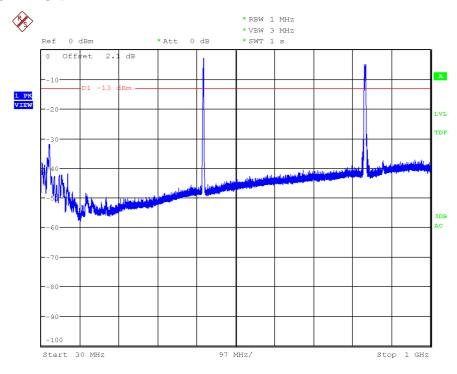
FREQUENCY RANGE 30 MHz-1000 MHz.

GPRS MODULATION



Note: The peaks above the limit are the carrier frequencies (433.92 MHz radio and GPRS 836.6 MHz).

WCDMA MODULATION



Note: The peaks above the limit are the carrier frequencies (433.92 MHz radio and WCDMA 836.4 MHz).

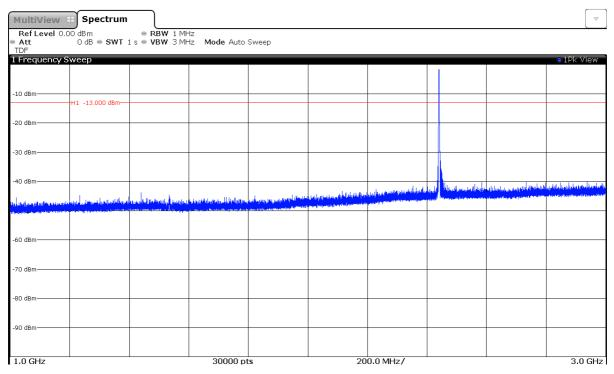
Parque Tecnológico de Andalucía, c/ Severo Ochoa nº 2 · 29590 Campanillas · Málaga ·

C.İ.F. A29 507 456



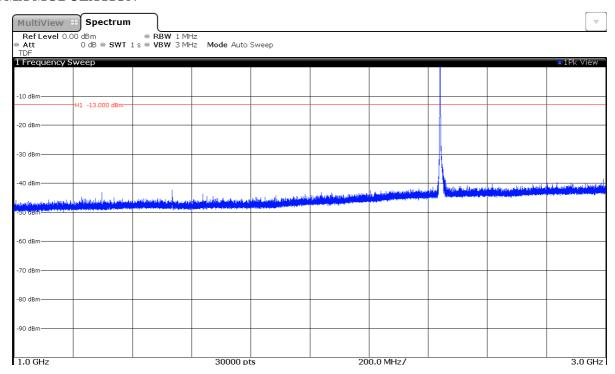
FREQUENCY RANGE 1 GHz to 3 GHz.

GPRS MODULATION



Note: The peak above the limit is the Bluetooth LE carrier frequency (2440 GHz).

WCDMA MODULATION



Note: The peak above the limit is the Bluetooth LE carrier frequency (2440 GHz).

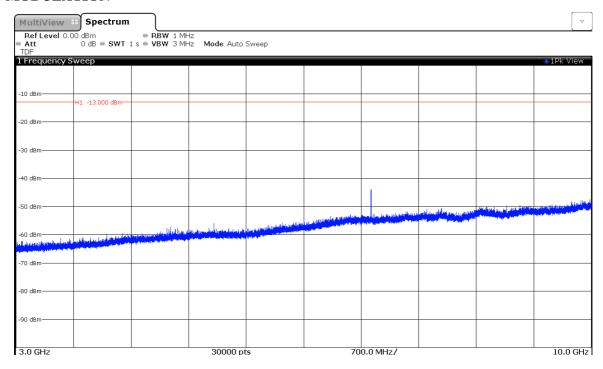
Parque Tecnológico de Andalucía, c/ Severo Ochoa nº 2 · 29590 Campanillas · Málaga · España

C.İ.F. A29 507 456

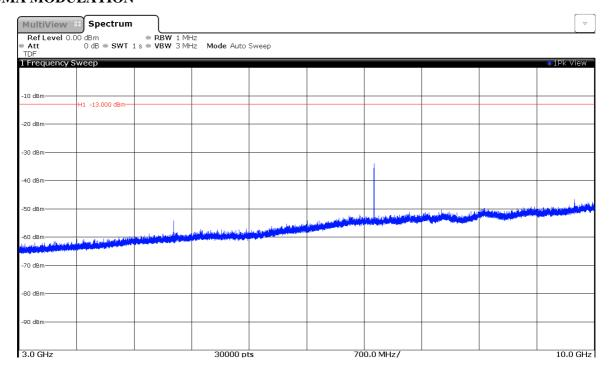


FREQUENCY RANGE 3 GHz to 10 GHz.

GPRS MODULATION



WCDMA MODULATION



Parque Tecnológico de Andalucía, c/ Severo Ochoa nº 2 · 29590 Campanillas · Málaga · España C.I.F. A29 507 456



Appendix B – Test result for FCC Part 24/IC RSS-133

DEKRA Testing and Certification, S.A.U.
Parque Tecnológico de Andalucía,
c/ Severo Ochoa nº 2 ⋅ 29590 Campanillas ⋅ Málaga ⋅
España
C.I.F. A29 507 456



INDEX

TEST CONDITIONS	19
Radiated emissions	20

Parque Tecnológico de Andalucía, c/ Severo Ochoa nº 2 · 29590 Campanillas · Málaga · España C.I.F. A29 507 456



TEST RESULTS FOR FCC PART 24 AND IC RSS-133

TEST CONDITIONS

Power supply (V):

 $V_{nominal} = 12/24 \text{ Vdc}$

Type of power supply = DC voltage from external power supply.

TEST FREQUENCIES:

GPRS AND EDGE MODULATION

Middle channel (662): 1880.2 MHz

WCDMA AND HSUPA MODULATION

Middle channel (9400): 1880.0 MHz

Parque Tecnologico de Andalucía, c/ Severo Ochoa nº 2 \cdot 29590 Campanillas \cdot Málaga \cdot España

C.İ.F. A29 507 456



Radiated emissions

SPECIFICATION

FCC §2.1046 and 24.238 RSS-133. Clause 6.5.

The power of emissions shall be attenuated below the transmitter power (P) by a factor of at least $43 + 10 \log (P)$ dB. P in watts.

METHOD

The measurement was performed with the EUT inside an anechoic chamber. The spectrum was scanned from 30 MHz to at least the 10th harmonic of the highest frequency generated within the equipment.

The EUT was placed on a non-conductive stand at a 3 meter distance from the measuring antenna for measurements below 1 GHz and at 1 m distance for measurements above 1 GHz.

Detected emissions were maximized at each frequency by rotating the EUT and adjusting the measuring antenna height and polarization. The maximum meter reading was recorded. The radiated emissions were measured with peak detector and 1 MHz bandwidth.

Each detected emission at less than 20 dB respect to the limit is substituted by the Substitution method, in accordance with the ANSI/TIA/EIA-603-D.

The test was performed with the equipment transmitting in cellular mode, BT LE (modulation GFSK, which is the worst case), 433.92 MHz and LF 125 kHz (antenna 3, which is the worst case) radios simultaneously to check the impact of the co-location of all radio interfaces. The results and plots below show the worst results obtained in all modes.

Measurement Limit:

According to specification. the power of emissions shall be attenuated below the transmitter power (P) by a factor of at least $43 + 10 \log (P) dB$. P in watts.

At Po transmitting power, the specified minimum attenuation becomes 43+10log (Po) and the level in dBm relative Po becomes:

Po (dBm) - [43 + 10 log (Po in mwatts) - 30] = -13 dBm

2017-06-16

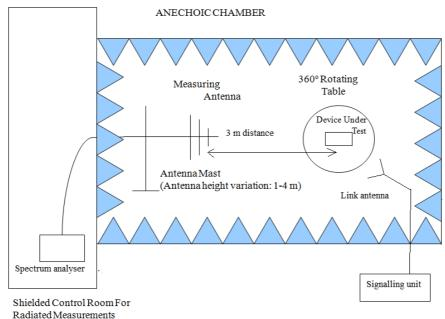
Parque Tecnológico de Andalucía, c/ Severo Ochoa nº 2 · 29590 Campanillas · Málaga · España

C.İ.F. A29 507 456

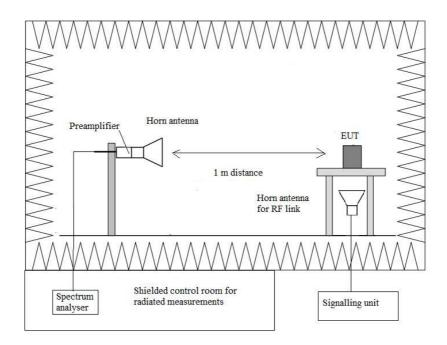


TEST SETUP

Radiated measurements below 1 GHz.



Radiated measurements above 1 GHz.



Parque Tecnológico de Andalucía, c/ Severo Ochoa nº 2 · 29590 Campanillas · Málaga · España

C.İ.F. A29 507 456



RESULTS

GPRS AND EDGE MODULATION

A preliminary scan determined the GPRS modulation as the worst case. The following tables and plots show the results for GPRS modulation.

CHANNEL: MIDDLE

Frequency range 30 MHz-1000 MHz.

No spurious signals were found at less than 20 dB respect to the limit.

Frequency range 1 GHz-20 GHz.

No spurious signals were found at less than 20 dB respect to the limit.

WCDMA AND HSUPA MODULATION

A preliminary scan determined the WCDMA modulation as the worst case. The following tables and plots show the results for WCDMA modulation.

CHANNEL: MIDDLE

Frequency range 30 MHz-1000 MHz.

No spurious signals were found at less than 20 dB respect to the limit.

Frequency range 1 GHz-20 GHz.

No spurious signals were found at less than 20 dB respect to the limit.

Measurement uncertainty (dB)	<±3.88 for f < 1GHz
	$<\pm4.87$ for $f \ge 1$ GHz up to 18 GHz
	$<\pm 3.99$ for f ≥ 18 GHz up to 20 GHz

Verdict: PASS

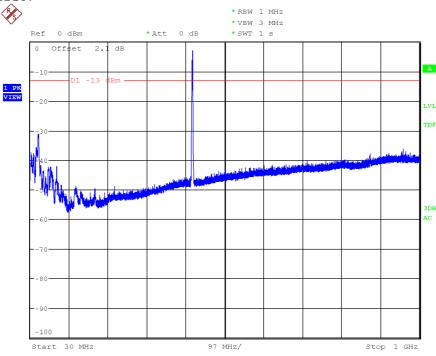
Page 22 of 26 2017-06-16

España C.I.F. A29 507 456



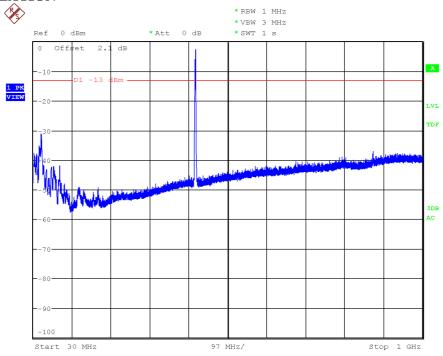
FREQUENCY RANGE 30 MHz-1000 MHz.

GPRS MODULATION



Note: The peak above the limit is the 433.92 MHz radio carrier frequency.

WCDMA MODULATION



Note: The peak above the limit is the 433.92 MHz radio carrier frequency.

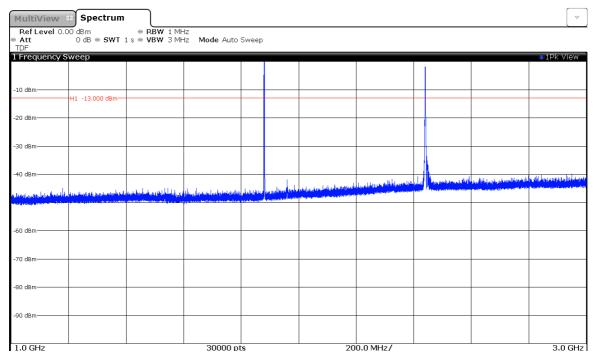
Parque Tecnológico de Andalucía, c/ Severo Ochoa nº 2 · 29590 Campanillas · Málaga ·

C.I.F. A29 507 456



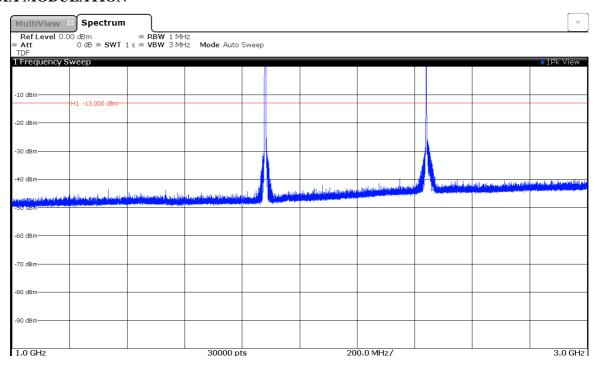
FREQUENCY RANGE 1 GHz to 3 GHz.

GPRS MODULATION



Note: The peaks above the limit are the carrier frequencies (Bluetooth LE 2440 MHz and GPRS 1880.2 MHz).

WCDMA MODULATION



Note: The peaks above the limit are the carrier frequencies (Bluetooth LE 2440 MHz and GPRS 1880.2 MHz).

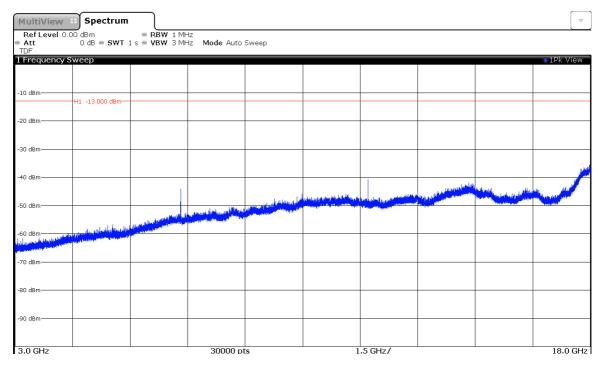
Parque Tecnológico de Andalucía, c/ Severo Ochoa nº 2 · 29590 Campanillas · Málaga · España

C.İ.F. A29 507 456

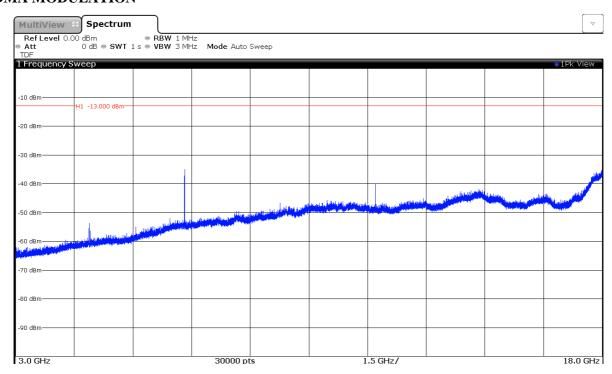


FREQUENCY RANGE 3 GHz to 18 GHz.

GPRS MODULATION



WCDMA MODULATION



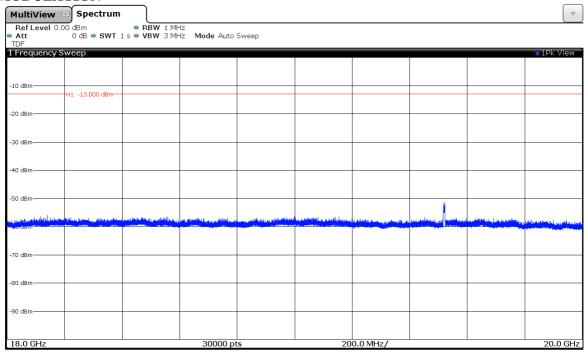
Parque Tecnológico de Andalucía, c/ Severo Ochoa nº 2 · 29590 Campanillas · Málaga · España

C.İ.F. A29 507 456



FREQUENCY RANGE 18 GHz TO 20 GHz.

GPRS MODULATION



WCDMA MODULATION

