:CFR 47 FCC Rules Part 15 Page 27 of 60

FCC ID:SYYASSA0001001 Issue Date : February 4, 2005


1.10 TEST ARRANGEMENT (PHOTOGRAPHS)

PHOTOGRAPHS OF EUT CONFIGURATION FOR RADIATED EMISSIONS MEASUREMENT

Photograph present configuration with ${\tt maximum}$ ${\tt emission}$



Front view (X axis) -



- Rear view (X axis) -

:ASSA0001001

:CFR 47 FCC Rules Part 15

FCC ID:SYYASSA0001001 Issue Date : February 4, 2005


Page 28 of 60

PHOTOGRAPHS OF EUT CONFIGURATION FOR RADIATED EMISSIONS MEASUREMENT

Photograph present configuration with maximum emission



- Front view (Y axis) -



- Rear view (Y axis) -

:ASSA0001001

:CFR 47 FCC Rules Part 15

FCC ID:SYYASSA0001001 Issue Date : February 4, 2005


Page 29 of 60

PHOTOGRAPHS OF EUT CONFIGURATION FOR RADIATED EMISSIONS MEASUREMENT

Photograph present configuration with maximum emission



- Front view (Z axis) -



- Rear view (Z axis) -