



5 GHz Array Antenna




**Photograph 1: Front View of DUT With Reflector** 




Photograph 2: Front View of DUT Reflector and 5 GHz Array Removed






Photograph 3: View of DUT 60 GHz Array Removed



Bluetooth Antenna


Photograph 4: Front View Main Printed Circuit Board & Bluetooth Antenna






**Photograph 5: Front View of Main Printed Circuit Board** 






Photograph 6: Back View of Main Printed Circuit Board EMI Can Installed






Photograph 7: Back View of Main Printed Circuit Board EMI Can removed






Photograph 8: Front View of the 5GHz Antenna




Photograph 9: Rear View of the 5GHz Antenna





Photograph 10: Front View of the 60GHz Antenna PCB





Photograph 11: Rear View of the 60GHz Antenna PCB