


5GHz Antenna

BLE Antenna

Photograph 1: Internal View of DUT (5GHz Antenna Installed)




60GHz Antenna

Photograph 2: Internal View of DUT (5GHz Antenna Removed)






Photograph 3: PCB Top




Photograph 4: PCB Bottom (Shields in place)






Photograph 5: PCB Bottom (Shields Removed)



Photograph 6: 60GHz Antenna and module Top






Photograph 7: 60GHz Antenna and module Bottom



Photograph 8: 5GHz Antenna Top





Photograph 9: 5GHz Antenna Bottom