


Photograph 1: Front View of DUT With Cover Removed




Photograph 2: Bottom View of DUT With Cover Removed






Photograph 3: Top View of DUT Printed Circuit Board



Photograph 4: Top View of DUT With RF Board Removed






Photograph 5: Bottom View of DUT Printed Circuit Boards




Photograph 6: Main PCB Showing Ethernet Ports






Photograph 7: Top View of Main PCB




Photograph 8: Bottom View of Main PCB





Photograph 9: Top View of RF PCB



Photograph 10: Bottom View of RF PCB

Sim Card Cover

Not RF Can