



PowerBridge **M**

Carrier Class AirMax BaseStation Models: M3/M365/M5

QUICK START GUIDE


Introduction

Thank you for purchasing a PowerBridge M series product. This is a point-to-point CPE wireless device. This Quick Start Guide is for use with the following models:

Model	Operating Frequency
PowerBridge M3	3300 MHz-3700 MHz
PowerBridge M365	3650 MHz-3675 MHz
PowerBridge M5	5170-5875 MHz*

^{*} Only 5745-5850 MHz is supported in the USA and Canada

Package Contents



Installation Requirements

- · Adjustable wrench or one 16 mm and one 24 mm wrench
- · Flathead screwdriver
- Shielded Category 5 (or above) cabling should be used for all wired Ethernet connections and should be grounded through the AC ground of the PoE.

We recommend that you protect your networks from the most brutal environments and devastating ESD attacks with industrial-grade shielded Ethernet cable from Ubiquiti Networks. For more details, visit www.ubnt.com/toughcable

1

Hardware Installation

To install the PowerBridge, perform the following steps:


Use a flathead screwdriver to unlock the PowerBridge case.
 Turn the screw counter-clockwise until it is loose. The screw remains attached to the compartment.



 Lift the cover on the PowerBridge by pressing down and raising it up. Connect an Ethernet cable. There is an opening for the Ethernet cable. Slide the cover over the cable and secure it with the screw.



3. Insert the M8X135 Carriage Bolts into the Antenna Bracket Clamps.



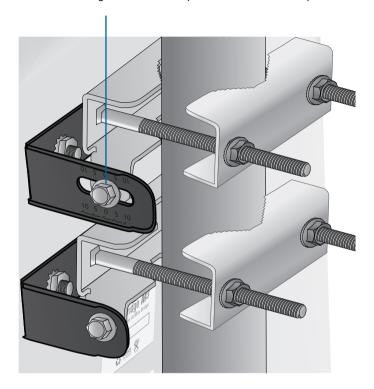
4. Connect the Antenna Bracket Clamps to the PowerBridge using the four Serrated Flange Bolts.



- 5. Mount the *PowerBridge* to the pole by performing the following steps:
 - a. Position the PowerBridge in the desired mounting location on the pole.
 - b. Slide the Pole Bracket Clamps on to the Carriage Bolts.
 - c. Use the four Serrated Flange Lock Nuts to secure the PowerBridge to the pole.



6. Adjust the operating angle of the *PowerBridge* by adjusting the *Serrated Flange Bolts* on the top *Antenna Bracket Clamp*.



7. Connect the other end of the Ethernet cable from the PowerBridge to the Ethernet port labeled **POE** on the PoE Adapter.



8. Connect an Ethernet cable from your LAN to the Ethernet port labeled **LAN** on the *PoE Adapter*.



9. Connect the power cord to the power port on the *PoE Adapter*. Connect the other end of the power cord to a power outlet.



Accessing the AirOS Utility

- Make sure that your host machine is connected to the LAN that is connected to the PowerBridge.
- Configure the Ethernet adapter on your host system with a static IP address on the 192.168.1.x subnet (e.g. 192.168.1.100).
- Launch your Web browser and type http://192.168.1.20 in the address field and press enter (PC) or return (Mac).



4. The login screen will appear. Enter **ubnt** in the *Username* and *Password* fields. Select your *Country* and *Language*. You must agree to the *Terms of Use* to use the product. Click **Login**.



Note: U.S. product versions are locked to the U.S. Country Code to ensure compliance with FCC regulations.



The AirOS Interface will appear allowing you to customize your settings as needed.

Installer Compliance Responsibility

Devices must be professionally installed and it is the professional installer's responsibility to make sure the device is operated within local country regulatory requirements.

Specifications

PowerBridge M3/M365/M5

Enclosure Size 445 x 416 x 34mm

Weight 3.82kg

Max Power Consumption 8 Watts

Power Supply 24V, 1A surge protection integrated PoE adapter included

Power Method Passive PoE (Pairs 4, 5+; 7,8 return)

Operating Temperature -30° to 80° C

Operating Humidity 5 to 95% Condensing

Operating Frequency

M3 3300 MHz - 3700 MHz

M365 3650 MHz - 3675 MHz

M5 5470 MHz - 5825 MHz

Networking Interface 1 10/100BASE-TX Ethernet Port

Safety Notices

- 1. Read, follow, and keep these instructions.
- 2. Heed all warnings.
- Only use attachments/accessories specified by the manufacturer.



WARNING: Do not use this product in location that can be submerged by water.



WARNING: Avoid using this product during an electrical storm. There may be a remote risk of electric shock from lightning.

Electrical Safety Information

- Compliance is required with respect to voltage, frequency, and current requirements indicated on the manufacturer's label.
 Connection to a different power source than those specified may result in improper operation, damage to the equipment or pose a fire hazard if the limitations are not followed.
- There are no operator serviceable parts inside this equipment. Service should be provided only by a qualified service technician.
- This equipment is provided with a detachable power cord which has an integral safety ground wire intended for connection to a grounded safety outlet.
 - a. Do not substitute the power cord with one that is not the provided approved type. Never use an adapter plug to connect to a 2-wire outlet as this will defeat the continuity of the grounding wire.
 - b. The equipment requires the use of the ground wire as a part of the safety certification, modification or misuse can provide a shock hazard that can result in serious injury or death.
 - Contact a qualified electrician or the manufacturer if there are questions about the installation prior to connecting the equipment.

General Warranty

UBIQUITI NETWORKS, Inc ("UBIQUITI NETWORKS") represents and warrants that the Products furnished hereunder shall be free from defects in material and workmanship for a period of one (1) year from the date of shipment by UBIQUITI NETWORKS under normal use and operation. UBIQUITI NETWORKS sole and exclusive obligation under the foregoing warranty shall be to repair or replace, at its option, any defective Product that fails during the warranty period. The expense of removal and reinstallation of any item is not included in this warranty.

The foregoing warranty is exclusive and in lieu of all other warranties, express or implied, including the implied warranties of merchantability and fitness for a particular purpose and any warranties arising from a course of dealing, usage or trade practice with respect to the products. Repair or replacement in the manner provided herein shall be the sole and exclusive remedy of Buyer for breach of warranty and shall constitute fulfillment of all liabilities of UBIQUITI NETWORKS with respect to the quality and performance of the Products. UBIQUITI NETWORKS reserves the right to inspect all defective Products (which must be returned by Buyer to UBIQUITI NETWORKS factory freight prepaid).

No Products will be accepted for replacement or repair without obtaining a Return Materials Authorization (RMA) number from UBIQUITI NETWORKS. Products returned without an RMA number will not be processed and will be returned to Buyer freight collect. UBIQUITI NETWORKS shall have no obligation to make repairs or replacement necessitated by catastrophe, fault, negligence, misuse, abuse, or accident by Buyer, Buyer's customers or any other parties. The warranty period of any repaired or replaced. Product shall not extend beyond its original term.

Warranty Conditions

The foregoing warranty shall apply only if:

- The Product has not been subjected to misuse, neglect or unusual physical, electrical or electromagnetic stress, or some other type of accident.
- (II) No modification, alteration or addition has been made to the Product by persons other than UBIQUITI NETWORKS or UBIQUITI NETWORK'S authorized representatives or otherwise approved by UBIQUITI NETWORKS.
- (III) The Product has been properly installed and used at all times in accordance, and in all material respects, with the applicable Product documentation.
- (IV) All Ethernet cabling runs use CAT5 (or above) shielded cabling.

Disclaimer: UBIQUITI NETWORKS does not warrant that the operation of the products is error-free or that operation will be uninterrupted. In no event shall UBIQUITI NETWORKS be responsible for damages or claims of any nature or description relating to system performance, including coverage, buyer's selection of products for buyer's application and/or failure of products to meet government or regulatory requirements.

Returns

In the unlikely event a defect occurs, please work through the dealer or distributor from which this product was purchased.

Compliance

FCC

Changes or modifications not expressly approved by Ubiquiti Networks, Inc. could void the user's authority to operate the equipment.

This device complies with Part 15 of the FCC Rules. Operation is subject to the following two conditions:

- 1. This device may not cause interference, and
- 2. This device must accept any interference, including interference that may cause undesired operation of the device.

NOTE: This equipment has been tested and found to comply with the limits for a Class A digital device, pursuant to part 15 of the FCC Rules. These limits are designed to provice reasonable protection against harmful interference when the equipment is operated in a commercial environment. This equipment generates, uses, and can radiate radio frequency energy and, if not installed and used in accordance with the instruction manual, may cause harmful interference to radio communications. Operations of this equipment in a residential area is likely to cause harmful interference in which case the user will be required to correct the interference at his own expense.

RF Exposure Warning

The transceiver described here emits radio frequency energy. Although the power level is low, the concentrated energy from a directional antenna may pose a health hazard. Do not allow people to come closer than 157 cm to the antenna when the transmitter is operating.

Additional information on RF exposure is available on the Internet at www.fcc.gov/oet/info/documents/bulletins

L'émetteur-récepteur décrit ici émet de l'énergie de fréquence radio. Bien que le niveau de puissance est faible, l'énergie concentrée à partir d'une antenne directionnelle peut présenter un danger pour la santé. Ne pas permettre aux gens de se rapprocher de 157 cm à l'antenne lorsque l'émetteur est en marche.

Des renseignements supplémentaires sur l'exposition aux RF est disponible sur Internet à www.fcc.gov/oet/info/documents/bulletins

CE Marking

CE marking on this product represents the product is in compliance with all directives that are applicable to it.

Alert sign! Follows CE marking

Alert sign must be indicated if a restriction on use applied to the product and it must follow the CE marking.

(€ ()

NB-Identification number (if there is any)

Notified body number is indicated if it is involved in the conformity assessment procedure.

CEXXXX ①

Please check the CE mark on the product label to find out which notified body was involved during assessment.

Declaration of Conformity

[Dutch]

Česky UBIQUITI NETWORKS tímto prohla uje, e tento UBIQUITI

[Czech] NETWORKS device, je ve shod se základními po adavky a dal ími p

íslu n mi ustanoveními sm rnice 1999/5/ES.

Dansk Undertegnede UBIQUITI NETWORKS erklærer herved, at følgende (Danish) udstyr UBIQUITI NETWORKS device, overholder de væsentlige krav

og øvrige relevante krav i direktiv 1999/5/EF.

Nederlands Hierbij verklaart UBIQUITI NETWORKS dat het toestel UBIQUITI

NETWORKS device, in overeenstemming is met de essentiële eisen en de andere relevante bepalingen van richtlijn 1999/5/EG.

Bij deze verklaart UBIQUITI NETWORKS dat deze UBIQUITI NETWORKS device, voldoet aan de essentiële eisen en aan de

overige relevante bepalingen van Richtlijn 1999/5/EC.

English Hereby, UBIQUITI NETWORKS, declares that this UBIQUITI

NETWORKS device, is in compliance with the essential

requirements and other relevant provisions of Directive 1999/5/EC.

Eesti Käesolevaga kinnitab UBIQUITI NETWORKS seadme UBIQUITI

[Estonian] NETWORKS device, vastavust direktiivi 1999/5/EÜ põhinõuetele ja nimetatud direktiivist tulenevatele teistele asjakohastele sätetele.

Suomi UBIQUITI NETWORKS vakuuttaa täten että UBIQUITI NETWORKS device, tyyppinen laite on direktiivin 1999/5/EY oleellisten vaatimusten ja sitä koskevien direktiivin muiden ehtojen

mukainen.

Français Par la présente UBIQUITI NETWORKS déclare que l'appareil
[French] UBIQUITI NETWORKS, device est conforme aux exigences

essentielles et aux autres dispositions pertinentes de la directive

1999/5/CE.

Deutsch Hiermit erklärt UBIQUITI NETWORKS, dass sich diese UBIQUITI

NETWORKS device, in Übereinstimmung mit den grundlegenden

Anforderungen und den anderen relevanten Vorschriften der

Richtlinie 1999/5/EG befindet". (BMWi)

Ελληνική ΜΕ ΤΗΝ ΠΑΡΟΥΣΑ UBIQUITI NETWORKS ΔΗΛΩΝΕΙ ΟΤΙ UBIQUITI (Greek) ΝΕΤWORKS device, ΣΥΜΜΟΡΦΩΝΕΤΑΙ ΠΡΟΣ ΤΙΣ ΟΥΣΙΩΔΕΙΣ

ΑΠΑΙΤΉΣΕΙΣ ΚΑΙ ΤΙΣ ΛΟΙΠΈΣ ΣΧΕΤΙΚΈΣ ΔΙΑΤΑΞΕΙΣ ΤΗΣ ΟΔΗΓΙΑΣ

1995/5/EK.

Magyar Alulírott, UBIQUITI NETWORKS nyilatkozom, hogy a

[Hungarian] UBIQUITI NETWORKS device, megfelel a vonatkozó alapvető

követelményeknek és az 1999/5/EC irányelv egyéb előírásainak.

 Íslenska
 Hér me I sir UBIQUITI NETWORKS yfir ví a UBIQUITI NETWORKS

 [Icelandic]
 device, er í samræmi vi grunnkröfur og a rar kröfur, sem ger ar eru í

tilskipun 1999/5/EC.

Italiano Con la presente UBIQUITI NETWORKS dichiara che questo UBIQUITI

[Italian] NETWORKS device, è conforme ai requisiti essenziali ed alle altre disposizioni pertinenti stabilite dalla direttiva 1999/5/CE.

[Slovak]

Latviski Ar o UBIQUITI NETWORKS deklar , ka UBIQUITI NETWORKS device, atbilst Direkt vas 1999/5/EK b tiskaj m pras b m un citiem ar to saist

tajiem noteikumiem.

Lietuviškai UBIQUITI NETWORKS deklaruoja, kad šis UBIQUITI NETWORKS įrenginys atitinka esminius reikalavimus ir kitas 1999/5/EB

Direktyvos nuostatas.

Malti Hawnhekk, UBIQUITI NETWORKS, jiddikjara li dan UBIQUITI [Maltese] NETWORKS device, jikkonforma mal- ti ijiet essenzjali u ma

provvedimenti o rajn relevanti li hemm fid-Dirrettiva 1999/5/EC.

Norsk UBIQUITI NETWORKS erklærer herved at utstyret UBIQUITI
[Norwegian] NETWORKS device, er i samsvar med de grunnleggende krav og
øvrige relevante krav i direktiv 1999/5/EF.

Slovensky UBIQUITI NETWORKS t mto vyhlasuje, e UBIQUITI NETWORKS

device, sp a základné po iadavky a v etky príslu né ustanovenia

Smernice 1999/5/ES.

Svenska Härmed intygar UBIQUITI NETWORKS att denna UBIQUITI

[Swedish] NETWORKS device, står I överensstämmelse med de väsentliga
egenskapskrav och övriga relevanta bestämmelser som framgår av

direktiv 1999/5/EG.

Español Por medio de la presente UBIQUITI NETWORKS declara que el UBIQUITI NETWORKS device, cumple con los requisitos esenciales y cualesquiera otras disposiciones aplicables o exigibles de la

Directiva 1999/5/CF

Polski Niniejszym, firma UBIQUITI NETWORKS o wiadcza, e produkt serii [Polish] UBIQUITI NETWORKS device, spełnia zasadnicze wymagania i inne

istotne postanowienia Dyrektywy 1999/5/EC.

Português UBIQUITI NETWORKS declara que este UBIQUITI NETWORKS device, [Portuguese] está conforme com os requisitos essenciais e outras disposições da

Directiva 1999/5/CE.

Ubiquiti Networks Support

Email: support@ubnt.com

Phone (9 a.m. - 5 p.m. PST): 408-942-1153

Online Resources

Wiki Page: www.ubnt.com/wiki

Support Forum: www.ubnt.com/forum
Knowledge Base: www.ubnt.com/kb

Downloads: www.ubnt.com/support/downloads

