
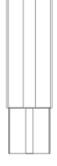


M5G **OEM Users Guide**

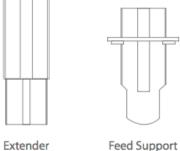


Antenna Feed

1 (Qty.)



1 (Qty.)







1 (Qty.)



USB + POE Adapter 1 (Qty.)

Software Instructions

- 1. Verify host machine is physically connected to AirGrid device.
- 2. Configure host system for static IP on the 192.168.1.x subnet.
- 3. From a web browser access 192.168.1.20 (default AirGrid IP address).
- 4. When login window appears enter "ubnt" in both the username and password fields.
- 5. For further operation instructions please visit the support site at www.ubnt.com.

FCC ID: SWX-M5G IC ID: 6545A-M5G

Ubiquiti Networks, Inc., 91 Tasman Dr, San Jose, CA 95134 USA Website: www.ubnt.com



1 (Qty.)



PATNENT PENDING

Default IP: 192.168.1.20

password: ubnt username: ubnt

TECH SPECS

			_					
			SYSTEM IN	FORMATION				
Processor S	pecs		Atheros MIPS 24KC, 400MHz					
Memory Information			32MB SDRAM, 8MB Flash					
Networking Interface			1 X 10/100 BASE-TX (Cat. 5, RJ-45) Ethernet Interface					
			•					
			REGULATORY / COMP	LIANCE INFORMA	TION			
Wireless App	provals					FCC Part 15.247	, IC RS210, CE	
RoHS Comp	liance						YES	
			•					
		C	PERATING FREQUENC	Y 5745MHz-582				
5GHz TX POWER SPECIFICAT			TIONS	5GHz RX SPECIFICATIONS				
	DataRate	Avg. TX	Tolerance		DataRate	Sensitivity	Tolerance	
11a	1-24Mbps	20 dBm	+/-2dB		1-24Mbps	-97 dBm min.	+/-2dB	
	36Mbps	19 dBm	+/-2dB	11a	36Mbps	-80 dBm	+/-2dB	
	48Mbps	18 dBm	+/-2dB	H	48Mbps	-77 dBm	+/-2dB	
	54Mbps	16 dBm	+/-2dB		54Mbps	-75 dBm	+/-2dB	
5GHz 11n	MCS0	20 dBm	+/-2dB		MCS0	-96 dBm	+/-2dB	
	MCS1	20 dBm	+/-2dB	_	MCS1	-95 dBm	+/-2dB	
	MCS2	20 dBm	+/-2dB	1	MCS2	-92 dBm	+/-2dB	
	MCS3	20 dBm	+/-2dB		MCS3	-90 dBm	+/-2dB	
	MCS4	19 dBm	+/-2dB	5GHz 11n	MCS4	-86 dBm	+/-2dB	
	MCS5	17 dBm	+/-2dB	26	MCS5	-83 dBm	+/-2dB	
	MCS6	16 dBm	+/-2dB		MCS6	-77 dBm	+/-2dB	
	MCS7	15 dBm	+/-2dB		MCS7	-74 dBm	+/-2dB	
				•				
			PHYSICAL / ELECTRIC	CAL / ENVIRONME				
Enclosure Si	ize				16cm le	ngth x 8cm widt	h x 3cm height	
Weight							0.5 kg	
Enclosure Characteristics			Outdoor UV Stabalized Plastic					
Mounting Kit			Pole Mounting Kit included					
Max Power (Consumption						3.5 Watts	
Power Supply			5V USP+POE Adapter Included					
Power Method			Passive Power over Ethernet (pairs 4,5+; 7,8 return)					
Operating Te	emperature		-30C to 75C					
Operating Humidity				5 to 95% Condensing				
Shock and V	/ibration		ETSI300-019-1.4					

COMPLIANCE INFORMATION

FCC

Changes or modifications not expressly approved by the party responsible for compliance could void the user's authority to operate the equipment.

NOTE: This equipment has been tested and found to comply with the limits for a Class A digital device, pursuant to part 15 of the FCC Rules. These limits are designed to pro-vide reasonable protection against harmful interference when the equipment is operated in a commercial environment. This equipment generates, uses, and can radiate radio frequency energy and, if not installed and used in accordance with the instruction manual, may cause harmful interference to radio communications. Operation of this equipment in a residential area is likely to cause harmful interference in which case the user will be required to correct the interference at his own expense.

The antennas used for this transmitter must be installed to provide a separation distance of at least following distance from all persons and must not be located or operating in conjunction with any other antenna or transmitter.

68.6cm distance for the Dish Antenna 136.9cm distance for the Grid Antenna

INDUSTRY CANADA

This Class A digital apparatus complies with Canadian ICES-003. Cet appareil numérique de la classe A est conforme à la norme NMB-003 du Canada.

Operation is subject to the following two conditions: (1) this device may not cause interference, and (2) this device must accept any interference, including interference that may cause undesired operation of the device.

To reduce potential radio interference to other users, the antenna type and its gain should be so chosen that the equivalent isotropically radiated power (e.i.r.p.) is not more than that permitted for successful communication.

The device has been designed to operate with the antennas listed below and having a maximum gain of 28dBi. Antennas not included in this list or having a gain greater than 28dBi are strictly prohibited for use with this device. The required antenna impedance is 50 ohms

This device must be professionally installed and is designed strictly for for outdoor point-to-point wireless links.