



RF EXPOSURE REPORT

Report No.: 20230817G10433X-W11

Product Name: Mobile Data terminal

Model No.: CT48, CT48A, CT48C, CT48D, CT48H, CT48S, CT48P, DT48, DT48S,

" HS401, HD401, HB410

FCC ID: SWSCT48

Applicant: UROVO TECHNOLOGY CO., LTD.

Address: 36F,High-Tech Zone Union Tower,No.63,Xuefu Road, Nanshan District,

Shenzhen, Guangdong, China

Dates of Testing: 08/22/2023 - 09/18/2023

Issued by: CCIC Southern Testing Co., Ltd.

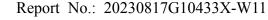
Electronic Testing Building, No. 43 Shahe Road, Xili Street, Nanshan

Lab Location: District, Shenzhen, Guangdong, China.

Tel: 86 755 26627338 Fax: 86 755 26627238

\

This test report consists of 7 pages in total. It may be duplicated completely for legal use with the approval of the applicant. It should not be reproduced except in full, without the written approval of our laboratory. The client should not use it to claim product endorsement by CCIC-SET. The test results in the report only apply to the tested sample. The test report shall be invalid without all the signatures of testing engineers, reviewer and approver. Any objections must be raised to CCIC-SET within 15 days since the date when the report is received. It will not be taken into consideration beyond this limit.





Test Report

Product.....: Mobile Data terminal

Brand Name....: UROVO

Trade Name: UROVO

Applicant.....: UROVO TECHNOLOGY CO., LTD.

Nanshan District, Shenzhen, Guangdong, China

Manufacturer...... UROVO TECHNOLOGY CO., LTD.

Manufacturer Address........: 36F, High-Tech Zone Union Tower, No. 63, Xuefu Road,

Nanshan District, Shenzhen, Guangdong, China

Test Standards.....: 47 CFR Part 2.1093

Test Result...... Pass

Chuiwang Zhang, Test Engineer

Chris You, Senior Engineer

Approved by.....: 2023.09.20

Yang Fan, Manager

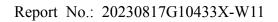
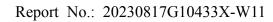




Table of Contents

1. GENERAL INFORMATION	5
1.1. EUT Description	5
1.2. EUT Description	6
1.3. Laboratory Facilities	6
1.4. Laboratory Location	6
2. TECHNICAL REQUIREMENTS SPECIFICATION IN CFR TITLE 47 PART 2.1093	7
2.1. Evaluation method	7
2.2. Evaluation Results	7
2.3 Conclusion	7





Change History					
Issue Date Reason for change		Reason for change			
1.0	2023.09.20	First edition			



Report No.: 20230817G10433X-W11

1. GENERAL INFORMATION

1.1. EUT Description

Product Name	Mobile Data terminal	
Device Type	Portable Device	
EUT supports Radios application	NFC	
Frequency Range	13.553~13.567MHz	
Modulation Type	ASK	
Antenna gain	0 dBi	
Antenna Type	Internal Antenna	

Note 1: The information of antenna gain and cable loss is provided by the manufacturer and our lab is not responsible for the accuracy of the antenna gain and cable loss information.

Note 2: For model differences, the electrical circuit design, layout, components used and internal wiring, with only difference in model name.



Report No.: 20230817G10433X-W11

1.2. EUT Description

EUT has been tested according to the following standards.

No.	Identity	Document Title		
1	47 CFR Part 1	Practice and Procedure		
2	2 47 CFR Part 2 Frequency Allocations and Radio Treaty N Rules and Regulations			
3	KDB 447498 D01 General RF Exposure Guidance v06	RF Exposure Procedures and Equipment Authorization Policies for Mobile and Portable Devices		

1.3. Laboratory Facilities

FCC-Registration No.: 406086

CCIC Southern Testing Co., Ltd EMC Laboratory has been registered and fully described in a report filed with the FCC (Federal Communications Commission). The acceptance letter from the FCC is maintained in our files. Designation Number: CN1283, valid time is until Sep. 30th, 2023.

ISED Registration: 11185A

CCIC Southern Testing Co., Ltd. EMC Laboratory has been registered by Certification and Engineering Bureau of Industry Canada for the performance of radiated measurements with Registration No. 11185A on Aug. 04, 2016, valid time is until Sep. 30th, 2023.

CAB number: CN0064

A2LA Code: 5721.01

CCIC-SET is a third party testing organization accredited by A2LA according to ISO/IEC 17025. The accreditation certificate number is 5721.01.

1.4. Laboratory Location

Company Name:	CCIC Southern Testing Co., Ltd.		
Address:	Electronic Testing Building, No. 43 Shahe Road, Xili Street, Nanshan		
	District, Shenzhen, Guangdong, China		



Report No.: 20230817G10433X-W11

2. Technical Requirements Specification in CFR Title 47 Part 2.1093

2.1. Evaluation method

According to KDB 447498 D01 General RF Exposure Guidance v06, clause 4.3. General SAR test exclusion guidance:

- c) For frequencies below 100 MHz, the following may be considered for SAR test exclusion (also illustrated in Appendix C):
 - 1) For test separation distances > 50 mm and < 200 mm, the power threshold at the corresponding test separation distance at 100 MHz in step b) is multiplied by $[1 + \log(100/f_{\text{(MHz)}})]$
 - 2) For test separation distances \leq 50 mm, the power threshold determined by the equation in c) 1) for 50 mm and 100 MHz is multiplied by $\frac{1}{2}$
 - 3) SAR measurement procedures are not established below 100 MHz.

2.2. Evaluation Results

Frequency	Field strength	Radiated Power	Conducted power	Exclusion Threshold
(MHz)	$(dB\mu V/m@3m)$	(EIRP)(mW)	(mW)	Level(mW)
13.56	9.58	0	0	443

Notes:

Conducted power = Radiated Power (EIRP) - Antenna Gain.

 $EIRP[dBm] = E[dB\mu V/m] - 95.2 = 9.58dB\mu V/m - 95.2 = -85.62dBm \approx 0mW.$

Exclusion Threshold Level = $[474]*(1+\log(100/f_{(MHz)}))]/2 = 433$ mW.

2.3. Conclusion

Since the source-based time-averaging conducted output power is well below the SAR low threshold level, so the EUT is considered to comply with SAR requirement without testing.

** END OF REPORT **