
**EUT Position: X-axis** 




**EUT Position: Y-axis** 




**EUT Position: Z-axis** 




## Test Setup Photo of Radiated Measurement $(0.009 \sim 30 MHz)$




# Test Setup Photo of Radiated Measurement (below 1000MHz)



## Test Setup Photo of Radiated Measurement (Above 1GHz)



## **Test Setup Photo for AC Conducted Emissions**





### **Test Setup Photo for AC Conducted Emissions**

