
## **EXHIBIT D - TEST SETUP PHOTOGRAPHS**

Test Mode: Downloading:


**Conducted Emission - Front View** 



Conducted Emission – Side View



Test Mode: Charging: Adapter1 &battery 1
Conducted Emission - Front View




 $Conducted\ Emission-Side\ View$ 



Test Mode: Charging: Adapter2&battery 1


## **Conducted Emission - Front View**



**Conducted Emission – Side View** 



Test Mode: Charging: Adapter1 &battery 2
Conducted Emission - Front View




 $Conducted\ Emission-Side\ View$ 



Test Mode: Charging: Adapter#2- Battery2

**Conducted Emission - Front View** 




**Conducted Emission – Side View** 




## Test Mode: Downloading: Radiated Emission View- Front (Below 1GHz)



Radiated Emission View- Back (Below 1GHz)



**Radiated Emission View-Front (Above 1GHz)** 



Radiated Emission View-Back (Above 1GHz)



Test Mode: Charging- Adapter 1 & Battery 1

Radiated Emission View –Front (Below 1GHz)



Radiated Emission View -Back (Below 1GHz)



Test Mode: Charging- Adapter 2 & Battery 2

Radiated Emission View –Front (Below 1GHz)



Radiated Emission View -Back (Below 1GHz)

