

ANNEX A: Test Setup



Picture 1: Left Hand Touch Cheek Position



Picture 2: Left Hand Tilt 15 Degree Position






Picture 3: Right Hand Touch Cheek Position



Picture 4: Right Hand Tilt 15 Degree Position






Picture 5: Back Side, the distance from handset to the bottom of the Phantom is 15mm




Picture 6: Front Side, the distance from handset to the bottom of the Phantom is 15mm






Picture 7: Back Side, the distance from handset to the bottom of the Phantom is 10mm




Picture 8: Front Side, the distance from handset to the bottom of the Phantom is 10mm






Picture 9: Left Side, the distance from handset to the bottom of the Phantom is 10mm




Picture 10: Right Side, the distance from handset to the bottom of the Phantom is 10mm





Picture 11: Top Side, the distance from handset to the bottom of the Phantom is 10mm



Picture 12: Bottom Edge, the distance from handset to the bottom of the Phantom is 10mm