

#### PHOTOGRAPHS OF THE TEST CONFIGURATION

#### **FOR WLAN FUNCTION**


CONDUCTED EMISSION TEST (TEST MODE A)








## CONDUCTED EMISSION TEST (TEST MODE B)









#### RADIATED EMISSION TEST (TEST MODE A)








## RADIATED EMISSION TEST (TEST MODE B)









#### FOR BLUETOOTH FUNCTION


CONDUCTED EMISSION TEST (TEST MODE A)








## CONDUCTED EMISSION TEST (TEST MODE B)








## RADIATED EMISSION TEST (TEST MODE A)







# RADIATED EMISSION TEST (TEST MODE B)

