

If You're Having Trouble, We're Here to Help!



Call us 24/7 at 1-855-292-4087
E-mail us at alsupport@sakar.com or visit us at alteclansing.com

REGISTER YOUR PRODUCT

To receive news, exclusive deals, OTA or firmware updates, warranty information and more please register your product at

alteclansingsupport.com





WELCOME



Thank you for purchasing an Altec Lansing product. Download our App to unlock all the features our products have to offer!







follow us @alteclansingofficial



@alteclansing



follow us @alteclansingofficial

12 Month Limited Warranty

All Altec Lansing products come with 12 month limited warranty from the date of its original purchase

24 Hour Customer Support

We love our customers, and we care about your experience with Altec Lansing. If you need assistance, please call us at 1.855.292.4087 or e-mail alsupport@sakar.com

www alteclansing com



HYDRAMINI2.0 Everythingproof® Wireless Speaker













INTHEBOX

- 1 HydraMini2.0 Everythingproof® Wireless Speaker
- 1 USB-C Charging Cable
- 1 Carabiner Clip
- 1 Mount
- 1 Quick Start Guide







HydraMini2.0 Everythingproof Wireless Speaker

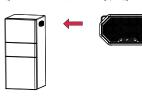


USB-C Charging Cable

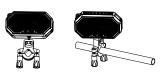


Carabiner Clip

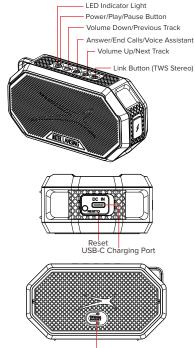
The speaker has a strong magnet on the back for mounting to ferromagnetic metal surfaces such as on a fridge, ATV, golf cart etc.



There is also a % threaded mounting insert on the bottom for standard mounts. See website for details.

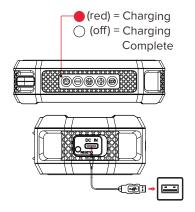


A CLOSER LOOK



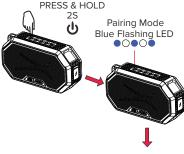
Magnet for mounting to suitable metal surface

CHARGING



- 1. To charge the speaker, insert the USB-C end of the supplied USB-A C cable into the charging port on the right side.
- 2. Insert the USB-A end of the supplied cable into a suitable USB-A charging port.
- When charging the indicator LED will be red. When fully charged the LED will turn off.

BLUETOOTH PAIRING



Bluetooth Connection:

Go to the Bluetooth page in the settings app on your phone. Make sure Bluetooth is ON before connecting to the available device 'AL HydraMini 2.0'.



Paired Blue Solid LED

Once paired the speaker will automatically reconnect to any nearby paired devices the next time it is turned on.

To disconnect a currently paired device and connect another simply either forget the speaker in your Bluetooth Settings, turn off Bluetooth on the connected phone/tablet or press and hold the #b button on the speaker for 5S.

This will cause the speaker to drop the connection and go to pairing mode.

SPEAKER CONTROLS

Controlling Music

SHORT PRESS

- ♣ Volume Up
- Volume Down
- **也** Play/Pause
- Answer & End Call

PRESS & HOLD 2S

- **心** ON/OFF
- ◆ Next Track
- Previous Track
- Reject Incoming Call



6. MORE CONTROLS

True Wireless Stereo Pairing

Turn on the first speaker and connect it to your Bluetooth compatible device as normal.



Turn on the second speaker and short press the Link button on that speaker.



Press and hold the Link button for 3S on the first speaker. The first will now connect to the second so they play in sync as a stereo pair. The LEDs will go solid green.

To end TWS press and hold the power button on either speaker for 3S.



Voice Assistant

Short press the \P button to activate Voice Assistant on the connected phone/tablet.

Reset

A Reset will erase all settings. To perform a Reset, press & hold the 🍨 button for 10 seconds. The speaker will reset and power off.

SAFETY PRECAUTIONS



When using your earphones, basic safety precautions should always be followed including:

- 1. READ ALL INSTRUCTIONS BEFORE USING YOUR EARPHONES AND CHARGING CASE.
- 2. Do not use the product near water. Do not put on wet surfaces.
- 3. Only clean using a clean cloth.
- Do not allow children to play with this product. This product contains small pieces that can be a choking hazard. Parental supervision is advised.
- 5. Do not expose this product to excessive heat or fire.
- 6. Do not expose this product to temperatures above 100°F. Keep out of direct sunlight.
- 7. Do not attempt to repair this product yourself. Contact a qualified service center if the product is in need of service.
- 8. Do not drop, crush, or expose this product to excessive physical force.
- 9. This product is not intended for commercial use.
- 10. When charging, keep all charging cables well ventilated. Do not keep your charging cable in contact with flammable materials such as bedding, linens or synthetic fabrics.

Maintenance and Care

- -Use a soft cloth or paper towel to clean your earphones. Never use any harsh chemicals or detergents for cleaning. Make sure your earphones are dry before charging.
- -When your earphones are not in use, they should be stored in a cool, dry place.
- -Never tug or yank on a cable while it is connected to your charging case. Connect and disconnect cables as carefully as possible.
- Never expose your earphones to high temperatures, extreme cold.
 Please recycle or dispose of your earphones properly based on the laws and rules of your municipality. Contact local recycling facilities and/or the manufacturer of your earphones for further information.

В.

SPECIFICATIONS

Power input: 5V 0.5A
Battery Type: Lithium Polymer Battery
Play Time: Approximately 12 Hours
(At 50% Volume position)

WARNING!

Sealing flap must be fully closed to maintain waterproof rating.

FCC STATEMENT

FCC Statement

This equipment complies with Part 15 of the FCC Rules.

Operation is subject to the following two conditions:

(1) This device may not cause harmful interference and

(2) This device must accept any interference received, Including interference that may cause undesired operation.

This equipment has been tested and found to comply with the limits for a Class B digital device pursuant to part 15 of the FCC rules. These limits are designed to provide reasonable protection against harmful interference in a residential installation. This equipment generates, uses and can radiate radio frequency energy and, if not installed and used in accordance with the instructions, may cause harmful interference to addio computing ations.

However, there is no guarantee that interference will not occur in a particular installation. If this equipment does cause harmful interference to radio or television reception, which can be determined by turning the equipment o— and on, the user is encouraged to try to correct the interference by one or more of the following measures:

- -Reorient or relocate the receiving antenna.
- -Increase the separation between the equipment and receiver -Connect the equipment into an outlet on a circuit di—erent from that to which the receiver is connected.
- -Consult the dealer or an experienced radio/TV technician for help.

FCC Radiation Exposure Statement:

The device has been evaluated to meet general RF exposure requirement,

Warning

To assure continued compliance any changes or modifications not expressly approved by the party Responsible for compliance could void the user's authority to operate this equipment.

Having trouble? We're here to help!

Call us 24/7 at 1-855-292-4087 Email us at alsupport@sakar.com or visit us at alteclansing.com

Keep manual and all relevant information for future reference.

10.WARRANTY

This warranty covers the original consumer purchaser only and is not transferable.

This warranty covers products that fail to function properly UNDER NORMAL USAGE, due to defects in material or workmanship. Your product will be repaired or replaced at no charge for parts or labor for a period of one year.

What Is Not Covered by Warranty:

Damages or malfunctions not resulting from defects in material or workmanship and damages or malfunctions from other than normal use, including but limited to, repair by unauthorized parties, tampering, modification or accident.

To Obtain Warranty Service and Troubleshooting Information: Call 1-855-292-4087, email alsupport@sakar.com, or visit our website at www.alteclansing.com.

To receive Warranty service along with the name and address of an authorized product service center, the original consumer purchaser must contact us for problem determination and service procedures. Proof of purchase in the form of a bill of sale or receipted invoice, evidencing that the Product is within the applicable Warranty period(s), MUST be presented in order to obtain the requested service. It is your responsibility to properly package and send any defective products along with a dated copy of proof of purchase, a written explanation of the problem, and a valid return address to the authorized service center at your expense. Do not include any other items or accessories with the defective product. Any products received by the authorized service center that are not covered by warranty will be returned unreapierd.

NO WARRANTIES, WHETHER EXPRESS OR IMPLIED, INCLUDING, BUT NOT LIMITED TO, ANY IMPLIED WARRANTIES OF MERCHANTABILITY OR FITNESS FOR A PARTICULAR PURPOSE, OTHER THAN THOSE EXPRESSLY DESCRIBED ABOVE SHALL APPLY DISTRIBUTOR FURTHER DISCLAIMS ALL WARRANTIES AFTER THE EXPRESS WARRANTY PERIOD STATED ABOVE. NO OTHER EXPRESS WARRANTY OR GUARANTY GIVEN BY ANY PERSON, FIRM OR ENTITY WITH RESPECT TO THE PRODUCT SHALL BE BINDING ON DISTRIBUTOR, REPAIR, REPLACEMENT, OR REFUND OF THE ORIGINAL PURCHASE PRICE - AT DISTRIBUTOR'S SOLE DISCRETION -ARE THE EXCLUSIVE REMEDIES OF THE CONSUMER. IN NO EVENT WILL DISTRIBUTOR. ITS MANUFACTURERS, OR SAKAR INT. BE LIABLE FOR ANY INCIDENTAL. DIRECT, INDIRECT, SPECIAL, PUNITIVE OR CONSEQUENTIAL DAMAGES (SUCH AS BUT NOT LIMITED TO DAMAGES FOR LOSS OF PROFITS.) BUSINESS, SAVINGS, DATA OR RECORDS) CAUSED BY THE USE, MISUSE OR INABILITY TO USE THE PRODUCT, EXCEPT AS STATED HEREIN, NO OTHER WARRANTIES SHALL APPLY, NOTWITHSTANDING THE FOREGOING. CONSUMER'S RECOVERY AGAINST DISTRIBUTOR SHALL NOT EXCEED THE PURCHASE PRICE OF THE PRODUCT SOLD BY DISTRIBUTOR, THIS WARRANTY SHALL NOT EXTEND TO ANYONE OTHER THAN THE ORIGINAL CONSUMER WHO PURCHASED THE PRODUCT AND IS NOT TRANSFERABLE.

Some countries, states or provinces do not allow the exclusion or limitation of incidental or consequential demandage or allow limitations on varranties, so limitation or exclusions may not apply to you. This warranty gives you specific legal rights, and you may have other rights that vary from state to state or province to province to province to contact your authorized retailer to determine if another warranty applies. This product is manufactured, distributed and sold by SAKAR international, inc. All other trademarks are the property of the respective owner, who has not sponsored, endorsoproved, endorsoproved,

JUST LISTEN.

Altec Lansing 195 Carter Drive Edison, NJ 08817

The Bluetooth* word mark and logos are registered trademarks owned by the Bluetooth SIG, Inc. and use of such marks by AL Infinity, LLC is under license. Other trademarks and trade names are those of their respective owners.