

Figure 8: MiHubXR-R battery & PWR Supply compartment (in radio unit)



Figure 9: MiHubXR-R Radio unit main board




Figure 10: MiHubXR-R closeup of radio & GPS areas




Figure 11: MiHubXR-R 915 MHz Radio close-up (no shield) top



Figure 12: MiHubXR-R 915MHz Radio close-up bottom




Figure 13: MiHubXR-R Pre-approved Cellular module closeup bottom



Figure 14: MiHubXR-R bottom of main board



Figure 15: MiHubXR-R Radio module close-up bottom



Figure 16: MiHubXR-R Power Amplifier



Figure 17: MiHubXR-R Radio Filter Assembly



Figure 18: MiHubXR-R Radio Low Pass Filter in PA housing