

ANNEX B TEST SETUP PHOTOS

1 Radiated Test Photo


Below 30MHz








Close-up




Above 1GHz





<section-header>

2 Conducted Test Photo





3 Conducted Emission

Conducted Emission Test 1



Conducted Emission Test 2

