


TEST SETUP PHOTOS

EUT was tested on a small PCB and as close to a stand-alone configuration as possible with the additional antenna. Emissions were investigated both with and without the case to ensure it did not affect results.



Shown with case

TEST SETUP PHOTOS




Shown without case


TEST SETUP PHOTOS



TEST SETUP PHOTOS



TEST SETUP PHOTOS



Conducted RF power