

Appendix IV EUT Internal Photographs

Photo 6 Internal of EUT



Photo 7 Internal of PCB





Photo 8 Interanl of PCB




Photo 9 Appearance of EUT






Photo 10 Appearance of PCB



Photo 11 Appearance of PCB






Photo 12 Appearance of PCB



Photo 13 Appearance of PCB






Photo 14 Appearance of PCB




Photo 15 Appearance of PCB






Photo 16 Appearance of PCB



Photo 16 Appearance of Adapter

