

Page: 1 of 93

ELECTROMAGNETIC EMISSIONS COMPLIANCE REPORT





Applicant: Raytac Corporation

5F., No.3, Jiankang Road, Zhonghe District, New Taipei City

23586, Taiwan

Product Name: Bluetooth Module

Brand Name: Raytac Corporation

Model No.: MDBT53V, MDBT53V-P

Model Difference: Antenna type & appearance between two models are different.

E2/2021/A0088 Report Number: **FCC ID** SH6MDBT53V

IC: 8017A-MDBT53V

Issue Date: November 11, 2021

Date of Test: October 14, 2021 ~ October 29, 2021

Date of EUT Received: October 7, 2021

We hereby certify that:

The above equipment was tested by SGS Taiwan Ltd. Central RF Lab The test data, data evaluation, test procedures, and equipment configurations shown in this report were made in accordance with the procedures given in ANSI C63.10:2013 and the energy emitted by the sample EUT comply with FCC rule part §15.247, ISED RSS-247.

The results of this report relate only to the sample identified in this report.

Unless otherwise stated the results shown in this test report refer only to the sample(s) tested and such sample(s) are retained for 90 days only.

除非另有說明,此報告結果僅對測試之樣品負責,同時此樣品僅保留90天。本報告未經本公司書面許可,不可部份複製

This document is issued by the Company subject to its General Conditions of Service printed overleaf, available on request or accessible at http://www.sgs.com.tw/Terms-and-Conditions and for electronic format documents, subject to Terms and Conditions for Electronic Documents at http://www.sgs.com.tw/Terms-and-Conditions. Attention is drawn to the limitation of liability, indemnification and jurisdiction issues defined therein. Any holder of this document is advised that information contained hereon reflects the Company's findings at the time of its intervention only and within the limits of Client's instructions, if any. The Company's sole responsibility is to its Client and this document does not exonerate parties to a transaction from exercising all their rights and obligations under the transaction documents. This document cannot be reproduced except in full, without prior written approval of the Company. Any unauthorized alteration, forgery or falsification of the content or appearance of this document is unloawfull and offenders may be prosecuted to the fullest extent of the law. of the content or appearance of this document is unlawful and offenders may be prosecuted to the fullest extent of the law.

台灣檢驗科技股份有限公司



Page: 2 of 93

Revision History						
Report Number	Report Number Revision Description Issue Date Revised By					
E2/2021/A0088 00 Original. November 11, 2021 Ariel Chang						

Note:

1. Variant information of model numbers is provided by the applicant, test results of this report are applicable to the sample EUT(s) received.

Unless otherwise stated the results shown in this test report refer only to the sample(s) tested and such sample(s) are retained for 90 days only. 除非另有說明,此報告結果僅對測試之樣品負責,同時此樣品僅保留90天。本報告未經本公司書面許可,不可部份複製。

This document is issued by the Company subject to its General Conditions of Service printed overleaf, available on request or accessible at http://www.sgs.com.tw/Terms-and-Conditions and for electronic format documents, subject to Terms and Conditions for Electronic Documents at http://www.sgs.com.tw/Terms-and-Conditions. Attention is drawn to the limitation of liability, indemnification and jurisdiction issues defined therein. Any holder of this document is advised that information contained hereon reflects the Company's findings at the time of its intervention only and within the limits of Client's instructions, if any. The Company's sole responsibility is to its Client and this document does not exonerate parties to a transaction from exercising all their rights and obligations under the transaction documents. This document cannot be reproduced except in full, without prior written approval of the Company. Any unauthorized alteration, forgery or falsification of the content or appearance of this document is unlawful and offenders may be prosecuted to the fullest extent of the law.

**PROTECT TRANSACTOR TO THE PROTECT OF THE PROTECT OF



Page: 3 of 93

Table of Contents

1	GENERAL INFORMATION	4
2	SYSTEM TEST CONFIGURATION	6
3	SUMMARY OF TEST RESULTS	9
4	DESCRIPTION OF TEST MODES	10
5	MEASUREMENT UNCERTAINTY	12
6	CONDUCTED EMISSION TEST	13
7	PEAK OUTPUT POWER MEASUREMENT	19
8	EMISSION BANDWIDTH MEASUREMENT	25
9	CONDUCTED BAND EDGES AND SPURIOUS EMISSION MEASUREMENT	30
10	RADIATED BANDEDGE AND SPURIOUS EMISSION MEASUREMENT	36
11	POWER SPECTRAL DENSITY	89
12	ANTENNA REQUIREMENT	aз



Page: 4 of 93

GENERAL INFORMATION 1

1.1 **Product Description**

Product Name:	Bluetooth Module
Brand Name:	Raytac Corporation
Model No.:	MDBT53V, MDBT53V-P
Model Difference:	Antenna type & appearance between two models are different.
Hardware Version:	1
Firmware Version:	1
EUT Series No.:	Conducted: PJ219155009 Radiated: PJ219155008
Power Supply:	3.3Vdc

1.2 **RF Specification**

Radio Technology:	BLE
Frequency Range:	2402 – 2480MHz
Channel number:	40 channels
Modulation type:	GFSK
Transmit Power:	BLE 1M: 3.30 dBm BLE 2M: 3.23 dBm

1.3 Antenna Designation

Antenna Type	Supplier	Antenna Part No.	Freq. (MHz)	Peak Antenna Gain (dBi)
Chip	Povitoo	MDBT53V	2402~2480	-1.35
PCB	Raytac	MDBT53V-P	2402~2400	-2.26

Note:

1. Antenna information is provided by the applicant.

Unless otherwise stated the results shown in this test report refer only to the sample(s) tested and such sample(s) are retained for 90 days only. 除非另有說明,此報告結果僅對測試之樣品負責,同時此樣品僅保留90天。本報告未經本公司書面許可,不可部份複製。

This document is issued by the Company subject to its General Conditions of Service printed overleaf, available on request or accessible at http://www.sgs.com.tw/Terms-and-Conditions and for electronic format documents, subject to Terms and Conditions for Electronic Documents at http://www.sgs.com.tw/Terms-and-Conditions. Attention is drawn to the limitation of liability, indemnification and jurisdiction issues defined therein. Any holder of this document is advised that information contained hereon reflects the Company's findings at the time of its intervention only and within the limits of Client's instructions, if any. The Company's sole responsibility is to its Client and this document does not exonerate parties to a transaction from exercising all their rights and obligations under the transaction documents. This document cannot be reproduced except in full, without prior written approval of the Company. Any unauthorized alteration, forgery or falsification of the content or appearance of this document is unlawful and offenders may be prosecuted to the fullest extent of the law.

**PROTECT TRANSACTOR TO THE PROTECT OF THE PROTECT OF



Page: 5 of 93

1.4 Test Methodology of Applied Standards

FCC Part 15, Subpart C §15.247 FCC KDB 558074 D01 15.247 Meas Guidance v05r02 RSS-247 issue 2 Feb. 2017 RSS-Gen, Issue 5 (Amendment 2, February 2021) ANSI C63.10:2013

1.5 Test Facility

Laboratory	Test Site Address	Test Site Name	FCC Designa- tion number	IC CAB identifier
		SAC 1		
		SAC 3		
		Conduction 1		
	No.134, Wu Kung Road, New Taipei	Conducted 1		
	Industrial Park, Wuku District, New	Conducted 2	TW0027	TW3702
	Taipei City, Taiwan.	Conducted 3		
		Conducted 4		
		Conducted 5		
SGS Taiwan Ltd.		Conducted 6		
Central RF Lab.		Conduction C	- - -	
(TAF code 3702)		SAC C		
(1A1 Code 3702)		SAC D		
		SAC G		
	No 2 Koji 1et Pd. Cujeben District	Conducted A		
	No.2, Keji 1st Rd., Guishan District, Taoyuan City, Taiwan 333	Conducted B	TW0028	
	Tauyuan Gity, Taiwan 333	Conducted C]	
		Conducted D		
		Conducted E]	
		Conducted F]	
		Conducted G		

Note: Test site name is remarked on the equipment list in each section of this report as an indication where measurements occurred in specific test site and address.

1.6 Special Accessories

There are no special accessories used while test was conducted.

1.7 Equipment Modifications

There was no modification incorporated into the EUT.

Unless otherwise stated the results shown in this test report refer only to the sample(s) tested and such sample(s) are retained for 90 days only. 除非另有說明,此報告結果僅對測試之樣品負責,同時此樣品僅保留90天。本報告未經本公司書面許可,不可部份複製

This document is issued by the Company subject to its General Conditions of Service printed overleaf, available on request or accessible at http://www.sgs.com.tw/Terms-and-Conditions and for electronic format documents, subject to Terms and Conditions for Electronic Documents at http://www.sgs.com.tw/Terms-and-Conditions. Attention is drawn to the limitation of liability, indemnification and jurisdiction issues defined therein. Any holder of this document is advised that information contained hereon reflects the Company's findings at the time of its intervention only and within the limits of Client's instructions, if any. The Company's sole responsibility to its Client and this document does not exonerate parties to a transaction from exercising all their rights and obligations under the transaction documents. This document cannot be reproduced except in full, without prior written approval of the Company. Any unauthorized alteration, forgery or falsification of the content or appearance of this document is unlawful and offenders may be prosecuted to the fullest extent of the law.

**Second of the Company and the content or appearance of this document is unlawful and offenders may be prosecuted to the fullest extent of the law.

**Second of the Company and the content or appearance of this document is unlawful and offenders may be prosecuted to the fullest extent of the law.

**Second of the Company and the content or appearance of this document is unlawful and offenders may be prosecuted to the fullest extent of the law.

**Second of the Company and the content or appearance of this document is unlawful and offenders may be prosecuted to the fullest extent of the law.

Second of the Company and the content or appearance of this document.

The Company and the content or appearance of this document.

The Company and the content or appearance of the content or appearance of this document.



Page: 6 of 93

SYSTEM TEST CONFIGURATION

2.1 EUT Configuration

The EUT configuration for testing is installed on RF field strength measurement to meet the Commissions requirement and operating in a manner which intends to maximize its emission characteristics in a continuous normal application.

2.2 EUT Exercise

An engineering test mode (software/firmware) that applicant provided was utilized to manipulate the EUT into transmit, selection of the test channel, and modulation scheme.

2.3 Test Procedure

2.3.1 **Conducted Emissions**

The EUT is a placed on a table which is 0.8 m above ground plane. Conducted emissions from the EUT measured in the frequency range between 0.15 MHz and 30MHz. The CISPR Quasi-Peak and Average detector mode is employed. The two LISNs provide 50uH/50 ohm of coupling impedance for the measuring instrument. Both lines of the power mains connected to the EUT were checked for maximum conducted interference.

2.3.2 Conducted Test (RF)

The active antenna port of the unlicensed wireless device is connected to the spectrum analyzer with attenuator to protect the instrumentation. If a second antenna port is available, it is tested at one operating frequency, with other port(s) appropriately terminated, to verify it has similar output characteristics as the fully tested port.

2.3.3 **Radiated Emissions**

The EUT is a placed on a turn table. For emissions testing at or below 1 GHz, the table height shall be 0.8 m above the reference ground plane. For emission measurements above 1 GHz, the table height shall be 1.5 m. The turn table shall rotate 360 degrees to determine the position of maximum emission level. EUT is set 3m away from the receiving antenna which varied from 1m to 4m to find out the highest emission. And also, each emission was to be maximized by changing the polarization of receiving antenna both horizontal and vertical. In order to find out the max, emission, the relative positions of this transmitter (EUT) was rotated through three orthogonal axes and measurement procedures for electric field radiated emissions above 1 GHz the EUT measurement is to be made "while keeping the antenna in the 'cone of radiation' from that area and pointed at the area both in azimuth and elevation, with polarization oriented for maximum response." is still within the 3dB illumination BW of the measurement antenna.

Unless otherwise stated the results shown in this test report refer only to the sample(s) tested and such sample(s) are retained for 90 days only.

除非另有說明,此報告結果僅對測試之樣品負責,同時此樣品僅保留90天。本報告未經本公司書面許可,不可部份複製

This document is issued by the Company subject to its General Conditions of Service printed overleaf, available on request or accessible at http://www.sgs.com.tw/Terms-and-Conditions and for electronic format documents, subject to Terms and Conditions for Electronic Documents at http://www.sgs.com.tw/Terms-and-Conditions Attention is drawn to the limitation of liability, indemelectronic format documents, subject to Terris and Conditions for Electronic Bodaments at <u>Interrormation Contains and Conditions of the Company's findings at the time of its intervention only and within the limits of Client's instructions, if any. The Company's sole responsibility is to its Client and this document does not exonerate parties to a transaction from exercising all their rights and obligations under the transaction documents. This document cannot be reproduced except in full, without prior written approval of the Company. Any unauthorized alteration, forgery or falsification</u> of the content or appearance of this document is unlawful and offenders may be prosecuted to the fullest extent of the law.

No.134,Wu Kung Road, New Taipei Industrial Park, Wuku District, New Taipei City, Taiwan/新北市五股區新北產業園區五工路 134 號 t (886-2) 2299-3279 f (886-2) 2298-0488 www.sgs.com.tw



Page: 7 of 93

2.4 **Measurement Results Explanation Example**

2.4.1 Radiated Emission Test Sites For Measurements From 9 kHz To 30 MHz

Radiated emission below 30MHz is measured in a 9m*6m*6m semi-anechoic chamber, the measurements correspond to those obtained at an open-field test site.

There is a comparison data of both open-field test site and semi-Anechoic chamber, and the result came out very similar.

2.4.2 For all conducted test items:

The offset level is set in the spectrum analyzer to compensate the RF cable loss and attenuation factor between EUT conducted port and spectrum analyzer. With the offset compensation, the spectrum analyzer reading level is exactly EUT RF output level.

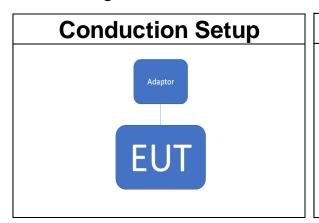
Unless otherwise stated the results shown in this test report refer only to the sample(s) tested and such sample(s) are retained for 90 days only. 除非另有說明,此報告結果僅對測試之樣品負責,同時此樣品僅保留90天。本報告未經本公司書面許可,不可部份複製

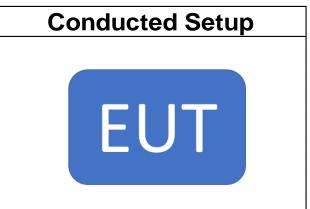
This document is issued by the Company subject to its General Conditions of Service printed overleaf, available on request or accessible at http://www.sgs.com.tw/Terms-and-Conditions and for electronic format documents, subject to Terms and Conditions for Electronic Documents at http://www.sgs.com.tw/Terms-and-Conditions Attention is drawn to the limitation of liability, indemelectronic format documents, subject to Terris and Conditions for Electronic Bodaments at <u>Interrormation Contains and Conditions of the Company's findings at the time of its intervention only and within the limits of Client's instructions, if any. The Company's sole responsibility is to its Client and this document does not exonerate parties to a transaction from exercising all their rights and obligations under the transaction documents. This document cannot be reproduced except in full, without prior written approval of the Company. Any unauthorized alteration, forgery or falsification</u> of the content or appearance of this document is unlawful and offenders may be prosecuted to the fullest extent of the law.

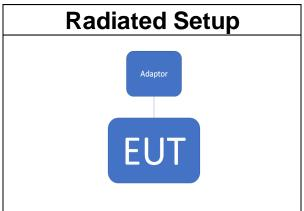


Page: 8 of 93

Test Configuration







2.6 Control Unit(s)

AC Power-Line Conducted Emission Test Site: Conduction C						
EQUIPMENT TYPE MFR MODEL NUMBER SERIAL NUMBER LAST CAL. CAL I					CAL DUE.	
Adapter	Sony	AC-0400-TW	3504600	N.C.R	N.C.R	
USB A to Mini B Cable	BLACK BOX	USB06-0006	N/A	N.C.R	N.C.R	

Conducted Emission Test Site: Conducted G						
EQUIPMI	EQUIPMENT TYPE MFR MODEL SERIAL LAST CAL. CAL DUE.					
	o Mini B ble	BLACK BOX	USB06- 0006	N/A	N.C.R	N.C.R

Radiated Emission Test Site: SAC C								
EQUIPMENT TYPE MFR MODEL SERIAL LAST CAL. CAL DUE.								
USB A to Mini B Cable	BLACK BOX	USB06-0006	N/A	N.C.R	N.C.R			
Adapter								

Unless otherwise stated the results shown in this test report refer only to the sample(s) tested and such sample(s) are retained for 90 days only.

除非另有說明,此報告結果僅對測試之樣品負責,同時此樣品僅保留90天。本報告未經本公司書面許可,不可部份複製。

This document is issued by the Company subject to its General Conditions of Service printed overleaf, available on request or accessible at http://www.sgs.com.tw/Terms-and-Conditions and for electronic format documents, subject to Terms and Conditions for Electronic Documents at http://www.sgs.com.tw/Terms-and-Conditions. Attention is drawn to the limitation of liability, indemnification and jurisdiction issues defined therein. Any holder of this document is advised that information contained hereon reflects the Company's findings at the time of its intervention only and within the limits of Client's instructions, if any. The Company's sole responsibility is to its Client and this document does not exonerate parties to a transaction from exercising all their rights and obligations under the transaction documents. This document cannot be reproduced except in full, without prior written approval of the Company. Any unauthorized alteration, forgery or falsification of the content or appearance of this document is unlawful and offenders may be prosecuted to the fullest extent of the law.

**PROTECT TRANSACTOR TO THE PROTECT OF THE PROTECT OF

台灣檢驗科技股份有限公司



Page: 9 of 93

SUMMARY OF TEST RESULTS

FCC Rules	ISED Rules	Description Of Test	Result
§15.207(a)	RSS-Gen §8.8	AC Power Line Conducted Emission	Compliant
§15.247(b) (3)	RSS-247 §5.4 d	Peak Output Power	Compliant
§15.247(a)(2)	RSS-247 §5.2 a RSS-Gen §6.7	Emission Bandwidth	Compliant
§15.247(d) §15.205 §15.209	RSS-247 §5.5 RSS-Gen §8.9 RSS-Gen §8.10	Radiated & Conducted Band Edge and Spurious Emission	Compliant
§15.247(e)	RSS-247 §5.2 b	Peak Power Density	Compliant
§15.203	N/A	Antenna Requirement	Compliant



Page: 10 of 93

DESCRIPTION OF TEST MODES

Operating Frequencies

_	=				
ITEM	FREQUENCY	ITEM	FREQUENCY	ITEM	FREQUENCY
1	2402 MHz	15	2430 MHz	29	2458 MHz
2	2404 MHz	16	2432 MHz	30	2460 MHz
3	2406 MHz	17	2434 MHz	31	2462 MHz
4	2408 MHz	18	2436 MHz	32	2464 MHz
5	2410 MHz	19	2438 MHz	33	2466 MHz
6	2412 MHz	20	2440 MHz	34	2468 MHz
7	2414 MHz	21	2442 MHz	35	2470 MHz
8	2416MHz	22	2444 MHz	36	2472 MHz
9	2418 MHz	23	2446 MHz	37	2474 MHz
10	2420 MHz	24	2448 MHz	38	2476 MHz
11	2422 MHz	25	2450 MHz	39	2478 MHz
12	2424 MHz	26	2452 MHz	40	2480 MHz
13	2426 MHz	27	2454 MHz		
14	2428 MHz	28	2456 MHz		

Unless otherwise stated the results shown in this test report refer only to the sample(s) tested and such sample(s) are retained for 90 days only. 除非另有說明,此報告結果僅對測試之樣品負責,同時此樣品僅保留90天。本報告未經本公司書面許可,不可部份複製。

除非另有說明,此報告結果僅對測試之樣品負責,同時此樣品僅保留切失。本報告未經本公司書面許可,不可部份複製。
This document is issued by the Company subject to its General Conditions of Service printed overleaf, available on request or accessible at http://www.sgs.com.tw/Terms-and-Conditions. Attention is drawn to the limitation of liability, indemnification and jurisdiction issues defined therein. Any holder of this document is advised that information contained hereon reflects the Company's findings at the time of its intervention only and within the limits of Client's instructions, if any. The Company's sole responsibility is to its Client and this document does not exonerate parties to a transaction from exercising all their rights and obligations under the transaction documents. This document cannot be reproduced except in full, without prior written approval of the Company. Any unauthorized alteration, forgery or falsification of the content or appearance of this document is unlawful and offenders may be prosecuted to the fullest extent of the law.

No.134,Wu Kung Road, New Taipei Industrial Park, Wuku District, New Taipei City, Taiwan/新北市五股區新北產業園區五工路 134 號 www.sgs.com.tw

台灣檢驗科技股份有限公司

t (886-2) 2299-3279 f (886-2) 2298-0488



Page: 11 of 93

4.2 The Worst Test Modes and Channel Details

- 1. The EUT has been tested under operating condition.
- 2. Test program used to control the EUT for staying in continuous transmitting and receiving mode is programmed.
- 3. The field strength of radiation emission was measured as EUT three orthogonal planes, E1 / E2 / H, are positioned to pre-scan the emission generating the highest one. The worst position is tested and recorded.

4. Investigation has been done on all the possible configurations for searching the worst case.

RADIATED EMISSION TEST (BELOW 1 GHz)						
MODE	AVAILABLE CHANNEL	TESTED CHANNEL	MODULATION	DATA RATE (Mbps)		
Bluetooth LE	0 to 39	20	GFSK	1		
Bluetooth LE	0 to 39	20	GFSK	2		
	RADIATED EN	MISSION TEST (ABOV	/E 1 GHz)			
MODE	DATA RATE (Mbps)					
Bluetooth LE	0 to 39	0,20,39	GFSK	1		
Bluetooth LE	0 to 39	0,20,39	GFSK	2		

Note: The field strength of radiation emission was measured as EUT stand-up position (H mode) and lie down position (E1, E2 mode) for channel Low, Mid and High, the worst case E2 position was reported.

CONDUCTED TEST							
MODE	AVAILABLE CHANNEL	TESTED CHANNEL	MODULATION	DATA RATE (Mbps)			
Bluetooth LE	0 to 39	0,20,39	GFSK	1			
Bluetooth LE	0 to 39	0,20,39	GFSK	2			

Unless otherwise stated the results shown in this test report refer only to the sample(s) tested and such sample(s) are retained for 90 days only.

除非另有說明,此報告結果僅對測試之樣品負責,同時此樣品僅保留90天。本報告未經本公司書面許可,不可部份複製

This document is issued by the Company subject to its General Conditions of Service printed overleaf, available on request or accessible at http://www.sgs.com.tw/Terms-and-Conditions and for electronic format documents, subject to Terms and Conditions for Electronic Documents at http://www.sgs.com.tw/Terms-and-Conditions Attention is drawn to the limitation of liability, indemelectronic format occuments, subject to Terms and Conditions. Attention is drawn to the limitation of liability, indem-nification and jurisdiction issues defined therein. Any holder of this document is advised that information contained hereon reflects the Company's findings at the time of its intervention only and within the limits of Client's instructions, if any. The Company's sole responsibility is to its Client and this document does not exonerate parties to a transaction from exercising all their rights and obligations under the transaction documents. This document cannot be reproduced except in full, without prior written approval of the Company. Any unauthorized alteration, forgery or falsification of the content or appearance of this document is unlawful and offenders may be prosecuted to the fullest extent of the law.



Page: 12 of 93

MEASUREMENT UNCERTAINTY

Test Items		ncertaint	:y
AC Power Line Conducted Emission	+/-	2.34	dB
Peak Output Power	+/-	1	dB
6dB Bandwidth & 99% Bandwidth	+/-	1.53	Hz
100 kHz Bandwidth Of Frequency Band Edges	+/-	1.69	dB
Peak Power Density	+/-	1.53	dB
Temperature	+/-	0.4	°C
Humidity	+/-	3.5	%
DC / AC Power Source	+/-	1	%

Radiated Spurious Emission Measurement Uncertainty					
	+/-	2.64	dB	9kHz~30MHz	
Polarization: Vertical	+/-	4.93	dB	30MHz - 1000MHz	
Polarization, vertical	+/-	4.81	dB	1GHz - 18GHz	
	+/-	4.52	dB	18GHz - 40GHz	
	+/-	2.64	dB	9kHz~30MHz	
Polarization: Horizontal	+/-	4.45	dB	30MHz - 1000MHz	
Folarization: Horizontal	+/-	4.81	dB	1GHz - 18GHz	
	+/-	4.52	dB	18GHz - 40GHz	

Note:

- 1. This uncertainty represents an expanded uncertainty expressed at approximately the 95% confidence level using a coverage factor of k=2.
- 2. The conformity assessment statement in this report is based solely on the test results, measurement uncertainty is excluded.

Unless otherwise stated the results shown in this test report refer only to the sample(s) tested and such sample(s) are retained for 90 days only. 除非另有說明,此報告結果僅對測試之樣品負責,同時此樣品僅保留90天。本報告未經本公司書面許可,不可部份複製

This document is issued by the Company subject to its General Conditions of Service printed overleaf, available on request or accessible at http://www.sgs.com.tw/Terms-and-Conditions and for electronic format documents, subject to Terms and Conditions for Electronic Documents at http://www.sgs.com.tw/Terms-and-Conditions. Attention is drawn to the limitation of liability, indemnification and jurisdiction issues defined therein. Any holder of this document is advised that information contained hereon reflects the Company's findings at the time of its intervention only and within the limits of Client's instructions, if any. The Company's sole responsibility to its Client and this document does not exonerate parties to a transaction from exercising all their rights and obligations under the transaction documents. This document cannot be reproduced except in full, without prior written approval of the Company. Any unauthorized alteration, forgery or falsification of the content or appearance of this document is unlawful and offenders may be prosecuted to the fullest extent of the law.

**Second of the Company and the content or appearance of this document is unlawful and offenders may be prosecuted to the fullest extent of the law.

**Second of the Company and the content or appearance of this document is unlawful and offenders may be prosecuted to the fullest extent of the law.

**Second of the Company and the content or appearance of this document is unlawful and offenders may be prosecuted to the fullest extent of the law.

**Second of the Company and the content or appearance of this document is unlawful and offenders may be prosecuted to the fullest extent of the law.

Second of the Company and the content or appearance of this document.

The Company and the content or appearance of this document.

The Company and the content or appearance of the content or appearance of this document.



Page: 13 of 93

CONDUCTED EMISSION TEST

6.1 Standard Applicable:

Frequency range within 150kHz to 30MHz shall not exceed the Limit table as below.

Fraguanay ranga	Limits (dBµV)			
Frequency range MHz	Quasi-peak	Average		
0.15 to 0.50	66 to 56	56 to 46		
0.50 to 5	56	46		
5 to 30	60	50		

Note

Measurement Equipment Used: 6.2

	AC Power-Line Conducted Emission Test Site: Conduction C								
EQUIPMENT TYPE	EQUIPMENT TYPE MFR		SERIAL NUMBER	LAST CAL.	CAL DUE.				
Test Software	audix	e3	Ver. 6.11- 20180419c	N.C.R	N.C.R				
LISN	SCHWARZBECK Mess- Elektronik	NSLK8127	973	03/25/2021	03/24/2022				
EMI Test Receiver	Test Receiver R&S ESCI		101342	04/28/2021	04/27/2022				
Coaxial Cable	Coaxial Cable EC Lab RF-HY-CAB-		RF-HY-CAB-250-01	03/27/2021	03/26/2022				
Pulse Limiter	EC Lab	VTSD 9561F-N	485	03/27/2021	03/26/2022				

6.3 EUT Setup:

- 1. The conducted emission tests were performed in the test site, using the setup in accordance with the ANSI C63.10:2013.
- 2. The AC/DC Power adaptor of EUT was plug-in LISN. The EUT was placed flushed with the rear of the table.
- 3. The LISN was connected with 120Vac/60Hz power source.

Unless otherwise stated the results shown in this test report refer only to the sample(s) tested and such sample(s) are retained for 90 days only.

除非另有說明,此報告結果僅對測試之樣品負責,同時此樣品僅保留90天。本報告未經本公司書面許可,不可部份複製

This document is issued by the Company subject to its General Conditions of Service printed overleaf, available on request or accessible at http://www.sgs.com.tw/Terms-and-Conditions and for electronic format documents, subject to Terms and Conditions for Electronic Documents at http://www.sgs.com.tw/Terms-and-Conditions. Attention is drawn to the limitation of liability, indemnification and jurisdiction issues defined therein. Any holder of this document is advised that information contained hereon reflects the Company's findings at the time of its intervention only and within the limits of Client's instructions, if any. The Company's sole responsibility is to its Client and this document does not exonerate parties to a transaction from exercising all their rights and obligations under the transaction documents. This document cannot be reproduced except in full, without prior written approval of the Company. Any unauthorized alteration, forgery or falsification of the content or appearance of this document is unloawfull and offenders may be prosecuted to the fullest extent of the law. of the content or appearance of this document is unlawful and offenders may be prosecuted to the fullest extent of the law.

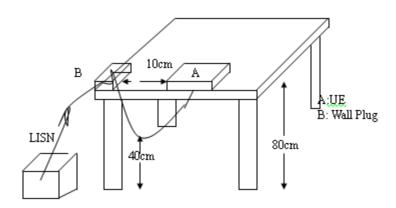
^{1.} The lower limit shall apply at the transition frequencies

^{2.} The limit decreases linearly with the logarithm of the frequency in the range 0.15 MHz to 0.50 MHz.



Page: 14 of 93

Test SET-UP (Block Diagram of Configuration)



6.5 **Measurement Procedure:**

- 1. The EUT was placed on a table which is 0.8m above ground plane.
- 2. Maximum procedure was performed on the six highest emissions to ensure EUT compliance.
- 3. Repeat above procedures until all phases of power being supplied by given UE are completed

Measurement Result:

Note: Refer to next page for measurement data and plots.

Note2: The * reveals the worst-case results that closet to the limit.

Unless otherwise stated the results shown in this test report refer only to the sample(s) tested and such sample(s) are retained for 90 days only. 除非另有說明,此報告結果僅對測試之樣品負責,同時此樣品僅保留90天。本報告未經本公司書面許可,不可部份複製

This document is issued by the Company subject to its General Conditions of Service printed overleaf, available on request or accessible at http://www.sgs.com.tw/Terms-and-Conditions and for electronic format documents, subject to Terms and Conditions for Electronic Documents at http://www.sgs.com.tw/Terms-and-Conditions. Attention is drawn to the limitation of liability, indemnification and jurisdiction issues defined therein. Any holder of this document is advised that information contained hereon reflects the Company's findings at the time of its intervention only and within the limits of Client's instructions, if any. The Company's sole responsibility to its Client and this document does not exonerate parties to a transaction from exercising all their rights and obligations under the transaction documents. This document cannot be reproduced except in full, without prior written approval of the Company. Any unauthorized alteration, forgery or falsification of the content or appearance of this document is unlawful and offenders may be prosecuted to the fullest extent of the law.

**Second of the Company and the content or appearance of this document is unlawful and offenders may be prosecuted to the fullest extent of the law.

**Second of the Company and the content or appearance of this document is unlawful and offenders may be prosecuted to the fullest extent of the law.

**Second of the Company and the content or appearance of this document is unlawful and offenders may be prosecuted to the fullest extent of the law.

**Second of the Company and the content or appearance of this document is unlawful and offenders may be prosecuted to the fullest extent of the law.

Second of the Company and the content or appearance of this document.

The Company and the content or appearance of this document.

The Company and the content or appearance of the content or appearance of this document.



Page: 15 of 93

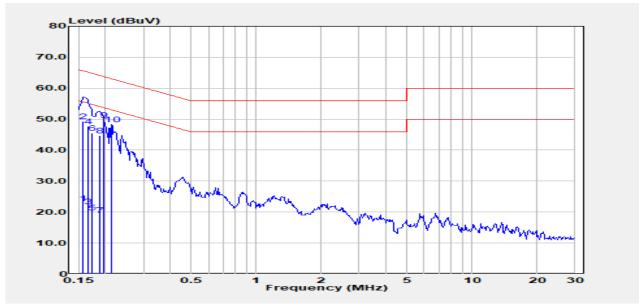
AC POWER LINE CONDUCTED EMISSION TEST DATA

Report Number :E2/2021/A0088 Test Site :Conduction C

Test Mode :BLE 1M **Test Date** :2021-10-26

Power :120V/60Hz Temp./Humi. :22.1/64

Probe :L1 Engineer :Jack Tseng



Freq.	Detector Mode	Spectrum Reading Level	Factor	Actual FS	Limit	Margin
MHz	PK/QP/AV	dΒμV	dB	dΒμV	dΒμV	dB
0.158	Average	12.50	10.30	22.80	55.56	-32.76
0.158	QP	39.00	10.30	49.30	65.56	-16.26
0.167	Average	11.60	10.30	21.90	55.12	-33.22
0.167	QP	37.40	10.30	47.70	65.12	-17.42
0.172	Average	9.60	10.30	19.90	54.86	-34.96
0.172	QP	35.20	10.30	45.50	64.86	-19.36
0.189	Average	8.70	10.30	19.00	54.06	-35.06
0.189	QP	34.40	10.30	44.70	64.06	-19.36
0.198	Peak	39.36	10.30	49.66	63.71	-14.05
0.213	Peak	38.09	10.30	48.39	63.10	-14.71

Unless otherwise stated the results shown in this test report refer only to the sample(s) tested and such sample(s) are retained for 90 days only.

除非另有說明,此報告結果僅對測試之樣品負責,同時此樣品僅保留90天。本報告未經本公司書面許可,不可部份複製。

This document is issued by the Company subject to its General Conditions of Service printed overleaf, available on request or accessible at http://www.sgs.com.tw/Terms-and-Conditions and for electronic format documents, subject to Terms and Conditions for Electronic Documents at http://www.sgs.com.tw/Terms-and-Conditions. Attention is drawn to the limitation of liability, indemnification and jurisdiction issues defined therein. Any holder of this document is advised that information contained hereon reflects the Company's findings at the time of its intervention only and within the limits of Client's instructions, if any. The Company's sole responsibility to its Client and this document does not exonerate parties to a transaction from exercising all their rights and obligations under the transaction documents. This document cannot be reproduced except in full, without prior written approval of the Company. Any unauthorized alteration, forgery or falsification of the content or appearance of this document is unlawful and offenders may be prosecuted to the fullest extent of the law.

**Second of the Company and the content or appearance of this document is unlawful and offenders may be prosecuted to the fullest extent of the law.

**Second of the Company and the content or appearance of this document is unlawful and offenders may be prosecuted to the fullest extent of the law.

**Second of the Company and the content or appearance of this document is unlawful and offenders may be prosecuted to the fullest extent of the law.

**Second of the Company and the content or appearance of this document is unlawful and offenders may be prosecuted to the fullest extent of the law.

Second of the Company and the content or appearance of this document.

The Company and the content or appearance of this document.

The Company and the content or appearance of the content or appearance of this document.



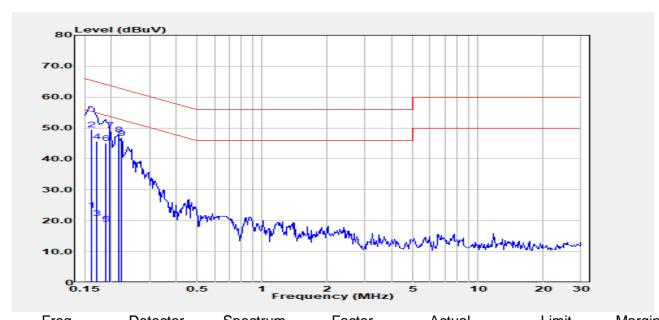
Page: 16 of 93

Report Number :E2/2021/A0088 Test Site :Conduction C

Test Mode :BLE 1M **Test Date** :2021-10-26

:120V/60Hz Temp./Humi. :22.1/64 Power

Probe :N Engineer :Jack Tseng



Freq.	Detector Mode	Spectrum Reading Level	Factor	Actual FS	Limit	Margin
MHz	PK/QP/AV	dΒμV	dB	dΒμV	dΒμV	dB
0.162	Average	13.10	10.31	23.41	55.38	-31.98
0.162	QP	39.30	10.31	49.61	65.38	-15.78
0.170	Average	10.60	10.31	20.91	54.94	-34.04
0.170	QP	35.40	10.31	45.71	64.94	-19.24
0.187	Average	8.80	10.30	19.10	54.15	-35.05
0.187	QP	34.90	10.30	45.20	64.15	-18.95
0.198	Peak	39.11	10.30	49.41	63.71	-14.30
0.215	Peak	37.70	10.30	48.00	63.01	-15.00
0.222	Peak	36.45	10.30	46.75	62.74	-15.99

Unless otherwise stated the results shown in this test report refer only to the sample(s) tested and such sample(s) are retained for 90 days only. 除非另有說明,此報告結果僅對測試之樣品負責,同時此樣品僅保留90天。本報告未經本公司書面許可,不可部份複製。

This document is issued by the Company subject to its General Conditions of Service printed overleaf, available on request or accessible at http://www.sgs.com.tw/Terms-and-Conditions and for electronic format documents, subject to Terms and Conditions for Electronic Documents at http://www.sgs.com.tw/Terms-and-Conditions. Attention is drawn to the limitation of liability, indemnification and jurisdiction issues defined therein. Any holder of this document is advised that information contained hereon reflects the Company's findings at the time of its intervention only and within the limits of Client's instructions, if any. The Company's sole responsibility is to its Client and this document does not exonerate parties to a transaction from exercising all their rights and obligations under the transaction documents. This document cannot be reproduced except in full, without prior written approval of the Company. Any unauthorized alteration, forgery or falsification of the content or appearance of this document is unlawful and offenders may be prosecuted to the fullest extent of the law.

**PROTECT TRANSACTOR TO THE PROTECT OF THE PROTECT OF



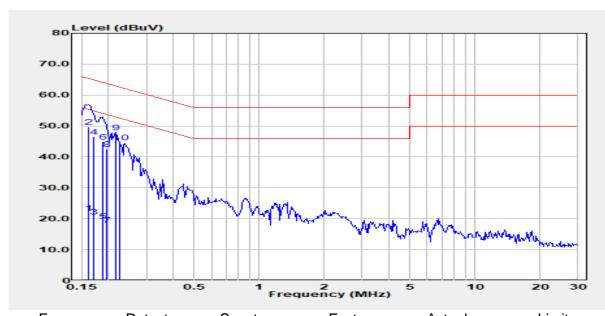
Page: 17 of 93

Report Number : E2/2021/A0088 Test Site :Conduction C

Test Mode :BLE 2M **Test Date** :2021-10-26

Power :120V/60Hz Temp./Humi. :22.1/64

Probe :L1 Engineer :Jack Tseng



Freq.	Detector Mode	Spectrum Reading Level	Factor	Actual FS	Limit	Margin
MHz	PK/QP/AV	dΒμV	dB	dΒμV	dΒμV	dB
0.162	Average	11.56	10.30	21.86	55.38	-33.52
0.162	QP	39.40	10.30	49.70	65.38	-15.68
0.170	Average	10.40	10.30	20.70	54.94	-34.24
0.170	QP	36.30	10.30	46.60	64.94	-18.34
0.187	Average	8.90	10.30	19.20	54.15	-34.95
0.187	QP	34.70	10.30	45.00	64.15	-19.15
0.195	Average	7.80	10.30	18.10	53.80	-35.70
0.195	QP	32.30	10.30	42.60	63.80	-21.20
0.215	Peak	37.52	10.30	47.82	63.01	-15.19
0.224	Peak	34.44	10.30	44.74	62.66	-17.92

Unless otherwise stated the results shown in this test report refer only to the sample(s) tested and such sample(s) are retained for 90 days only.

除非另有說明,此報告結果僅對測試之樣品負責,同時此樣品僅保留90天。本報告未經本公司書面許可,不可部份複製。

This document is issued by the Company subject to its General Conditions of Service printed overleaf, available on request or accessible at http://www.sgs.com.tw/Terms-and-Conditions and for electronic format documents, subject to Terms and Conditions for Electronic Documents at http://www.sgs.com.tw/Terms-and-Conditions. Attention is drawn to the limitation of liability, indemnification and jurisdiction issues defined therein. Any holder of this document is advised that information contained hereon reflects the Company's findings at the time of its intervention only and within the limits of Client's instructions, if any. The Company's sole responsibility is to its Client and this document does not exonerate parties to a transaction from exercising all their rights and obligations under the transaction documents. This document cannot be reproduced except in full, without prior written approval of the Company. Any unauthorized alteration, forgery or falsification of the content or appearance of this document is unlawful and offenders may be prosecuted to the fullest extent of the law.

**PROTECT TRANSACTOR TO THE PROTECT OF THE PROTECT OF



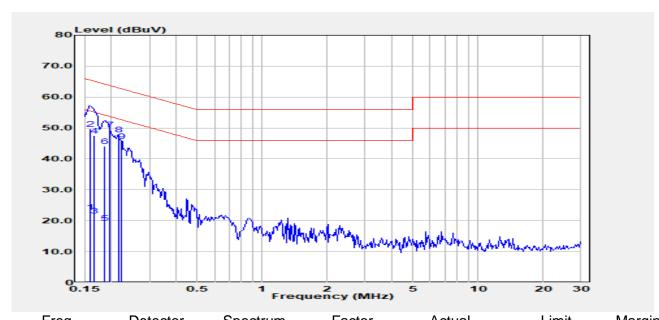
Page: 18 of 93

Report Number :E2/2021/A0088 Test Site :Conduction C

Test Mode :BLE 2M **Test Date** :2021-10-26

:120V/60Hz Temp./Humi. :22.1/64 Power

Probe :N Engineer :Jack Tseng



Freq.	Detector Mode	Spectrum Reading Level	Factor	Actual FS	Limit	Margin
MHz	PK/QP/AV	dΒμV	dB	dΒμV	dΒμV	dB
0.160	Average	12.60	10.31	22.91	55.47	-32.56
0.160	QP	39.40	10.31	49.71	65.47	-15.76
0.167	Average	11.40	10.31	21.71	55.12	-33.41
0.167	QP	37.30	10.31	47.61	65.12	-17.51
0.185	Average	8.90	10.30	19.20	54.24	-35.04
0.185	QP	33.80	10.30	44.10	64.24	-20.14
0.198	Peak	39.23	10.30	49.53	63.71	-14.18
0.215	Peak	37.62	10.30	47.92	63.01	-15.09
0.222	Peak	35.34	10.30	45.64	62.74	-17.10

Unless otherwise stated the results shown in this test report refer only to the sample(s) tested and such sample(s) are retained for 90 days only.

除非另有說明,此報告結果僅對測試之樣品負責,同時此樣品僅保留90天。本報告未經本公司書面許可,不可部份複製。

This document is issued by the Company subject to its General Conditions of Service printed overleaf, available on request or accessible at http://www.sgs.com.tw/Terms-and-Conditions and for electronic format documents, subject to Terms and Conditions for Electronic Documents at http://www.sgs.com.tw/Terms-and-Conditions. Attention is drawn to the limitation of liability, indemnification and jurisdiction issues defined therein. Any holder of this document is advised that information contained hereon reflects the Company's findings at the time of its intervention only and within the limits of Client's instructions, if any. The Company's sole responsibility is to its Client and this document does not exonerate parties to a transaction from exercising all their rights and obligations under the transaction documents. This document cannot be reproduced except in full, without prior written approval of the Company. Any unauthorized alteration, forgery or falsification of the content or appearance of this document is unlawful and offenders may be prosecuted to the fullest extent of the law.

**PROTECT TRANSACTOR TO THE PROTECT OF THE PROTECT OF



Page: 19 of 93

PEAK OUTPUT POWER MEASUREMENT

7.1 Standard Applicable:

For systems using digital modulation in the 2400-2483.5 MHz bands, the limit for peak output power is 1Watt and the e.i.r.p. shall not exceed 4 W.

If the transmitting antenna of directional gain greater than 6dBi are used the peak output power form the intentional radiator shall be reduced below the above stated value by the amount in dB that the directional gain of the Antenna exceeds 6dBi.

In case of point-to-point operation, the limit has to be reduced by 1dB for every 3dB that the directional gain of Antenna exceeds 6dBi.

Pre-analysis Check: While conducting average power measurement, duty cycle of each mode shall be checked to ensure its duty cycle in order to compensate for the loss due to insufficient ratio of duty cycle.

All duty cycle is pre-scanned, and result as obtained below shows only the most representative ones where duty cycle is conducted as the given transmission with given virtual operation that expresses the percentage.

7.2 Measurement Equipment Used:

Conducted Emission Test Site: Conducted G								
EQUIPMENT TYPE	MFR	MODEL NUMBER	SERIAL NUMBER	LAST CAL.	CAL DUE.			
Spectrum Analyzer	KEYSIGHT	N9010B	MY59071570	06/01/2021	05/31/2022			
Power Meter	Anritsu	ML2496A	1326001	08/12/2021	08/11/2022			
Power Sensor	Anritsu	MA2411B	1315048	08/12/2021	08/11/2022			
Power Sensor	Anritsu	MA2411B	1315049	08/12/2021	08/11/2022			
Test Software	SGS Taiwan	Radio Test Software	Ver.21	N.C.R	N.C.R			
Attenuator	Marvelous	MVE2213- 10	RF06	11/19/2020	11/18/2021			
Attenuator	Marvelous	MVE2213- 10	RF14	11/19/2020	11/18/2021			
Attenuator	Marvelous	WATT- 218FS-10	RF23	11/19/2020	11/18/2021			
DC Block	PASTERNACK	PE8210	RF154	11/19/2020	11/18/2021			

Unless otherwise stated the results shown in this test report refer only to the sample(s) tested and such sample(s) are retained for 90 days only.

除非另有說明,此報告結果僅對測試之樣品負責,同時此樣品僅保留90天。本報告未經本公司書面許可,不可部份複製

This document is issued by the Company subject to its General Conditions of Service printed overleaf, available on request or accessible at http://www.sgs.com.tw/Terms-and-Conditions and for electronic format documents, subject to Terms and Conditions for Electronic Documents at http://www.sgs.com.tw/Terms-and-Conditions. Attention is drawn to the limitation of liability, indemnification and jurisdiction issues defined therein. Any holder of this document is advised that information contained hereon reflects the Company's findings at the time of its intervention only and within the limits of Client's instructions, if any. The Company's sole responsibility is to its Client and this document does not exonerate parties to a transaction from exercising all their rights and obligations under the transaction documents. This document cannot be reproduced except in full, without prior written approval of the Company. Any unauthorized alteration, forgery or falsification of the content or appearance of this document is unloawfull and offenders may be prosecuted to the fullest extent of the law. of the content or appearance of this document is unlawful and offenders may be prosecuted to the fullest extent of the law.

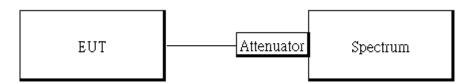
No.134,Wu Kung Road, New Taipei Industrial Park, Wuku District, New Taipei City, Taiwan/新北市五股區新北產業園區五工路 134 號 t (886-2) 2299-3279 f (886-2) 2298-0488 www.sgs.com.tw



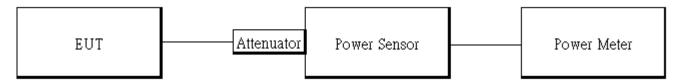
Page: 20 of 93

7.3 Test Set-up:

7.3.1 Duty Cycle



7.3.2 Output Power



Measurement Procedure:

7.4.1 **Duty Cycle**

- 1. Place the EUT on the table and set it in transmitting mode.
- 2. Set span = Zero
- 3. RBW = 8MHz, VBW = 8MHz,
- 4. Detector = Peak

7.4.2 **Output Power**

- 1. Place the EUT on the table and set it in transmitting mode.
- 2. The testing follows the Measurement Procedure of FCC KDB 558074 D01 DTS Meas. Guidance.
- 3. Remove the antenna from the EUT and then connect a low loss RF cable from the antenna port to the power meter.
- 4. Record the max. Reading as observed from Power Meter.
- 5. Repeat above procedures until all test default channel measured was complete.

Unless otherwise stated the results shown in this test report refer only to the sample(s) tested and such sample(s) are retained for 90 days only. 除非另有說明,此報告結果僅對測試之樣品負責,同時此樣品僅保留90天。本報告未經本公司書面許可,不可部份複製

This document is issued by the Company subject to its General Conditions of Service printed overleaf, available on request or accessible at http://www.sgs.com.tw/Terms-and-Conditions and for electronic format documents, subject to Terms and Conditions for Electronic Documents at http://www.sgs.com.tw/Terms-and-Conditions. Attention is drawn to the limitation of liability, indemnification and jurisdiction issues defined therein. Any holder of this document is advised that information contained hereon reflects the Company's findings at the time of its intervention only and within the limits of Client's instructions, if any. The Company's sole responsibility to its Client and this document does not exonerate parties to a transaction from exercising all their rights and obligations under the transaction documents. This document cannot be reproduced except in full, without prior written approval of the Company. Any unauthorized alteration, forgery or falsification of the content or appearance of this document is unlawful and offenders may be prosecuted to the fullest extent of the law.

**Second of the Company and the content or appearance of this document is unlawful and offenders may be prosecuted to the fullest extent of the law.

**Second of the Company and the content or appearance of this document is unlawful and offenders may be prosecuted to the fullest extent of the law.

**Second of the Company and the content or appearance of this document is unlawful and offenders may be prosecuted to the fullest extent of the law.

**Second of the Company and the content or appearance of this document is unlawful and offenders may be prosecuted to the fullest extent of the law.

Second of the Company and the content or appearance of this document.

The Company and the content or appearance of this document.

The Company and the content or appearance of the content or appearance of this document.



Page: 21 of 93

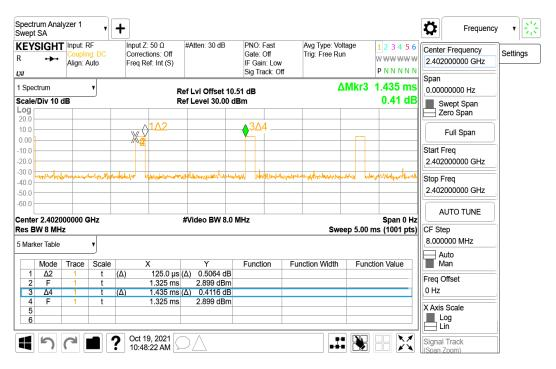
7.5 Duty Factor:

	Duty Cycle (%) = Ton / (Ton+Toff)	Duty Factor (dB) =10*log (1/Duty Cycle)	1/T (kHz)	VBW setting (kHz)
BLE 1M	9.00	10.46	8.00	8.00
BLE 2M	5.00	13.01	13.33	14.00



Page: 22 of 93

BLE_1M_LowCH00-2402



BLE_2M_LowCH00-2402



Unless otherwise stated the results shown in this test report refer only to the sample(s) tested and such sample(s) are retained for 90 days only. 除非另有說明,此報告結果僅對測試之樣品負責,同時此樣品僅保留90天。本報告未經本公司書面許可,不可部份複製。

This document is issued by the Company subject to its General Conditions of Service printed overleaf, available on request or accessible at http://www.sgs.com.tw/Terms-and-Conditions and for electronic format documents, subject to Terms and Conditions for Electronic Documents at http://www.sgs.com.tw/Terms-and-Conditions. Attention is drawn to the limitation of liability, indemnification and jurisdiction issues defined therein. Any holder of this document is advised that information contained hereon reflects the Company's findings at the time of its intervention only and within the limits of Client's instructions, if any. The Company's sole responsibility is to its Client and this document does not exonerate parties to a transaction from exercising all their rights and obligations under the transaction documents. This document cannot be reproduced except in full, without prior written approval of the Company. Any unauthorized alteration, forgery or falsification of the content or appearance of this document is unlawful and offenders may be prosecuted to the fullest extent of the law.

**PROTECT TRANSACTOR TO THE PROTECT OF THE PROTECT OF



Page: 23 of 93

Output Power:

7.6.1 Peak & Avg

BLE 1M mode:

DEE III				
СН	Frequency (MHz)	Power set	Peak Power Output (dBm)	Required Limit (dBm)
Low	2402	default	3.30	30
Mid	2442	default	3.27	30
High	2480	default	3.28	30
СН	Frequency (MHz)	Power set	Max. Avg. Output include tune up tolerance Power (dBm)	Required Limit (dBm)
Low	2402	default	2.99	30
Mid	2442	default	2.95	30
High	2480	default	2.98	30

^{*}Note: Measured by power meter, cable loss 10.51 dB + Duty cycle factor has been offseted to the power meter for Avg. power and cable loss has been offseted for Peak power measurement.

BLE 2M mode:

СН	Frequency (MHz)	Power set	Peak Power Output (dBm)	Required Limit (dBm)
Low	2402	default	3.23	30
Mid	2442	default	3.15	30
High	2480	default	3.17	30
СН	Frequency (MHz)	Power set	Max. Avg. Output include tune up tolerance Power (dBm)	Required Limit (dBm)
Low	2402	default	3.21	30
Mid	2442	default	3.12	30
High	2480	default	3.13	30

*Note: Measured by power meter, cable loss 10.51 dB + Duty cycle factor has been offseted to the power meter for Avg. power and cable loss has been offseted for Peak power measurement.

Unless otherwise stated the results shown in this test report refer only to the sample(s) tested and such sample(s) are retained for 90 days only.

除非另有說明,此報告結果僅對測試之樣品負責,同時此樣品僅保留90天。本報告未經本公司書面許可,不可部份複製

This document is issued by the Company subject to its General Conditions of Service printed overleaf, available on request or accessible at http://www.sgs.com.tw/Terms-and-Conditions and for electronic format documents, subject to Terms and Conditions for Electronic Documents at http://www.sgs.com.tw/Terms-and-Conditions. Attention is drawn to the limitation of liability, indemnification and jurisdiction issues defined therein. Any holder of this document is advised that information contained hereon reflects the Company's findings at the time of its intervention only and within the limits of Client's instructions, if any. The Company's sole responsibility to its Client and this document does not exonerate parties to a transaction from exercising all their rights and obligations under the transaction documents. This document cannot be reproduced except in full, without prior written approval of the Company. Any unauthorized alteration, forgery or falsification of the content or appearance of this document is unlawful and offenders may be prosecuted to the fullest extent of the law.

**Second of the Company and the content or appearance of this document is unlawful and offenders may be prosecuted to the fullest extent of the law.

**Second of the Company and the content or appearance of this document is unlawful and offenders may be prosecuted to the fullest extent of the law.

**Second of the Company and the content or appearance of this document is unlawful and offenders may be prosecuted to the fullest extent of the law.

**Second of the Company and the content or appearance of this document is unlawful and offenders may be prosecuted to the fullest extent of the law.

Second of the Company and the content or appearance of this document.

The Company and the content or appearance of this document.

The Company and the content or appearance of the content or appearance of this document.



Page: 24 of 93

7.6.2 **EIRP**

EIRP BLE 1M mode

СН	Frequency (MHz)	Power set	Max. Avg. Output include tune up tolerance Power (dBm)	Antenna Gain (dBi)	EIRP (dBm)	l Limit		
Low	2402	default	2.99	-1.35	1.64	4W=	36	dBm
Mid	2442	default	2.95	-1.35	1.60	4W=	36	dBm
High	2480	default	2.98	-1.35	1.63	4W=	36	dBm

^{*} Note: EIRP = Average Power + Gain

EIRP BLE 2M mode

СН	Frequency (MHz)	Power set	Max. Avg. Output include tune up tolerance Power (dBm)	Antenna Gain (dBi)	EIRP (dBm)		Limit	
Low	2402	default	3.21	-1.35	1.86	4W=	36	dBm
Mid	2442	default	3.12	-1.35	1.77	4W=	36	dBm
High	2480	default	3.13	-1.35	1.78	4W=	36	dBm

^{*} Note: EIRP = Average Power + Gain

Unless otherwise stated the results shown in this test report refer only to the sample(s) tested and such sample(s) are retained for 90 days only. 除非另有說明,此報告結果僅對測試之樣品負責,同時此樣品僅保留90天。本報告未經本公司書面許可,不可部份複製。

除非另有說明,此報告結果僅對測試之樣品負責,同時此樣品僅保留切失。本報告未經本公司書面許可,不可部份複製。
This document is issued by the Company subject to its General Conditions of Service printed overleaf, available on request or accessible at http://www.sgs.com.tw/Terms-and-Conditions. Attention is drawn to the limitation of liability, indemnification and jurisdiction issues defined therein. Any holder of this document is advised that information contained hereon reflects the Company's findings at the time of its intervention only and within the limits of Client's instructions, if any. The Company's sole responsibility is to its Client and this document does not exonerate parties to a transaction from exercising all their rights and obligations under the transaction documents. This document cannot be reproduced except in full, without prior written approval of the Company. Any unauthorized alteration, forgery or falsification of the content or appearance of this document is unlawful and offenders may be prosecuted to the fullest extent of the law.



Page: 25 of 93

8 **EMISSION BANDWIDTH MEASUREMENT**

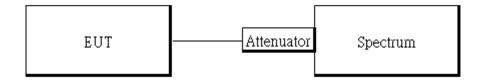
8.1 Standard Applicable

The minimum 6 dB bandwidth shall be at least 500 kHz.

Measurement Equipment Used

Conducted Emission Test Site: Conducted G						
EQUIPMENT TYPE	MFR	MODEL NUMBER	SERIAL NUMBER	LAST CAL.	CAL DUE.	
Spectrum Analyzer	KEYSIGHT	N9010B	MY59071570	06/01/2021	05/31/2022	
Power Meter	Anritsu	ML2496A	1326001	08/12/2021	08/11/2022	
Power Sensor	Anritsu	MA2411B	1315048	08/12/2021	08/11/2022	
Power Sensor	Anritsu	MA2411B	1315049	08/12/2021	08/11/2022	
Test Software	SGS Taiwan	Radio Test Software	Ver.21	N.C.R	N.C.R	
Attenuator	Marvelous	MVE2213- 10	RF06	11/19/2020	11/18/2021	
Attenuator	Marvelous	MVE2213- 10	RF14	11/19/2020	11/18/2021	
Attenuator	Marvelous	WATT- 218FS-10	RF23	11/19/2020	11/18/2021	
DC Block	PASTERNACK	PE8210	RF154	11/19/2020	11/18/2021	

8.3 Test Set-up:



8.4 Measurement Procedure:

- 1. Place the EUT on the table and set it in transmitting mode.
- 2. The testing follows the Measurement Procedure of FCC KDB 558074 D01 DTS Meas. Guidance.
- 3. Remove the antenna from the EUT and then connect a low loss RF cable from the antenna port to the spectrum analyzer.
- 4. Set the spectrum analyzer as

RBW = 100 kHz.

VBW = 3 X RBW

Span= 2 to 5 times of the OBW,

Sweep=auto,

Detector = Peak, and Max hold for -6dB Bandwidth test.

Unless otherwise stated the results shown in this test report refer only to the sample(s) tested and such sample(s) are retained for 90 days only. 除非另有說明,此報告結果僅對測試之樣品負責,同時此樣品僅保留90天。本報告未經本公司書面許可,不可部份複製

This document is issued by the Company subject to its General Conditions of Service printed overleaf, available on request or accessible at http://www.sgs.com.tw/Terms-and-Conditions and for electronic format documents, subject to Terms and Conditions for Electronic Documents at http://www.sgs.com.tw/Terms-and-Conditions Attention is drawn to the limitation of liability, indemelectronic format documents, subject to Terris and Conditions for Electronic Bodaments at <u>Interrormation Contains and Conditions of the Company's findings at the time of its intervention only and within the limits of Client's instructions, if any. The Company's sole responsibility is to its Client and this document does not exonerate parties to a transaction from exercising all their rights and obligations under the transaction documents. This document cannot be reproduced except in full, without prior written approval of the Company. Any unauthorized alteration, forgery or falsification</u> of the content or appearance of this document is unlawful and offenders may be prosecuted to the fullest extent of the law.



Page: 26 of 93

5. Set the spectrum analyzer as

RBW= 1 % to 5% of 99% Bandwidth,

VBW ≥ 3 X RBW.

Span= large enough to capture all products of the modulation process,

Sweep=auto,

Detector = Peak, and Max hold for 99% Bandwidth test.

- 6. Mark the peak frequency and 99%dB (upper and lower) frequency
- 7. Repeat above procedures until all test default channel is completed

f (886-2) 2298-0488



Page: 27 of 93

8.5 **Measurement Result:**

BLE 1M mode

Frequency (MHz)	6dB BW (MHz)	Required BW (MHz)	Result
2402	0.6891	≧ 0.5	PASS
2442	0.6785	≧ 0.5	PASS
2480	0.6892	≧ 0.5	PASS

BLE 2M mode

Frequency (MHz)	6dB BW (MHz)	Required BW (MHz)	Result
2402	1.169	≧ 0.5	PASS
2442	1.187	≧ 0.5	PASS
2480	1.06	≧ 0.5	PASS

BLE 1M mode

Frequency (MHz)	99%Bandwidth (MHz)
2402	1.0393
2442	1.0475
2480	1.0446

BLE 2M mode

Frequency (MHz)	99%Bandwidth (MHz)
2402	2.0649
2442	2.0724
2480	2.0698

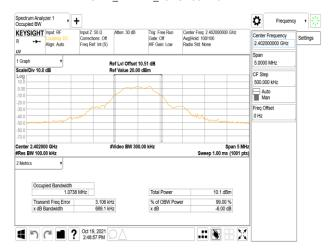
Unless otherwise stated the results shown in this test report refer only to the sample(s) tested and such sample(s) are retained for 90 days only. 除非另有說明,此報告結果僅對測試之樣品負責,同時此樣品僅保留90天。本報告未經本公司書面許可,不可部份複製。

除非另有說明,此報告結果僅對測試之樣品負責,同時此樣品僅保留切失。本報告未經本公司書面許可,不可部份複製。
This document is issued by the Company subject to its General Conditions of Service printed overleaf, available on request or accessible at http://www.sgs.com.tw/Terms-and-Conditions. Attention is drawn to the limitation of liability, indemnification and jurisdiction issues defined therein. Any holder of this document is advised that information contained hereon reflects the Company's findings at the time of its intervention only and within the limits of Client's instructions, if any. The Company's sole responsibility is to its Client and this document does not exonerate parties to a transaction from exercising all their rights and obligations under the transaction documents. This document cannot be reproduced except in full, without prior written approval of the Company. Any unauthorized alteration, forgery or falsification of the content or appearance of this document is unlawful and offenders may be prosecuted to the fullest extent of the law.

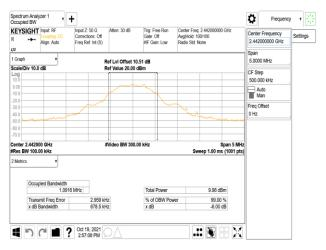


Page: 28 of 93

OBW BLE 1M LowCH00-2402MHz



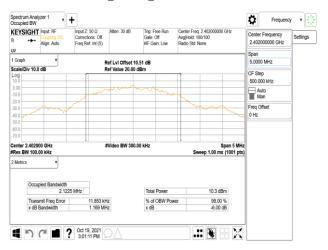
OBW_BLE 1M_MidCH20-2442MHz



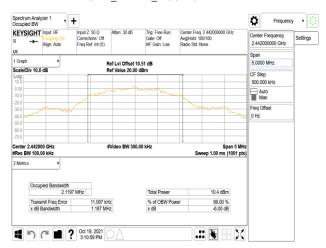
OBW_BLE 1M_HighCH39-2480MHz



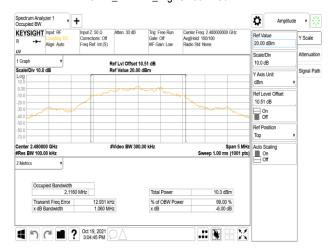
OBW BLE 2M LowCH00-2402MHz



OBW_BLE 2M_MidCH20-2442MHz



OBW_BLE 2M_HighCH39-2480MHz



Unless otherwise stated the results shown in this test report refer only to the sample(s) tested and such sample(s) are retained for 90 days only. 除非另有說明,此報告結果僅對測試之樣品負責,同時此樣品僅保留90天。本報告未經本公司書面許可,不可部份複製。

This document is issued by the Company subject to its General Conditions of Service printed overleaf, available on request or accessible at http://www.sgs.com.tw/Terms-and-Conditions and for electronic format documents, subject to Terms and Conditions for Electronic Documents at http://www.sgs.com.tw/Terms-and-Conditions. Attention is drawn to the limitation of liability, indemnification and jurisdiction issues defined therein. Any holder of this document is advised that information contained hereon reflects the Company's findings at the time of its intervention only and within the limits of Client's instructions, if any. The Company's sole responsibility is to its Client and this document does not exonerate parties to a transaction from exercising all their rights and obligations under the transaction documents. This document cannot be reproduced except in full, without prior written approval of the Company. Any unauthorized alteration, forgery or falsification of the content or appearance of this document is unlawful and offenders may be prosecuted to the fullest extent of the law.

**PROTECT TRANSACTOR TO THE PROTECT OF THE PROTECT OF

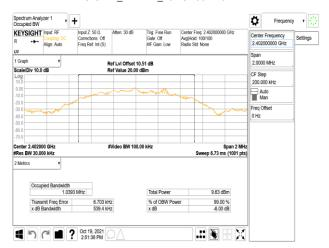
台灣檢驗科技股份有限公司

No.134,Wu Kung Road, New Taipei Industrial Park, Wuku District, New Taipei City, Taiwan/新北市五股區新北產業園區五工路 134 號 f (886-2) 2298-0488

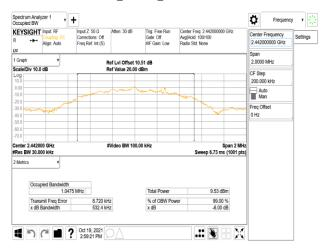


Page: 29 of 93

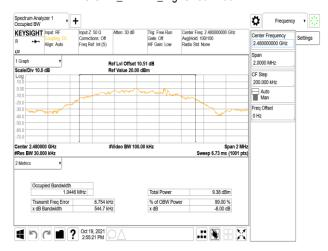
IC OBW_BLE 1M LowCH00-2402MHz



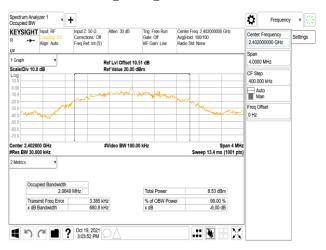
IC OBW_BLE 1M_MidCH20-2442MHz



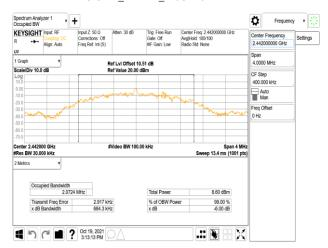
IC OBW_BLE 1M_HighCH39-2480MHz



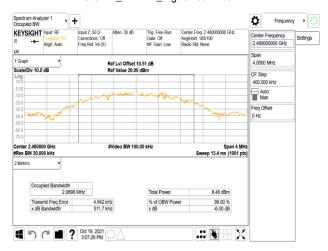
IC OBW BLE 2M LowCH00-2402MHz



IC OBW_BLE 2M_MidCH20-2442MHz



IC OBW_BLE 2M_HighCH39-2480MHz



Unless otherwise stated the results shown in this test report refer only to the sample(s) tested and such sample(s) are retained for 90 days only. 除非另有說明,此報告結果僅對測試之樣品負責,同時此樣品僅保留90天。本報告未經本公司書面許可,不可部份複製。

台灣檢驗科技股份有限公司



Page: 30 of 93

CONDUCTED BAND EDGES AND SPURIOUS EMISSION MEASUREMENT

9.1 Standard Applicable

In any 100 kHz bandwidth outside the frequency band in which the spread spectrum or digitally modulated intentional radiator is operating, the radio frequency power that is produced by the intentional radiator shall be at least 20 dB below that in the 100 kHz bandwidth within the band that contains the highest level of the desired power, based on either an RF conducted or a radiated measurement, provided the transmitter demonstrates compliance with the peak conducted power limits. In addition, radiated emissions which fall in the restricted bands, as defined in §15.205(a) & RSS-Gen §8.10, must also comply with the radiated emission limits specified in §15.209(a) & RSS-Gen §8.9.

Measurement Equipment Used:

	Conducted Emission Test Site: Conducted G						
EQUIPMENT TYPE	MFR	MODEL NUMBER	SERIAL NUMBER	LAST CAL.	CAL DUE.		
Spectrum Analyzer	KEYSIGHT	N9010B	MY59071570	06/01/2021	05/31/2022		
Power Meter	Anritsu	ML2496A	1326001	08/12/2021	08/11/2022		
Power Sensor	Anritsu	MA2411B	1315048	08/12/2021	08/11/2022		
Power Sensor	Anritsu	MA2411B	1315049	08/12/2021	08/11/2022		
Test Software	SGS Taiwan	Radio Test Software	Ver.21	N.C.R	N.C.R		
Attenuator	Marvelous	MVE2213- 10	RF06	11/19/2020	11/18/2021		
Attenuator	Marvelous	MVE2213- 10	RF14	11/19/2020	11/18/2021		
Attenuator	Marvelous	WATT- 218FS-10	RF23	11/19/2020	11/18/2021		
DC Block	PASTERNACK	PE8210	RF154	11/19/2020	11/18/2021		

9.3 Test SET-UP:



9.4 **Measurement Procedure**

9.4.1 Reference Level of Emission Limit:

- 1. Set analyzer center frequency to DTS channel center frequency.
- The testing follows the Measurement Procedure of FCC KDB 558074 D01 DTS Meas.

Unless otherwise stated the results shown in this test report refer only to the sample(s) tested and such sample(s) are retained for 90 days only. 除非另有說明,此報告結果僅對測試之樣品負責,同時此樣品僅保留90天。本報告未經本公司書面許可,不可部份複製

This document is issued by the Company subject to its General Conditions of Service printed overleaf, available on request or accessible at http://www.sgs.com.tw/Terms-and-Conditions and for electronic format documents, subject to Terms and Conditions for Electronic Documents at http://www.sgs.com.tw/Terms-and-Conditions. Attention is drawn to the limitation of liability, indemnification and jurisdiction issues defined therein. Any holder of this document is advised that information contained hereon reflects the Company's findings at the time of its intervention only and within the limits of Client's instructions, if any. The Company's sole responsibility is to its Client and this document does not exonerate parties to a transaction from exercising all their rights and obligations under the transaction documents. This document cannot be reproduced except in full, without prior written approval of the Company. Any unauthorized alteration, forgery or falsification of the content or appearance of this document is unloawfull and offenders may be prosecuted to the fullest extent of the law. of the content or appearance of this document is unlawful and offenders may be prosecuted to the fullest extent of the law.



Page: 31 of 93

Guidance.

- 3. Set the span to 1.5 times the DTS channel bandwidth.
- 4. Set the RBW = 100kHz & VBW = 300 kHz.
- 5. Detector = peak.
- 6. Sweep time = auto couple.
- 7. Trace mode = max hold.
- 8. Allow trace to fully stabilize.
- Use the peak marker function to determine the maximum amplitude level.

9.4.2 **Conducted Band Edge:**

- 1. To connect Antenna Port of EUT to Spectrum.
- 2. The testing follows the Measurement Procedure of FCC KDB 558074 D01 DTS Meas. Guidance.
- 3. Remove the antenna from the EUT and then connect a low loss RF cable from the antenna port to the spectrum analyzer.
- 4. Set start to edge frequency, and stop frequency of spectrum analyzer so as to encompass the spectrum to be examined.
- 5. Set the spectrum analyzer as RBW=100 kHz, VBW=300 kHz, Detector = Peak, Sweep =
- 6. Set DL as the limit = reading on marker of reference level measurement 20dBm
- 7. Mark the highest readings of the emissions outside of 2400MHz~2483.5MHz.
- 8. Repeat above procedures until all default test channel (low and high) was complete.

9.4.3 **Conducted Spurious Emission:**

- 1. To connect Antenna Port of EUT to Spectrum.
- 2. The testing follows the Measurement Procedure of FCC KDB 558074 D01 DTS Meas. Guidance.
- Set RBW = 100 kHz & VBW=300 kHz, Detector =Peak, Sweep = Auto
- 4. Allow trace to fully stabilize.
- 5. Use the peak marker function to determine the maximum power level in any 100 kHz band segment within the fundamental EBW.
- 6. Repeat above procedures until all default test channel measured were complete.

Unless otherwise stated the results shown in this test report refer only to the sample(s) tested and such sample(s) are retained for 90 days only. 除非另有說明,此報告結果僅對測試之樣品負責,同時此樣品僅保留90天。本報告未經本公司書面許可,不可部份複製



Page: 32 of 93

Measurement Result 9.5

BLF 1M Reference Level of Limit

Frequency (MHz)	RF Power Density (dBm)	Reference Level of Limit = PSD - 20dB (dBm)			
2402	3.44	-16.56			
2442	3.55	-16.45			
2480	3.37	-16.63			

NOTE: cable loss as 10.51dB that offsets in the spectrum

NOTE: Refer to next page for plots.

BLE 2M_Reference Level of Limit

Frequency (MHz)	RF Power Density (dBm)	Reference Level of Limit = PSD - 20dB (dBm)
2402	3.42	-16.58
2442	3.51	-16.49
2480	3.31	-16.69

NOTE: cable loss as 10.51dB that offsets in the spectrum

NOTE: Refer to next page for plots.

Unless otherwise stated the results shown in this test report refer only to the sample(s) tested and such sample(s) are retained for 90 days only. 除非另有說明,此報告結果僅對測試之樣品負責,同時此樣品僅保留90天。本報告未經本公司書面許可,不可部份複製。

This document is issued by the Company subject to its General Conditions of Service printed overleaf, available on request or accessible at http://www.sgs.com.tw/Terms-and-Conditions and for electronic format documents, subject to Terms and Conditions for Electronic Documents at http://www.sgs.com.tw/Terms-and-Conditions. Attention is drawn to the limitation of liability, indemnification and jurisdiction issues defined therein. Any holder of this document is advised that information contained hereon reflects the Company's findings at the time of its intervention only and within the limits of Client's instructions, if any. The Company's sole responsibility is to its Client and this document does not exonerate parties to a transaction from exercising all their rights and obligations under the transaction documents. This document cannot be reproduced except in full, without prior written approval of the Company. Any unauthorized alteration, forgery or falsification of the content or appearance of this document is unlawful and offenders may be prosecuted to the fullest extent of the law.

**PROTECT TRANSACTOR TO THE PROTECT OF THE PROTECT OF

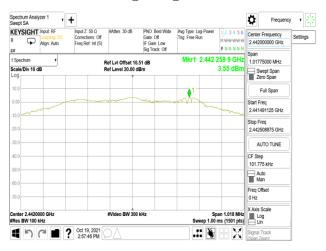


Page: 33 of 93

Reference Level_BLE 1M_LowCH00-2402MHz



Reference Level_BLE 1M_MidCH20-2442MHz



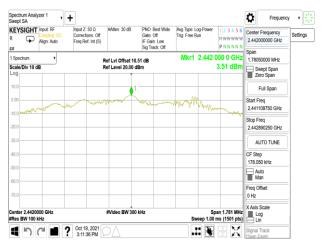
Reference Level_BLE 1M_HighCH39-2480MHz



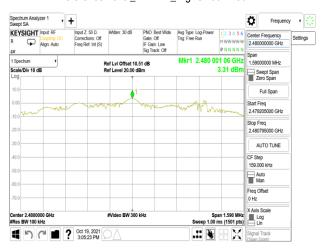
Reference Level BLE 2M LowCH00-2402MHz



Reference Level_BLE 2M_MidCH20-2442MHz



Reference Level_BLE 2M_HighCH39-2480MHz



Unless otherwise stated the results shown in this test report refer only to the sample(s) tested and such sample(s) are retained for 90 days only. 除非另有說明,此報告結果僅對測試之樣品負責,同時此樣品僅保留90天。本報告未經本公司書面許可,不可部份複製。

This document is issued by the Company subject to its General Conditions of Service printed overleaf, available on request or accessible at http://www.sgs.com.tw/Terms-and-Conditions and for electronic format documents, subject to Terms and Conditions for Electronic Documents at http://www.sgs.com.tw/Terms-and-Conditions. Attention is drawn to the limitation of liability, indemnification and jurisdiction issues defined therein. Any holder of this document is advised that information contained hereon reflects the Company's findings at the time of its intervention only and within the limits of Client's instructions, if any. The Company's sole responsibility is to its Client and this document does not exonerate parties to a transaction from exercising all their rights and obligations under the transaction documents. This document cannot be reproduced except in full, without prior written approval of the Company. Any unauthorized alteration, forgery or falsification of the content or appearance of this document is unlawful and offenders may be prosecuted to the fullest extent of the law.

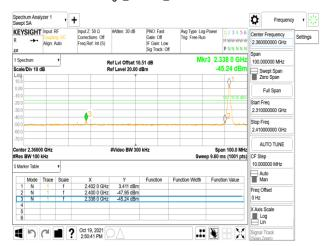
**PROTECT TRANSACTOR TO THE PROTECT OF THE PROTECT OF

台灣檢驗科技股份有限公司

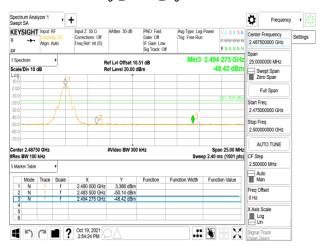


Page: 34 of 93

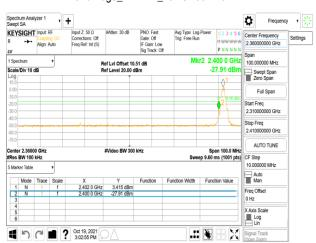
Band Edge BLE 1M LowCH00-2402MHz



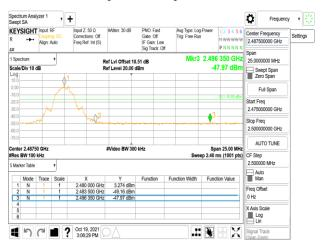
Band Edge_BLE 1M_HighCH39-2480MHz



Band Edge_BLE 2M_LowCH00-2402MHz



Band Edge_BLE 2M_HighCH39-2480MHz



Spurious Emission BLE 1M LowCH00-2402MHz



Spurious Emission_BLE 1M_MidCH20-2442MHz



Unless otherwise stated the results shown in this test report refer only to the sample(s) tested and such sample(s) are retained for 90 days only. 除非另有說明,此報告結果僅對測試之樣品負責,同時此樣品僅保留90天。本報告未經本公司書面許可,不可部份複製。

This document is issued by the Company subject to its General Conditions of Service printed overleaf, available on request or accessible at http://www.sgs.com.tw/Terms-and-Conditions and for electronic format documents, subject to Terms and Conditions for Electronic Documents at http://www.sgs.com.tw/Terms-and-Conditions. Attention is drawn to the limitation of liability, indemnification and jurisdiction issues defined therein. Any holder of this document is advised that information contained hereon reflects the Company's findings at the time of its intervention only and within the limits of Client's instructions, if any. The Company's sole responsibility is to its Client and this document does not exonerate parties to a transaction from exercising all their rights and obligations under the transaction documents. This document cannot be reproduced except in full, without prior written approval of the Company. Any unauthorized alteration, forgery or falsification of the content or appearance of this document is unlawful and offenders may be prosecuted to the fullest extent of the law.

**PROTECT TRANSACTOR TO THE PROTECT OF THE PROTECT OF

台灣檢驗科技股份有限公司



Page: 35 of 93

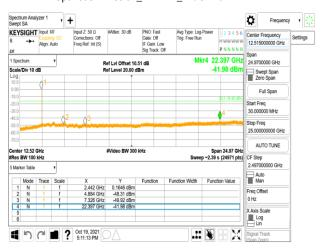
Spurious Emission_BLE 1M_HighCH39-2480MHz



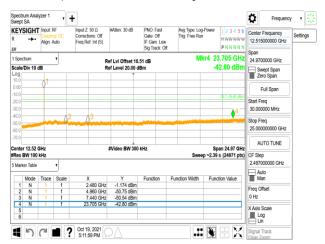
Spurious Emission BLE 2M LowCH00-2402MHz



Spurious Emission_BLE 2M_MidCH20-2442MHz



Spurious Emission_BLE 2M_HighCH39-2480MHz



Unless otherwise stated the results shown in this test report refer only to the sample(s) tested and such sample(s) are retained for 90 days only. 除非另有說明,此報告結果僅對測試之樣品負責,同時此樣品僅保留90天。本報告未經本公司書面許可,不可部份複製

This document is issued by the Company subject to its General Conditions of Service printed overleaf, available on request or accessible at http://www.sgs.com.tw/Terms-and-Conditions and for electronic format documents, subject to Terms and Conditions for Electronic Documents at http://www.sgs.com.tw/Terms-and-Conditions. Attention is drawn to the limitation of liability, indemnification and jurisdiction issues defined therein. Any holder of this document is advised that information contained hereon reflects the Company's findings at the time of its intervention only and within the limits of Client's instructions, if any. The Company's sole responsibility is to its Client and this document does not exonerate parties to a transaction from exercising all their rights and obligations under the transaction documents. This document cannot be reproduced except in full, without prior written approval of the Company. Any unauthorized alteration, forgery or falsification of the content or appearance of this document is unlawful and offenders may be prosecuted to the fullest extent of the law.

**PROTECT TRANSACTOR TO THE PROTECT OF THE PROTECT OF

台灣檢驗科技股份有限公司



Page: 36 of 93

10 RADIATED BANDEDGE AND SPURIOUS EMISSION MEASUREMENT

10.1 Standard Applicable

In any 100 kHz bandwidth outside the frequency band in which the spread spectrum or digitally modulated intentional radiator is operating, the radio frequency power that is produced by the intentional radiator shall be at least 20 dB below that in the 100 kHz bandwidth within the band that contains the highest level of the desired power, based on either an RF conducted or a radiated measurement, provided the transmitter demonstrates compliance with the peak conducted power limits. In addition, radiated emissions which fall in the restricted bands must also comply with the §15.209 and RSS-Gen §8.9 Table 5 and 6 limit as below.

And according to §15.33(a) (1) & RSS-Gen §6.13.2.a for an intentional radiator operates below 10GHz, the frequency range of measurements: to the tenth harmonic of the highest fundamental frequency or to 40GHz, whichever is lower.

Frequency (MHz)	Field strength (microvolts/meter)	Distance (meters)
0.009-0.490	2400/F(kHz)	300
0.490-1.705	24000/F(kHz)	30
1.705-30	30	30
30-88	100	3
88-216	150	3
216-960	200	3
Above 960	500	3

Note:

1. The lower limit shall apply at the transition frequencies.

Unless otherwise stated the results shown in this test report refer only to the sample(s) tested and such sample(s) are retained for 90 days only.

除非另有說明,此報告結果僅對測試之樣品負責,同時此樣品僅保留90天。本報告未經本公司書面許可,不可部份複製

This document is issued by the Company subject to its General Conditions of Service printed overleaf, available on request or accessible at http://www.sgs.com.tw/Terms-and-Conditions and for electronic format documents, subject to Terms and Conditions for Electronic Documents at http://www.sgs.com.tw/Terms-and-Conditions. Attention is drawn to the limitation of liability, indemnification and jurisdiction issues defined therein. Any holder of this document is advised that information contained hereon reflects the Company's findings at the time of its intervention only and within the limits of Client's instructions, if any. The Company's sole responsibility is to its Client and this document does not exonerate parties to a transaction from exercising all their rights and obligations under the transaction documents. This document cannot be reproduced except in full, without prior written approval of the Company. Any unauthorized alteration, forgery or falsification of the content or appearance of this document is unloawfull and offenders may be prosecuted to the fullest extent of the law. of the content or appearance of this document is unlawful and offenders may be prosecuted to the fullest extent of the law.

No.134,Wu Kung Road, New Taipei Industrial Park, Wuku District, New Taipei City, Taiwan/新北市五股區新北產業園區五工路 134 號 t (886-2) 2299-3279 f (886-2) 2298-0488 www.sgs.com.tw



Page: 37 of 93

10.2 Measurement Equipment Used

	Radiated Emission Test Site: SAC C									
EQUIPMENT TYPE	MFR	MODEL NUM- BER	SERIAL NUMBER	LAST CAL.	CAL DUE.					
Broadband Antenna	TESEQ	CBL 6112D	35240	09/10/2021	09/09/2022					
Horn Antenna	Schwarzbeck	BBHA9170	184	12/11/2020	12/10/2021					
Horn Antenna	Schwarzbeck	BBHA9120D	1187	01/11/2021	01/10/2022					
Loop Antenna	ETS.LINDGREN	6502	143303	05/07/2021	05/06/2022					
EMI Test Re- ceiver	R&S	ESU 40	100363	04/28/2021	04/27/2022					
Pre-Amplifier	EMC Instru- ments	EMC330	980096	11/19/2020	11/18/2021					
Pre-Amplifier	EMC Instru- ments	EMC0011830	980199	11/19/2020	11/18/2021					
Pre-Amplifier	EMC Instru- ments	EMC184045B	980135	10/27/2021	10/26/2022					
Attenuator	Marvelous	WATT-218FS-10	RF20	11/19/2020	11/18/2021					
Band Rejec- tion Filter	Micro-Tronics	BRM50701-01	RF201	11/19/2020	11/18/2021					
Coaxial Cable	Huber Suhner	SUCOFLEX 104	MY17388/4	11/19/2020	11/18/2021					
Coaxial Cable	Huber Suhner	RG 214/U	W22.03	11/19/2020	11/18/2021					
Test Software	audix	e3	20923 sgs Ver.9	N.C.R	N.C.R					

Note: N.C.R refers to Not Calibrated Required.

Unless otherwise stated the results shown in this test report refer only to the sample(s) tested and such sample(s) are retained for 90 days only.

除非另有說明,此報告結果僅對測試之樣品負責,同時此樣品僅保留90天。本報告未經本公司書面許可,不可部份複製。

除非另有說明,此報告結果僅對測試之樣品負責,同時此樣品僅保留切失。本報告未經本公司書面許可,不可部份複製。
This document is issued by the Company subject to its General Conditions of Service printed overleaf, available on request or accessible at http://www.sgs.com.tw/Terms-and-Conditions. Attention is drawn to the limitation of liability, indemnification and jurisdiction issues defined therein. Any holder of this document is advised that information contained hereon reflects the Company's findings at the time of its intervention only and within the limits of Client's instructions, if any. The Company's sole responsibility is to its Client and this document does not exonerate parties to a transaction from exercising all their rights and obligations under the transaction documents. This document cannot be reproduced except in full, without prior written approval of the Company. Any unauthorized alteration, forgery or falsification of the content or appearance of this document is unlawful and offenders may be prosecuted to the fullest extent of the law.

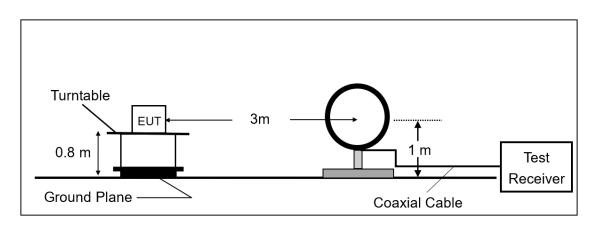
No.134,Wu Kung Road, New Taipei Industrial Park, Wuku District, New Taipei City, Taiwan/新北市五股區新北產業園區五工路 134 號 t (886-2) 2299-3279 f (886-2) 2298-0488 www.sgs.com.tw



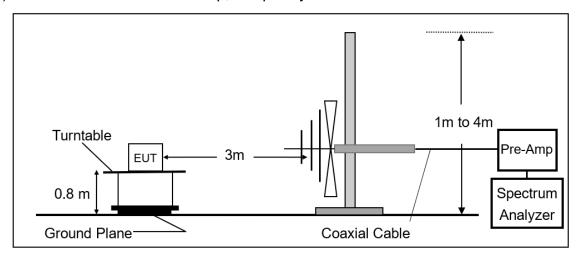
Page: 38 of 93

10.3 Test SET-UP

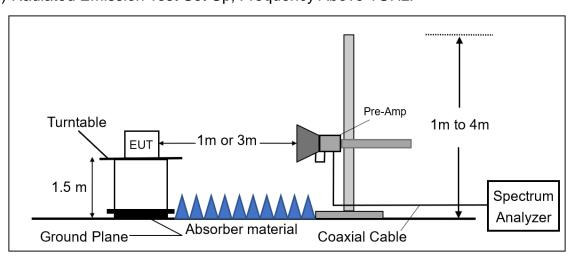
(A) Radiated Emission Test Set-Up, Frequency Below 30MHz.



(B) Radiated Emission Test Set-Up, Frequency From 30MHz to 1000MHz.



(C) Radiated Emission Test Set-Up, Frequency Above 1GHz.



Unless otherwise stated the results shown in this test report refer only to the sample(s) tested and such sample(s) are retained for 90 days only. 除非另有說明,此報告結果僅對測試之樣品負責,同時此樣品僅保留90天。本報告未經本公司書面許可,不可部份複製

This document is issued by the Company subject to its General Conditions of Service printed overleaf, available on request or accessible at http://www.sgs.com.tw/Terms-and-Conditions and for electronic format documents, subject to Terms and Conditions for Electronic Documents at http://www.sgs.com.tw/Terms-and-Conditions. Attention is drawn to the limitation of liability, indemnification and jurisdiction issues defined therein. Any holder of this document is advised that information contained hereon reflects the Company's findings at the time of its intervention only and within the limits of Client's instructions, if any. The Company's sole responsibility to its Client and this document does not exonerate parties to a transaction from exercising all their rights and obligations under the transaction documents. This document cannot be reproduced except in full, without prior written approval of the Company. Any unauthorized alteration, forgery or falsification of the content or appearance of this document is unlawful and offenders may be prosecuted to the fullest extent of the law.

**Second Strain Strai

No.134,Wu Kung Road, New Taipei Industrial Park, Wuku District, New Taipei City, Taiwan/新北市五股區新北產業園區五工路 134 號 www.sgs.com.tw



Page: 39 of 93

10.4 Measurement Procedure

- 1. The testing follows the Measurement Procedure of FCC KDB 558074 D01 DTS Meas. Guidance.
- 2. The EUT was placed on a turn table with 0.8m for frequency< 1GHz and 1.5m for frequency> 1GHz above ground plane.
- 3. The turn table shall rotate 360 degrees to determine the position of maximum emission level.
- 4. EUT is set 3m away from the receiving antenna which varied from 1m to 4m to find out the highest emissions.
- 5. Set the spectrum analyzer as RBW=100 kHz and VBW=300 kHz for Peak Detector (PK) at frequency between 30MHz and 1 GHz.
- 6. Use receiver mode as RBW=120 kHz for Quasi-peak (QP) at frequency between 30MHz and 1 GHz.
- 7. Set the spectrum analyzer as RBW=1 MHz, VBW=3 MHz for Maximum Emission Measurements at frequency above 1 GHz.
- 8. Set the spectrum analyzer as RBW=1 MHz, VBW=10 Hz (Duty cycle > 98%) or VBW ≥ 1/T (Duty cycle < 98%) for Average Emission Measurements at frequency above 1 GHz.
- 9. When measurement procedures for electric field radiated emissions above 1 GHz the EUT measurement is to be made "while keeping the antenna in the 'cone of radiation' from that area and pointed at the area both in azimuth and elevation, with polarization oriented for maximum response." is still within the 3dB illumination BW of the measurement antenna.
- Maximum procedure was performed on the six highest emissions to ensure EUT compliance.
- 11. And also, each emission was to be maximized by changing the polarization of receiving antenna both horizontal and vertical.
- 12. Repeat above procedures until all default test channel measured were complete.



Page: 40 of 93

10.5 Field Strength Calculation

The field strength is calculated by adding the Antenna Factor and Cable Factor and subtracting the Amplifier Gain and Duty Cycle Correction Factor (if any) from the measured reading. The basic equation with a sample calculation is as follows:

FS = RA + AF + CL - AG

Where FS = Field Strength

CL = Cable Attenuation Factor (Cable Loss)

RA = Reading Amplitude

AG = Amplifier Gain

AF = Antenna Factor

The limit of the emission level is expressed in dBuV/m, which converts 20*log(uV/m)

Actual $FS(dB\mu V/m) = SPA$. Reading level $(dB\mu V) + Factor(dB)$

 $Factor(dB) = Antenna\ Factor(dB\mu V/m) + Cable\ Loss(dB) - Pre_Amplifier\ Gain(dB)$

10.6 Test Results of Radiated Spurious Emissions from 9 kHz to 30 MHz

The low frequency, which started from 9 kHz to 30MHz, was pre-scanned and the result which was 20dB lower than the limit per 15.31(o) & RSS-GEN §6.13.2 was not reported.

Unless otherwise stated the results shown in this test report refer only to the sample(s) tested and such sample(s) are retained for 90 days only. 除非另有說明,此報告結果僅對測試之樣品負責,同時此樣品僅保留90天。本報告未經本公司書面許可,不可部份複製。

This document is issued by the Company subject to its General Conditions of Service printed overleaf, available on request or accessible at http://www.sgs.com.tw/Terms-and-Conditions and for electronic format documents, subject to Terms and Conditions for Electronic Documents at http://www.sgs.com.tw/Terms-and-Conditions. Attention is drawn to the limitation of liability, indemnification and jurisdiction issues defined therein. Any holder of this document is advised that information contained hereon reflects the Company's findings at the time of its intervention only and within the limits of Client's instructions, if any. The Company's sole responsibility to its Client and this document does not exonerate parties to a transaction from exercising all their rights and obligations under the transaction documents. This document cannot be reproduced except in full, without prior written approval of the Company. Any unauthorized alteration, forgery or falsification of the content or appearance of this document is unlawful and offenders may be prosecuted to the fullest extent of the law.

**Second Strain Strai

台灣檢驗科技股份有限公司

No.134,Wu Kung Road, New Taipei Industrial Park, Wuku District, New Taipei City, Taiwan/新北市五股區新北產業園區五工路 134 號 t (886-2) 2299-3279 f (886-2) 2298-0488 www.sgs.com.tw



Page: 41 of 93

10.7 **Measurement Result:**

10.7.1 **Radiated Band Edge Measurement Result**

MDBT53V

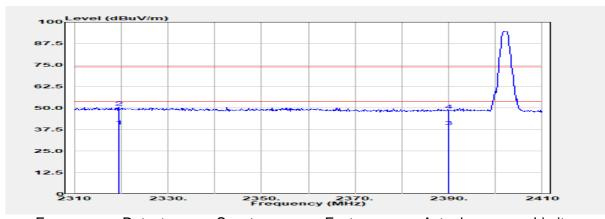
Report Number :E2/2021/A0088 Test Site :SAC C

Operation Mode :BLE 1M Test Date :2021-10-29

Temp./Humi. :19.4/74 Test Frequency :2402 MHz

Test Mode :BE CH LOW Antenna Pol. :Vertical

EUT Pol :E2 Plane :Andy Wang Engineer



Freq.	Detector Mode	Spectrum Reading Level	Factor	Actual FS	Limit @3m	Margin
MHz	PK/QP/AV	dΒμV	dB	dBµV/m	dBμV/m	dB
2319.455	Average	33.89	5.82	39.71	54.00	-14.29
2319.455	Peak	44.74	5.82	50.56	74.00	-23.44
2390.000	Average	34.22	5.18	39.40	54.00	-14.60
2390.000	Peak	43.62	5.18	48.80	74.00	-25.20

Unless otherwise stated the results shown in this test report refer only to the sample(s) tested and such sample(s) are retained for 90 days only.

除非另有說明,此報告結果僅對測試之樣品負責,同時此樣品僅保留90天。本報告未經本公司書面許可,不可部份複製。

This document is issued by the Company subject to its General Conditions of Service printed overleaf, available on request or accessible at http://www.sgs.com.tw/Terms-and-Conditions and for electronic format documents, subject to Terms and Conditions for Electronic Documents at http://www.sgs.com.tw/Terms-and-Conditions. Attention is drawn to the limitation of liability, indemnification and jurisdiction issues defined therein. Any holder of this document is advised that information contained hereon reflects the Company's findings at the time of its intervention only and within the limits of Client's instructions, if any. The Company's sole responsibility to its Client and this document does not exonerate parties to a transaction from exercising all their rights and obligations under the transaction documents. This document cannot be reproduced except in full, without prior written approval of the Company. Any unauthorized alteration, forgery or falsification of the content or appearance of this document is unlawful and offenders may be prosecuted to the fullest extent of the law.

**Second Strain Strai

No.134,Wu Kung Road, New Taipei Industrial Park, Wuku District, New Taipei City, Taiwan/新北市五股區新北產業園區五工路 134 號 www.sgs.com.tw



Page: 42 of 93

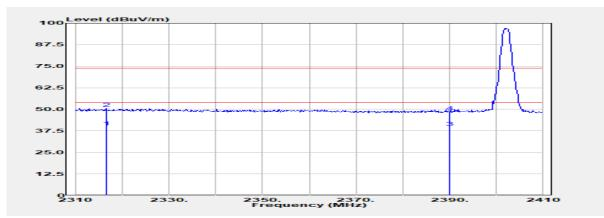
Report Number :E2/2021/A0088 Test Site :SAC C

Operation Mode :BLE 1M Test Date :2021-10-29

Test Frequency :2402 MHz Temp./Humi. :19.4/74

:BE CH LOW Test Mode Antenna Pol. :Horizontal

EUT Pol :E2 Plane :Andy Wang Engineer



Freq.	Detector Mode	Spectrum Reading Level	Factor	Actual FS	Limit @3m	Margin
MHz	PK/QP/AV	dΒμV	dB	dBµV/m	dBμV/m	dB
2316.571	Average	34.18	5.79	39.97	54.00	-14.03
2316.571	Peak	44.92	5.79	50.71	74.00	-23.29
2390.000	Average	34.33	5.18	39.51	54.00	-14.49
2390.000	Peak	43.43	5.18	48.61	74.00	-25.39

Unless otherwise stated the results shown in this test report refer only to the sample(s) tested and such sample(s) are retained for 90 days only. 除非另有說明,此報告結果僅對測試之樣品負責,同時此樣品僅保留90天。本報告未經本公司書面許可,不可部份複製。



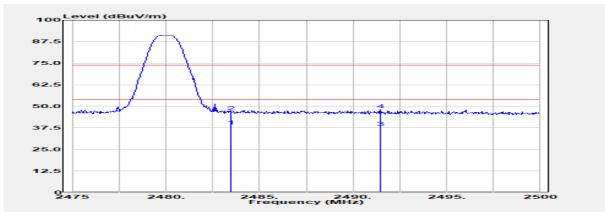
Page: 43 of 93

Report Number :E2/2021/A0088 Test Site :SAC C

Operation Mode :BLE 1M Test Date :2021-10-29

Test Frequency :2480 MHz Temp./Humi. :19.4/74 Test Mode :BE CH HIGH Antenna Pol. :Vertical

EUT Pol :E2 Plane :Andy Wang Engineer



Freq.	Detector Mode	Spectrum Reading Level	Factor	Actual FS	Limit @3m	Margin
MHz	PK/QP/AV	dBμV	dB	dBµV/m	dBμV/m	dB
2483.500	Average	34.59	4.04	38.63	54.00	-15.37
2483.500	Peak	42.87	4.04	46.91	74.00	-27.09
2491.466	Average	33.84	3.89	37.73	54.00	-16.27
2491.466	Peak	44.24	3.89	48.13	74.00	-25.87

Unless otherwise stated the results shown in this test report refer only to the sample(s) tested and such sample(s) are retained for 90 days only. 除非另有說明,此報告結果僅對測試之樣品負責,同時此樣品僅保留90天。本報告未經本公司書面許可,不可部份複製。



Page: 44 of 93

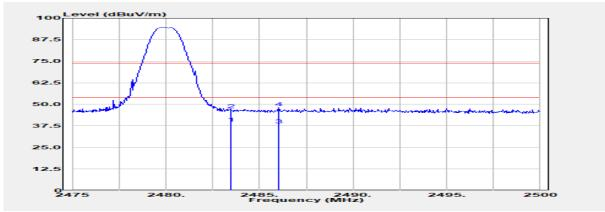
Report Number :E2/2021/A0088 Test Site :SAC C

Operation Mode :BLE 1M Test Date :2021-10-29

Test Frequency :2480 MHz Temp./Humi. :19.4/74

Test Mode :BE CH HIGH Antenna Pol. :Horizontal

EUT Pol :E2 Plane Engineer :Andy Wang



Freq.	Detector Mode	Spectrum Reading Level	Factor	Actual FS	Limit @3m	Margin
MHz	PK/QP/AV	dΒμV	dB	dBµV/m	dBµV/m	dB
2483.500	Average	34.94	4.04	38.98	54.00	-15.02
2483.500	Peak	42.93	4.04	46.97	74.00	-27.03
2486.058	Average	33.96	4.01	37.97	54.00	-16.03
2486.058	Peak	44.04	4.01	48.05	74.00	-25.95

Unless otherwise stated the results shown in this test report refer only to the sample(s) tested and such sample(s) are retained for 90 days only. 除非另有說明,此報告結果僅對測試之樣品負責,同時此樣品僅保留90天。本報告未經本公司書面許可,不可部份複製。



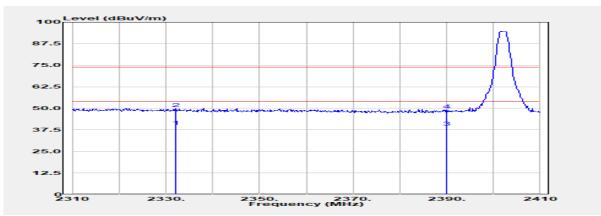
Page: 45 of 93

Report Number :E2/2021/A0088 Test Site :SAC C

Operation Mode :BLE 2M Test Date :2021-10-29

Test Frequency :2402 MHz Temp./Humi. :19.4/74 :BE CH LOW Test Mode Antenna Pol. :Vertical

EUT Pol :E2 Plane :Andy Wang Engineer



Freq.	Detector Mode	Spectrum Reading Level	Factor	Actual FS	Limit @3m	Margin
MHz	PK/QP/AV	dΒμV	dB	dBµV/m	dBμV/m	dB
2332.115	Average	33.90	5.60	39.50	54.00	-14.50
2332.115	Peak	44.29	5.60	49.89	74.00	-24.11
2390.000	Average	33.93	5.18	39.11	54.00	-14.89
2390.000	Peak	43.98	5.18	49.16	74.00	-24.84

Unless otherwise stated the results shown in this test report refer only to the sample(s) tested and such sample(s) are retained for 90 days only. 除非另有說明,此報告結果僅對測試之樣品負責,同時此樣品僅保留90天。本報告未經本公司書面許可,不可部份複製。



Page: 46 of 93

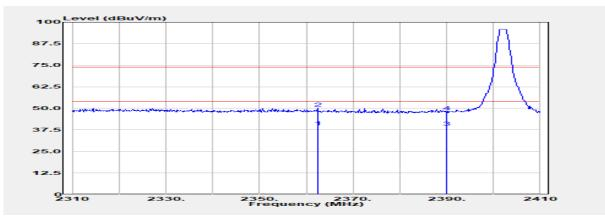
Report Number :E2/2021/A0088 Test Site :SAC C

Operation Mode :BLE 2M Test Date :2021-10-29

Test Frequency :2402 MHz Temp./Humi. :19.4/74

Test Mode :BE CH LOW Antenna Pol. :Horizontal

EUT Pol :E2 Plane :Andy Wang Engineer



Freq.	Detector Mode	Spectrum Reading Level	Factor	Actual FS	Limit @3m	Margin
MHz	PK/QP/AV	dΒμV	dB	dBµV/m	dBµV/m	dB
2362.404	Average	33.89	5.34	39.23	54.00	-14.77
2362.404	Peak	44.77	5.34	50.12	74.00	-23.88
2390.000	Average	33.90	5.18	39.08	54.00	-14.92
2390.000	Peak	42.91	5.18	48.09	74.00	-25.91

Unless otherwise stated the results shown in this test report refer only to the sample(s) tested and such sample(s) are retained for 90 days only. 除非另有說明,此報告結果僅對測試之樣品負責,同時此樣品僅保留90天。本報告未經本公司書面許可,不可部份複製。



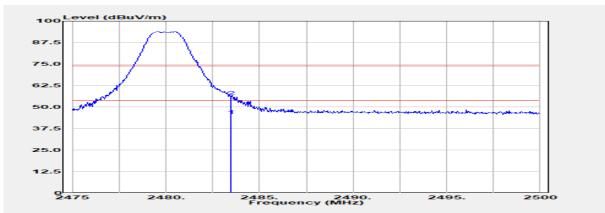
Page: 47 of 93

Report Number :E2/2021/A0088 Test Site :SAC C

Operation Mode: BLE 2M Test Date :2021-10-29

Test Frequency :2480 MHz Temp./Humi. :19.4/74 Test Mode :BE CH HIGH Antenna Pol. :Vertical

EUT Pol :E2 Plane :Andy Wang Engineer



Freq.	Detector Mode	Spectrum Reading Level	Factor	Actual FS	Limit @3m	Margin
MHz	PK/QP/AV	dΒμV	dB	dBµV/m	dBμV/m	dB
2483.500	Average	41.06	4.04	45.10	54.00	-8.90
2483.500	Peak	52.11	4.04	56.15	74.00	-17.85

Unless otherwise stated the results shown in this test report refer only to the sample(s) tested and such sample(s) are retained for 90 days only. 除非另有說明,此報告結果僅對測試之樣品負責,同時此樣品僅保留90天。本報告未經本公司書面許可,不可部份複製。



Page: 48 of 93

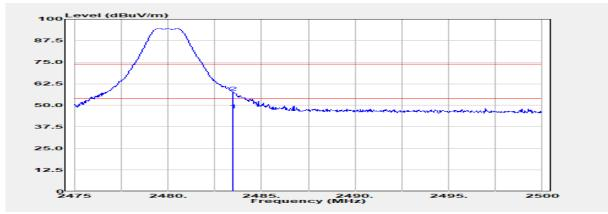
Report Number :E2/2021/A0088 Test Site :SAC C

Operation Mode :BLE 2M Test Date :2021-10-29

Test Frequency :2480 MHz Temp./Humi. :19.4/74

Test Mode :BE CH HIGH Antenna Pol. :Horizontal

EUT Pol :E2 Plane :Andy Wang Engineer



Freq.	Detector Mode	Spectrum Reading Level	Factor	Actual FS	Limit @3m	Margin
MHz	PK/QP/AV	dΒμV	dB	dBµV/m	dBµV/m	dB
2483.500	Average	43.35	4.04	47.39	54.00	-6.61
2483.500	Peak	53.70	4.04	57.73	74.00	-16.27

Unless otherwise stated the results shown in this test report refer only to the sample(s) tested and such sample(s) are retained for 90 days only. 除非另有說明,此報告結果僅對測試之樣品負責,同時此樣品僅保留90天。本報告未經本公司書面許可,不可部份複製。



Page: 49 of 93

MDBT53V-P

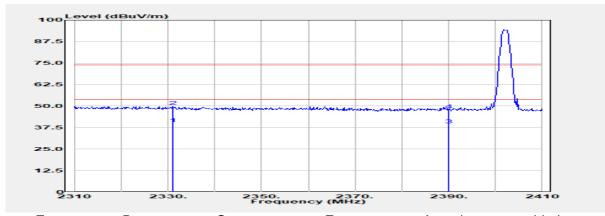
Test Site Report Number :E2/2021/A0088 :SAC C

Operation Mode :BLE 1M Test Date :2021-10-29

Test Frequency :2402 MHz Temp./Humi. :19.4/74

Test Mode :BE CH LOW Antenna Pol. :Vertical

EUT Pol :E2 Plane Engineer :Andy Wang



Freq.	Detector Mode	Spectrum Reading Level	Factor	Actual FS	Limit @3m	Margin
MHz	PK/QP/AV	dΒμV	dB	dBµV/m	dBµV/m	dB
2331.154	Average	34.16	5.65	39.81	54.00	-14.19
2331.154	Peak	44.21	5.65	49.85	74.00	-24.15
2390.000	Average	34.04	5.18	39.22	54.00	-14.78
2390.000	Peak	42.70	5.18	47.88	74.00	-26.12

Unless otherwise stated the results shown in this test report refer only to the sample(s) tested and such sample(s) are retained for 90 days only. 除非另有說明,此報告結果僅對測試之樣品負責,同時此樣品僅保留90天。本報告未經本公司書面許可,不可部份複製。

This document is issued by the Company subject to its General Conditions of Service printed overleaf, available on request or accessible at http://www.sgs.com.tw/Terms-and-Conditions and for electronic format documents, subject to Terms and Conditions for Electronic Documents at http://www.sgs.com.tw/Terms-and-Conditions. Attention is drawn to the limitation of liability, indemnification and jurisdiction issues defined therein. Any holder of this document is advised that information contained hereon reflects the Company's findings at the time of its intervention only and within the limits of Client's instructions, if any. The Company's sole responsibility to its Client and this document does not exonerate parties to a transaction from exercising all their rights and obligations under the transaction documents. This document cannot be reproduced except in full, without prior written approval of the Company. Any unauthorized alteration, forgery or falsification of the content or appearance of this document is unlawful and offenders may be prosecuted to the fullest extent of the law.

**Second Strain Strai

No.134,Wu Kung Road, New Taipei Industrial Park, Wuku District, New Taipei City, Taiwan/新北市五股區新北產業園區五工路 134 號 www.sgs.com.tw



Page: 50 of 93

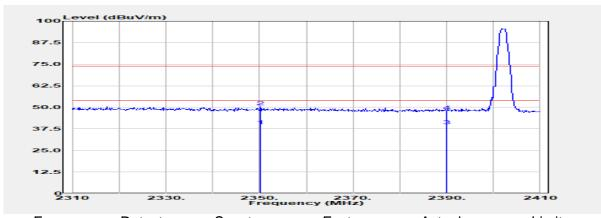
Report Number :E2/2021/A0088 Test Site :SAC C

Operation Mode :BLE 1M Test Date :2021-10-29

Test Frequency :2402 MHz Temp./Humi. :19.4/74

:BE CH LOW Test Mode Antenna Pol. :Horizontal

EUT Pol :E2 Plane :Andy Wang Engineer



Freq.	Detector Mode	Spectrum Reading Level	Factor	Actual FS	Limit @3m	Margin
MHz	PK/QP/AV	dΒμV	dB	dBµV/m	dBµV/m	dB
2350.224	Average	33.98	5.38	39.36	54.00	-14.64
2350.224	Peak	45.07	5.38	50.44	74.00	-23.56
2390.000	Average	34.15	5.18	39.33	54.00	-14.67
2390.000	Peak	42.81	5.18	47.99	74.00	-26.01

Unless otherwise stated the results shown in this test report refer only to the sample(s) tested and such sample(s) are retained for 90 days only. 除非另有說明,此報告結果僅對測試之樣品負責,同時此樣品僅保留90天。本報告未經本公司書面許可,不可部份複製。



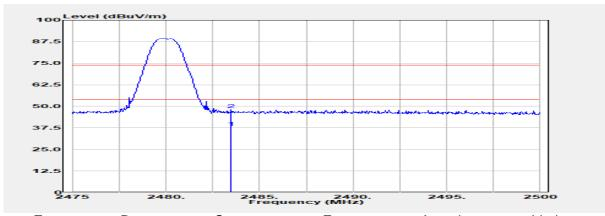
Page: 51 of 93

Report Number :E2/2021/A0088 Test Site :SAC C

Operation Mode :BLE 1M Test Date :2021-10-29

Test Frequency :2480 MHz Temp./Humi. :19.4/74
Test Mode :BE CH HIGH Antenna Pol. :Vertical

EUT Pol :E2 Plane Engineer :Andy Wang



Freq.	Detector Mode	Spectrum Reading Level	Factor	Actual FS	Limit @3m	Margin
MHz	PK/QP/AV	dBμV	dB	dBµV/m	dBµV/m	dB
2483.500	Average	33.93	4.04	37.97	54.00	-16.03
2483.500	Peak	44.01	4.04	48.05	74.00	-25.95

Unless otherwise stated the results shown in this test report refer only to the sample(s) tested and such sample(s) are retained for 90 days only. 除非另有說明,此報告結果僅對測試之樣品負責,同時此樣品僅保留90天。本報告未經本公司書面許可,不可部份複製。

This document is issued by the Company subject to its General Conditions of Service printed overleaf, available on request or accessible at http://www.sgs.com.tw/Terms-and-Conditions and for electronic format documents, subject to Terms and Conditions for Electronic Documents at http://www.sgs.com.tw/Terms-and-Conditions. Attention is drawn to the limitation of liability, indemnification and jurisdiction issues defined therein. Any holder of this document is advised that information contained hereon reflects the Company's findings at the time of its intervention only and within the limits of Client's instructions, if any. The Company's sole responsibility to its Client and this document does not exonerate parties to a transaction from exercising all their rights and obligations under the transaction documents. This document cannot be reproduced except in full, without prior written approval of the Company. Any unauthorized alteration, forgery or falsification of the content or appearance of this document is unlawful and offenders may be prosecuted to the fullest extent of the law.

**Second Strain Strai

Ltd. No.134,Wu Kung Road, New Taipei Industrial Park, Wuku District, New Taipei City, Taiwan/新北市五股區新北產業園區五工路 134 號



Page: 52 of 93

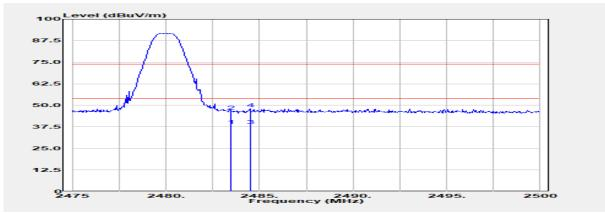
Report Number :E2/2021/A0088 Test Site :SAC C

Operation Mode :BLE 1M Test Date :2021-10-29

Test Frequency :2480 MHz Temp./Humi. :19.4/74

Test Mode :BE CH HIGH Antenna Pol. :Horizontal

EUT Pol :E2 Plane :Andy Wang Engineer



Freq.	Detector Mode	Spectrum Reading Level	Factor	Actual FS	Limit @3m	Margin
MHz	PK/QP/AV	dBμV	dB	dBµV/m	dBμV/m	dB
2483.500	Average	34.29	4.04	38.33	54.00	-15.67
2483.500	Peak	42.59	4.04	46.63	74.00	-27.37
2484.495	Average	34.32	4.03	38.35	54.00	-15.65
2484.495	Peak	43.98	4.03	48.00	74.00	-26.00

Unless otherwise stated the results shown in this test report refer only to the sample(s) tested and such sample(s) are retained for 90 days only. 除非另有說明,此報告結果僅對測試之樣品負責,同時此樣品僅保留90天。本報告未經本公司書面許可,不可部份複製。



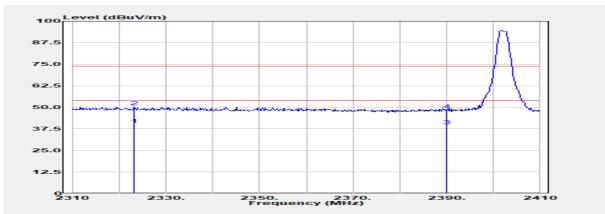
Page: 53 of 93

Report Number :E2/2021/A0088 Test Site :SAC C

Operation Mode :BLE 2M Test Date :2021-10-29

Test Frequency :2402 MHz Temp./Humi. :19.4/74 Test Mode :BE CH LOW Antenna Pol. :Vertical

EUT Pol :E2 Plane Engineer :Andy Wang



Freq.	Detector Mode	Spectrum Reading Level	Factor	Actual FS	Limit @3m	Margin
MHz	PK/QP/AV	dBμV	dB	dBµV/m	dBµV/m	dB
2323.301	Average	34.31	5.78	40.09	54.00	-13.91
2323.301	Peak	44.57	5.78	50.34	74.00	-23.66
2390.000	Average	34.21	5.18	39.39	54.00	-14.61
2390.000	Peak	43.36	5.18	48.54	74.00	-25.46

Unless otherwise stated the results shown in this test report refer only to the sample(s) tested and such sample(s) are retained for 90 days only. 除非另有說明,此報告結果僅對測試之樣品負責,同時此樣品僅保留90天。本報告未經本公司書面許可,不可部份複製。



Page: 54 of 93

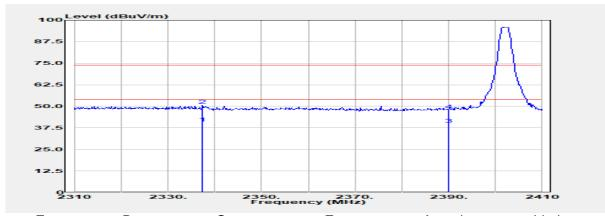
Report Number :E2/2021/A0088 Test Site :SAC C

Operation Mode :BLE 2M Test Date :2021-10-29

Test Frequency :2402 MHz Temp./Humi. :19.4/74

:BE CH LOW Test Mode Antenna Pol. :Horizontal

EUT Pol :E2 Plane :Andy Wang Engineer



Freq.	Detector Mode	Spectrum Reading Level	Factor	Actual FS	Limit @3m	Margin
MHz	PK/QP/AV	dΒμV	dB	dBµV/m	dBµV/m	dB
2337.404	Average	35.10	5.36	40.46	54.00	-13.54
2337.404	Peak	45.16	5.36	50.52	74.00	-23.48
2390.000	Average	34.30	5.18	39.48	54.00	-14.52
2390.000	Peak	42.76	5.18	47.94	74.00	-26.06

Unless otherwise stated the results shown in this test report refer only to the sample(s) tested and such sample(s) are retained for 90 days only. 除非另有說明,此報告結果僅對測試之樣品負責,同時此樣品僅保留90天。本報告未經本公司書面許可,不可部份複製。



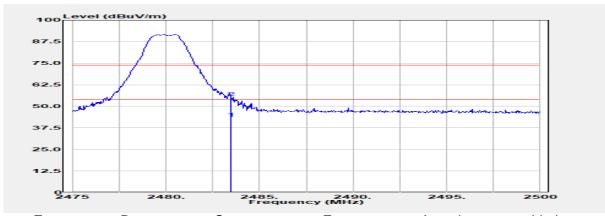
Page: 55 of 93

Report Number :E2/2021/A0088 Test Site :SAC C

Operation Mode :BLE 2M Test Date :2021-10-29

Test Frequency :2480 MHz Temp./Humi. :19.4/74 Test Mode :BE CH HIGH Antenna Pol. :Vertical

EUT Pol :E2 Plane :Andy Wang Engineer



Freq.	Detector Mode	Spectrum Reading Level	Factor	Actual FS	Limit @3m	Margin
MHz	PK/QP/AV	dΒμV	dB	dBµV/m	dBµV/m	dB
2483.500	Average	39.14	4.04	43.18	54.00	-10.82
2483.500	Peak	51.19	4.04	55.23	74.00	-18.77

Unless otherwise stated the results shown in this test report refer only to the sample(s) tested and such sample(s) are retained for 90 days only. 除非另有說明,此報告結果僅對測試之樣品負責,同時此樣品僅保留90天。本報告未經本公司書面許可,不可部份複製。



Page: 56 of 93

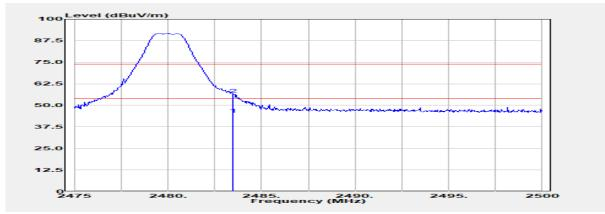
Report Number :E2/2021/A0088 Test Site :SAC C

Operation Mode :BLE 2M Test Date :2021-10-29

Test Frequency :2480 MHz Temp./Humi. :19.4/74

Test Mode :BE CH HIGH Antenna Pol. :Horizontal

EUT Pol :E2 Plane :Andy Wang Engineer



Freq	. Detector Mode	Spectrum Reading Level	Factor	Actual FS	Limit @3m	Margin
MHz	PK/QP/AV	dΒμV	dB	dBµV/m	dBµV/m	dB
						_
2483.5	00 Average	40.78	4.04	44.82	54.00	-9.18
2483.5	00 Peak	52.28	4.04	56.32	74.00	-17.68

Unless otherwise stated the results shown in this test report refer only to the sample(s) tested and such sample(s) are retained for 90 days only. 除非另有說明,此報告結果僅對測試之樣品負責,同時此樣品僅保留90天。本報告未經本公司書面許可,不可部份複製。



Page: 57 of 93

10.7.2 **Radiated Spurious Emission**

MDBT53V

Report Number :E2/2021/A0088 Test Site :SAC C

Operation Mode :BLE 1M Test Date :2021-10-28

Temp./Humi. :23.3/58 Test Frequency :2442 MHz Test Mode :TX CH MID Antenna Pol. :Vertical

EUT Pol :E2 Plane Engineer :Andy Wang



Freq.	Detector Mode	Spectrum Reading Level	Factor	Actual FS	Limit @3m	Margin
MHz	PK/QP/AV	dΒμ̈V	dB	dΒμV/m	dBμV/m	dB
101.506	Peak	38.36	-19.52	18.84	43.50	-24.66
260.064	Peak	31.33	-14.97	16.36	46.00	-29.64
415.513	Peak	31.22	-11.70	19.53	46.00	-26.47
541.426	Peak	31.39	-9.42	21.97	46.00	-24.03
769.936	Peak	33.78	-7.91	25.86	46.00	-20.14
953.365	Peak	29.89	-5.22	24.67	46.00	-21.33

Unless otherwise stated the results shown in this test report refer only to the sample(s) tested and such sample(s) are retained for 90 days only. 除非另有說明,此報告結果僅對測試之樣品負責,同時此樣品僅保留90天。本報告未經本公司書面許可,不可部份複製。

This document is issued by the Company subject to its General Conditions of Service printed overleaf, available on request or accessible at http://www.sgs.com.tw/Terms-and-Conditions and for electronic format documents, subject to Terms and Conditions for Electronic Documents at http://www.sgs.com.tw/Terms-and-Conditions. Attention is drawn to the limitation of liability, indemnification and jurisdiction issues defined therein. Any holder of this document is advised that information contained hereon reflects the Company's findings at the time of its intervention only and within the limits of Client's instructions, if any. The Company's sole responsibility to its Client and this document does not exonerate parties to a transaction from exercising all their rights and obligations under the transaction documents. This document cannot be reproduced except in full, without prior written approval of the Company. Any unauthorized alteration, forgery or falsification of the content or appearance of this document is unlawful and offenders may be prosecuted to the fullest extent of the law.

**Second Strain Strai

No.134,Wu Kung Road, New Taipei Industrial Park, Wuku District, New Taipei City, Taiwan/新北市五股區新北產業園區五工路 134 號 t (886-2) 2299-3279 www.sgs.com.tw



Page: 58 of 93

Report Number :E2/2021/A0088 Test Site :SAC C

Operation Mode :BLE 1M Test Date :2021-10-28

Test Frequency :2442 MHz Temp./Humi. :23.3/58

Test Mode :TX CH MID Antenna Pol. :Horizontal

EUT Pol :E2 Plane :Andy Wang Engineer



Detector Mode	Spectrum Reading Level	Factor	Actual FS	Limit @3m	Margin
PK/QP/AV	dBµV	dB	dBμV/m	dBµV/m	dB
Peak	42.44	-20.32	22.12	43.50	-21.38
Peak	31.98	-15.40	16.58	46.00	-29.42
Peak	30.52	-8.79	21.72	46.00	-24.28
Peak	30.99	-8.36	22.62	46.00	-23.38
Peak	30.52	-6.39	24.12	46.00	-21.88
Peak	31.14	-5.51	25.63	54.00	-28.37
	Mode PK/QP/AV Peak Peak Peak Peak Peak Peak Peak	Mode PK/QP/AV Reading Level dBµV Peak 42.44 Peak 31.98 Peak 30.52 Peak 30.99 Peak 30.52	Mode PK/QP/AV Reading Level dBμV dB Peak 42.44 -20.32 Peak 31.98 -15.40 Peak 30.52 -8.79 Peak 30.99 -8.36 Peak 30.52 -6.39	Mode PK/QP/AV Reading Level dBμV FS dBμV/m Peak 42.44 -20.32 22.12 Peak 31.98 -15.40 16.58 Peak 30.52 -8.79 21.72 Peak 30.99 -8.36 22.62 Peak 30.52 -6.39 24.12	Mode PK/QP/AV Reading Level dBμV FS dBμV/m @3m dBμV/m Peak 42.44 -20.32 22.12 43.50 Peak 31.98 -15.40 16.58 46.00 Peak 30.52 -8.79 21.72 46.00 Peak 30.99 -8.36 22.62 46.00 Peak 30.52 -6.39 24.12 46.00

Unless otherwise stated the results shown in this test report refer only to the sample(s) tested and such sample(s) are retained for 90 days only. 除非另有說明,此報告結果僅對測試之樣品負責,同時此樣品僅保留90天。本報告未經本公司書面許可,不可部份複製。

This document is issued by the Company subject to its General Conditions of Service printed overleaf, available on request or accessible at http://www.sgs.com.tw/Terms-and-Conditions and for electronic format documents, subject to Terms and Conditions for Electronic Documents at http://www.sgs.com.tw/Terms-and-Conditions. Attention is drawn to the limitation of liability, indemnification and jurisdiction issues defined therein. Any holder of this document is advised that information contained hereon reflects the Company's findings at the time of its intervention only and within the limits of Client's instructions, if any. The Company's sole responsibility is to its Client and this document does not exonerate parties to a transaction from exercising all their rights and obligations under the transaction documents. This document cannot be reproduced except in full, without prior written approval of the Company. Any unauthorized alteration, forgery or falsification of the content or appearance of this document is unlawful and offenders may be prosecuted to the fullest extent of the law.

**PROSECUTE: This problem of the Company and the proble

No.134,Wu Kung Road, New Taipei Industrial Park, Wuku District, New Taipei City, Taiwan/新北市五股區新北產業園區五工路 134 號 www.sgs.com.tw



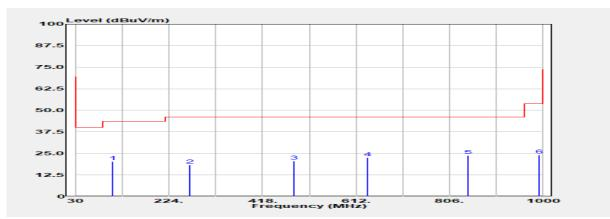
Page: 59 of 93

Report Number :E2/2021/A0088 Test Site :SAC C

Operation Mode :BLE 2M Test Date :2021-10-28

Test Frequency :2442 MHz Temp./Humi. :23.3/58 Test Mode :TX CH MID Antenna Pol. :Vertical

EUT Pol :E2 Plane :Andy Wang Engineer



Detector Mode	Spectrum Reading Level	Factor	Actual FS	Limit @3m	Margin
PK/QP/AV	dΒμV	dB	dBµV/m	dBµV/m	dB
Peak	38.77	-18.50	20.27	43.50	-23.23
Peak	33.79	-15.50	18.28	46.00	-27.72
Peak	31.06	-10.50	20.56	46.00	-25.44
Peak	30.74	-8.16	22.57	46.00	-23.43
Peak	30.20	-6.47	23.73	46.00	-22.27
Peak	28.77	-4.79	23.98	54.00	-30.02
	Mode PK/QP/AV Peak Peak Peak Peak Peak	Mode PK/QP/AV Reading Level dBμV Peak 38.77 Peak 33.79 Peak 31.06 Peak 30.74 Peak 30.20	Mode PK/QP/AV Reading Level dBμV dB Peak 38.77 -18.50 Peak 33.79 -15.50 Peak 31.06 -10.50 Peak 30.74 -8.16 Peak 30.20 -6.47	Mode PK/QP/AV Reading Level dBμV FS dBμV/m Peak 38.77 -18.50 20.27 Peak 33.79 -15.50 18.28 Peak 31.06 -10.50 20.56 Peak 30.74 -8.16 22.57 Peak 30.20 -6.47 23.73	Mode PK/QP/AV Reading Level dBμV FS dBμV/m @3m dBμV/m Peak 38.77 -18.50 20.27 43.50 Peak 33.79 -15.50 18.28 46.00 Peak 31.06 -10.50 20.56 46.00 Peak 30.74 -8.16 22.57 46.00 Peak 30.20 -6.47 23.73 46.00

Unless otherwise stated the results shown in this test report refer only to the sample(s) tested and such sample(s) are retained for 90 days only.

除非另有說明,此報告結果僅對測試之樣品負責,同時此樣品僅保留90天。本報告未經本公司書面許可,不可部份複製。

This document is issued by the Company subject to its General Conditions of Service printed overleaf, available on request or accessible at http://www.sgs.com.tw/Terms-and-Conditions and for electronic format documents, subject to Terms and Conditions for Electronic Documents at http://www.sgs.com.tw/Terms-and-Conditions. Attention is drawn to the limitation of liability, indemnification and jurisdiction issues defined therein. Any holder of this document is advised that information contained hereon reflects the Company's findings at the time of its intervention only and within the limits of Client's instructions, if any. The Company's sole responsibility is to its Client and this document does not exonerate parties to a transaction from exercising all their rights and obligations under the transaction documents. This document cannot be reproduced except in full, without prior written approval of the Company. Any unauthorized alteration, forgery or falsification of the content or appearance of this document is unlawful and offenders may be prosecuted to the fullest extent of the law.

**PROSECUTE: This problem of the Company and the proble



Page: 60 of 93

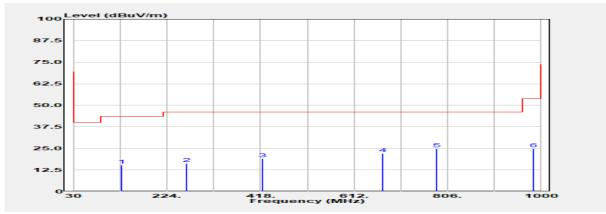
Report Number :E2/2021/A0088 Test Site :SAC C

Operation Mode :BLE 2M Test Date :2021-10-28

Test Frequency :2442 MHz Temp./Humi. :23.3/58

Test Mode :TX CH MID Antenna Pol. :Horizontal

EUT Pol :E2 Plane :Andy Wang Engineer



Freq.	Detector Mode	Spectrum Reading Level	Factor	Actual FS	Limit @3m	Margin
MHz	PK/QP/AV	dBµV	dB	dΒμV/m	dBµV/m	dB
129.487	Peak	32.11	-16.89	15.22	43.50	-28.28
264.728	Peak	31.52	-15.33	16.19	46.00	-29.81
421.731	Peak	30.83	-11.70	19.13	46.00	-26.87
672.003	Peak	30.46	-8.42	22.04	46.00	-23.96
783.926	Peak	31.74	-6.93	24.81	46.00	-21.19
982.901	Peak	29.79	-5.03	24.76	54.00	-29.24

Unless otherwise stated the results shown in this test report refer only to the sample(s) tested and such sample(s) are retained for 90 days only. 除非另有說明,此報告結果僅對測試之樣品負責,同時此樣品僅保留90天。本報告未經本公司書面許可,不可部份複製。



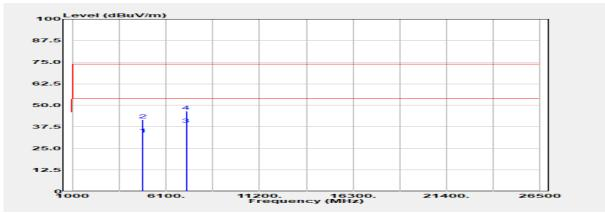
Page: 61 of 93

Report Number :E2/2021/A0088 Test Site :SAC C

Operation Mode :BLE 1M Test Date :2021-10-29

Test Frequency :2402 MHz Temp./Humi. :23.3/58 Test Mode :TX CH LOW Antenna Pol. :Vertical

EUT Pol :E2 Plane :Andy Wang Engineer



_	_	_	_			
Freq.	Detector	Spectrum	Factor	Actual	Limit	Margin
•	Mode	Reading Level		FS	@3m	O
		•		_	_	
MHz	PK/QP/AV	dBµV	dB	dBµV/m	dBµV/m	dB
		•		•	•	
4804.000	Average	22.56	10.87	33.43	54.00	-20.57
	•					
4804.000	Peak	30.65	10.87	41.52	74.00	-32.48
7206.000	Average	21.84	17.27	39.11	54.00	-14.89
7200.000	Average	=	11.21	00.11	5 4 .00	17.00
7206.000	Peak	29.38	17.27	46.65	74.00	-27.35

Unless otherwise stated the results shown in this test report refer only to the sample(s) tested and such sample(s) are retained for 90 days only. 除非另有說明,此報告結果僅對測試之樣品負責,同時此樣品僅保留90天。本報告未經本公司書面許可,不可部份複製。



Page: 62 of 93

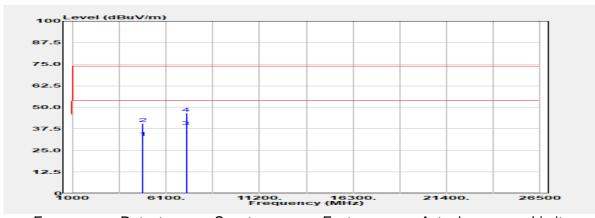
Report Number :E2/2021/A0088 Test Site :SAC C

Operation Mode :BLE 1M Test Date :2021-10-29

Test Frequency :2402 MHz Temp./Humi. :23.3/58

Test Mode :TX CH LOW Antenna Pol. :Horizontal

EUT Pol :E2 Plane :Andy Wang Engineer



Freq.	Detector Mode	Spectrum Reading Level	Factor	Actual FS	Limit @3m	Margin
MHz	PK/QP/AV	dΒμV	dB	dBµV/m	dBµV/m	dB
4804.000	Average	21.77	10.87	32.64	54.00	-21.36
4804.000	Peak	29.75	10.87	40.62	74.00	-33.38
7206.000	Average	21.53	17.27	38.80	54.00	-15.20
7206.000	Peak	29.39	17.27	46.67	74.00	-27.33

Unless otherwise stated the results shown in this test report refer only to the sample(s) tested and such sample(s) are retained for 90 days only. 除非另有說明,此報告結果僅對測試之樣品負責,同時此樣品僅保留90天。本報告未經本公司書面許可,不可部份複製。



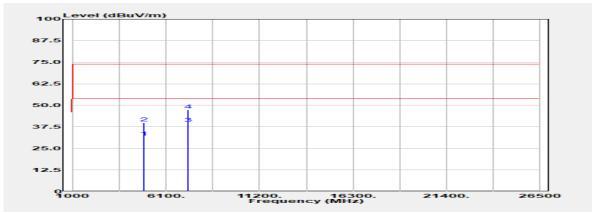
Page: 63 of 93

Report Number :E2/2021/A0088 Test Site :SAC C

Operation Mode :BLE 1M Test Date :2021-10-29

Test Frequency :2442 MHz Temp./Humi. :23.3/58 Test Mode :TX CH MID Antenna Pol. :Vertical

EUT Pol :E2 Plane :Andy Wang Engineer



Freq.	Detector Mode	Spectrum Reading Level	Factor	Actual FS	Limit @3m	Margin
MHz	PK/QP/AV	dΒμV	dB	dBμV/m	dBμV/m	dB
4884.000	Average	21.47	10.16	31.63	54.00	-22.37
4884.000	Peak	29.70	10.16	39.86	74.00	-34.14
7326.000	Average	21.28	18.20	39.48	54.00	-14.52
7326.000	Peak	29.25	18.20	47.45	74.00	-26.55

Unless otherwise stated the results shown in this test report refer only to the sample(s) tested and such sample(s) are retained for 90 days only. 除非另有說明,此報告結果僅對測試之樣品負責,同時此樣品僅保留90天。本報告未經本公司書面許可,不可部份複製。



Page: 64 of 93

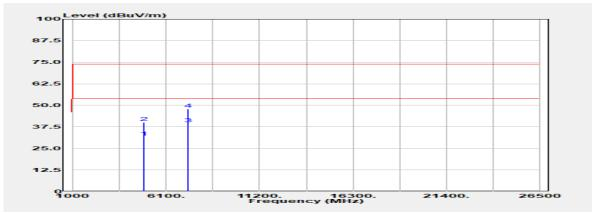
Report Number :E2/2021/A0088 Test Site :SAC C

Operation Mode :BLE 1M Test Date :2021-10-29

Test Frequency :2442 MHz Temp./Humi. :23.3/58

Test Mode :TX CH MID Antenna Pol. :Horizontal

EUT Pol :E2 Plane :Andy Wang Engineer



Freq.	Detector Mode	Spectrum Reading Level	Factor	Actual FS	Limit @3m	Margin
MHz	PK/QP/AV	dΒμV	dB	dBμV/m	dBμV/m	dB
4884.000	Average	21.39	10.16	31.55	54.00	-22.45
4884.000	Peak	29.82	10.16	39.98	74.00	-34.02
7326.000	Average	21.27	18.20	39.47	54.00	-14.53
7326.000	Peak	29.72	18.20	47.92	74.00	-26.08

Unless otherwise stated the results shown in this test report refer only to the sample(s) tested and such sample(s) are retained for 90 days only. 除非另有說明,此報告結果僅對測試之樣品負責,同時此樣品僅保留90天。本報告未經本公司書面許可,不可部份複製。



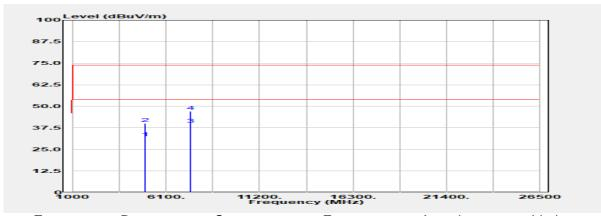
Page: 65 of 93

Report Number :E2/2021/A0088 Test Site :SAC C

Operation Mode :BLE 1M Test Date :2021-10-29

Test Frequency :2480 MHz Temp./Humi. :23.3/58 Test Mode :TX CH HIGH Antenna Pol. :Vertical

EUT Pol :E2 Plane :Andy Wang Engineer



Detector Mode	Spectrum Reading Level	Factor	Actual FS	Limit @3m	Margin
PK/QP/AV	dΒμV	dB	dBµV/m	dBµV/m	dB
Average	21.64	10.20	31.84	54.00	-22.16
Peak	29.84	10.20	40.05	74.00	-33.95
Average	21.63	17.86	39.49	54.00	-14.51
Peak	29.35	17.86	47.21	74.00	-26.79
	Mode PK/QP/AV Average Peak Average	Mode Reading Level PK/QP/AV dBμV Average 21.64 Peak 29.84 Average 21.63	Mode PK/QP/AV Reading Level dBμV dB Average Peak Peak Average Average 21.63 21.64 10.20	Mode PK/QP/AV Reading Level dBμV FS dBμV/m Average 21.64 10.20 31.84 Peak 29.84 10.20 40.05 Average 21.63 17.86 39.49	Mode PK/QP/AV Reading Level dBμV FS dBμV/m @3m dBμV/m Average 21.64 10.20 31.84 54.00 Peak 29.84 10.20 40.05 74.00 Average 21.63 17.86 39.49 54.00

Unless otherwise stated the results shown in this test report refer only to the sample(s) tested and such sample(s) are retained for 90 days only. 除非另有說明,此報告結果僅對測試之樣品負責,同時此樣品僅保留90天。本報告未經本公司書面許可,不可部份複製。



Page: 66 of 93

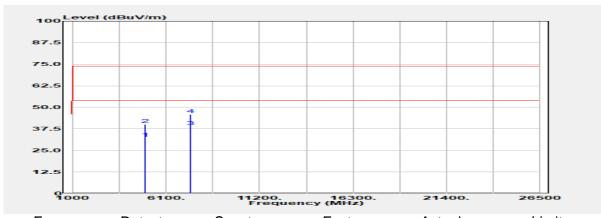
Report Number :E2/2021/A0088 Test Site :SAC C

Operation Mode :BLE 1M Test Date :2021-10-29

Test Frequency :2480 MHz Temp./Humi. :23.3/58

Test Mode :TX CH HIGH Antenna Pol. :Horizontal

EUT Pol :E2 Plane :Andy Wang Engineer



Detector Mode	Spectrum Reading Level	Factor	Actual FS	Limit @3m	Margin
PK/QP/AV	dΒμV	dB	dBµV/m	dBµV/m	dB
Average	21.81	10.20	32.01	54.00	-21.99
Peak	29.96	10.20	40.17	74.00	-33.83
Average	20.95	17.86	38.81	54.00	-15.19
Peak	28.09	17.86	45.95	74.00	-28.05
	Mode PK/QP/AV Average Peak Average	Mode Reading Level dBμV Average 21.81 Peak 29.96 Average 20.95	Mode PK/QP/AV Reading Level dBμV dB Average Peak Peak 29.96 Average 20.95 10.20 17.86	Mode PK/QP/AV Reading Level dBμV FS dBμV/m Average 21.81 10.20 32.01 Peak 29.96 10.20 40.17 Average 20.95 17.86 38.81	Mode PK/QP/AV Reading Level dBμV FS dBμV/m @3m dBμV/m Average 21.81 10.20 32.01 54.00 Peak 29.96 10.20 40.17 74.00 Average 20.95 17.86 38.81 54.00

Unless otherwise stated the results shown in this test report refer only to the sample(s) tested and such sample(s) are retained for 90 days only. 除非另有說明,此報告結果僅對測試之樣品負責,同時此樣品僅保留90天。本報告未經本公司書面許可,不可部份複製。



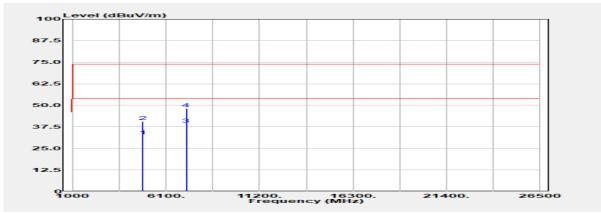
Page: 67 of 93

Report Number :E2/2021/A0088 Test Site :SAC C

Operation Mode :BLE 2M Test Date :2021-10-29

Test Frequency :2402 MHz Temp./Humi. :23.3/58 Test Mode :TX CH LOW Antenna Pol. :Vertical

EUT Pol :E2 Plane :Andy Wang Engineer



Freq.	Detector Mode	Spectrum Reading Level	Factor	Actual FS	Limit @3m	Margin
MHz	PK/QP/AV	dΒμ̈V	dB	dBµV/m	dBµV/m	dB
4804.000	Average	21.44	10.87	32.31	54.00	-21.69
4804.000	Peak	29.62	10.87	40.49	74.00	-33.51
7206.000	Average	21.87	17.27	39.14	54.00	-14.86
7206.000	Peak	30.97	17.27	48.24	74.00	-25.76

Unless otherwise stated the results shown in this test report refer only to the sample(s) tested and such sample(s) are retained for 90 days only. 除非另有說明,此報告結果僅對測試之樣品負責,同時此樣品僅保留90天。本報告未經本公司書面許可,不可部份複製。



Page: 68 of 93

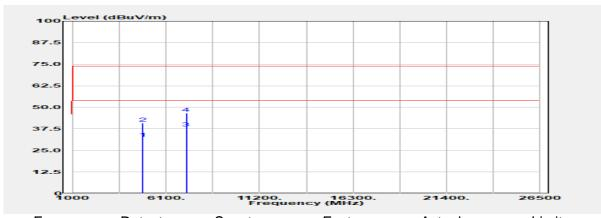
Report Number :E2/2021/A0088 Test Site :SAC C

Operation Mode :BLE 2M Test Date :2021-10-29

Test Frequency :2402 MHz Temp./Humi. :23.3/58

Test Mode :TX CH LOW Antenna Pol. :Horizontal

EUT Pol :E2 Plane :Andy Wang Engineer



Eroa	Detector	Spootrum	Factor	Actual	Limit	Morgin
Freq.		Spectrum	racioi			Margin
	Mode	Reading Level		FS	@3m	
MHz	PK/QP/AV	dΒμV	dB	dBµV/m	dBµV/m	dB
					•	
4004.000	A	04.40	40.07	00.00	54.00	04.07
4804.000	Average	21.16	10.87	32.03	54.00	-21.97
4804.000	Peak	29.94	10.87	40.81	74.00	-33.19
7206.000	Average	20.86	17.27	38.13	54.00	-15.87
7206.000	Peak	29.29	17.27	46.56	74.00	-27.44

Unless otherwise stated the results shown in this test report refer only to the sample(s) tested and such sample(s) are retained for 90 days only. 除非另有說明,此報告結果僅對測試之樣品負責,同時此樣品僅保留90天。本報告未經本公司書面許可,不可部份複製。



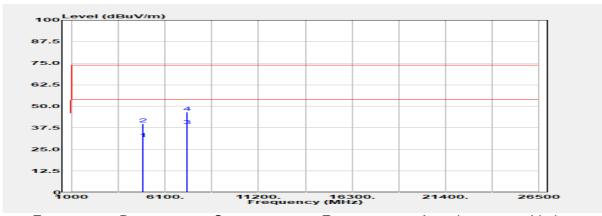
Page: 69 of 93

Report Number :E2/2021/A0088 Test Site :SAC C

Operation Mode :BLE 2M Test Date :2021-10-29

Test Frequency :2442 MHz Temp./Humi. :23.3/58 Test Mode :TX CH MID Antenna Pol. :Vertical

EUT Pol :E2 Plane :Andy Wang Engineer



	Freq.	Detector	Spectrum	Factor	Actual	Limit	Margin
	1 104.	Mode	Reading Level	1 40101	FS	@3m	Margin
	MHz	PK/QP/AV	dBµV	dB	dBµV/m	dBµV/m	dB
_							
	4884.000	Average	21.19	10.16	31.35	54.00	-22.65
	4884.000	Peak	29.80	10.16	39.96	74.00	-34.04
	7326.000	Average	20.76	18.20	38.96	54.00	-15.04
	7326.000	Peak	28.45	18.20	46.65	74.00	-27.35

Unless otherwise stated the results shown in this test report refer only to the sample(s) tested and such sample(s) are retained for 90 days only. 除非另有說明,此報告結果僅對測試之樣品負責,同時此樣品僅保留90天。本報告未經本公司書面許可,不可部份複製。



Page: 70 of 93

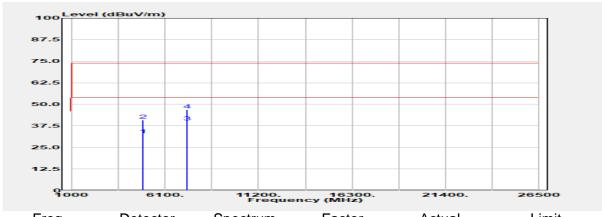
Report Number :E2/2021/A0088 Test Site :SAC C

Operation Mode :BLE 2M Test Date :2021-10-29

Test Frequency :2442 MHz Temp./Humi. :23.3/58

Test Mode :TX CH MID Antenna Pol. :Horizontal

EUT Pol :E2 Plane :Andy Wang Engineer



Freq.	Detector Mode	Spectrum Reading Level	Factor	Actual FS	Limit @3m	Margin
MHz	PK/QP/AV	dΒμV	dB	dBµV/m	dBµV/m	dB
4884.000	Average	22.29	10.16	32.45	54.00	-21.55
4884.000	Peak	30.79	10.16	40.95	74.00	-33.05
7326.000	Average	21.54	18.20	39.74	54.00	-14.26
7326.000	Peak	28.75	18.20	46.95	74.00	-27.05

Unless otherwise stated the results shown in this test report refer only to the sample(s) tested and such sample(s) are retained for 90 days only. 除非另有說明,此報告結果僅對測試之樣品負責,同時此樣品僅保留90天。本報告未經本公司書面許可,不可部份複製。

This document is issued by the Company subject to its General Conditions of Service printed overleaf, available on request or accessible at http://www.sgs.com.tw/Terms-and-Conditions and for electronic format documents, subject to Terms and Conditions for Electronic Documents at http://www.sgs.com.tw/Terms-and-Conditions. Attention is drawn to the limitation of liability, indemnification and jurisdiction issues defined therein. Any holder of this document is advised that information contained hereon reflects the Company's findings at the time of its intervention only and within the limits of Client's instructions, if any. The Company's sole responsibility to its Client and this document does not exonerate parties to a transaction from exercising all their rights and obligations under the transaction documents. This document cannot be reproduced except in full, without prior written approval of the Company. Any unauthorized alteration, forgery or falsification of the content or appearance of this document is unlawful and offenders may be prosecuted to the fullest extent of the law.

**Second of the Company and the content or appearance of this document is unlawful and offenders may be prosecuted to the fullest extent of the law.

**Second of the Company and the content or appearance of this document is unlawful and offenders may be prosecuted to the fullest extent of the law.

**Second of the Company and the content or appearance of this document is unlawful and offenders may be prosecuted to the fullest extent of the law.

**Second of the Company and the content or appearance of this document is unlawful and offenders may be prosecuted to the fullest extent of the law.

Second of the Company and the content or appearance of this document.

The Company and the content or appearance of the content or appearance of this document.

**The Company and the content or appearance or appearance or app



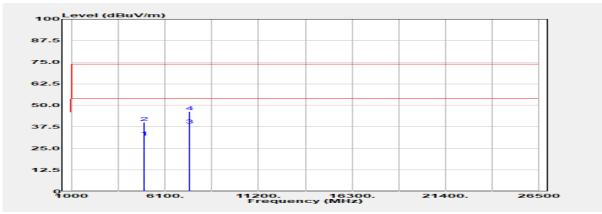
Page: 71 of 93

Report Number :E2/2021/A0088 Test Site :SAC C

Operation Mode :BLE 2M Test Date :2021-10-29

Test Frequency :2480 MHz Temp./Humi. :23.3/58 Test Mode :TX CH HIGH Antenna Pol. :Vertical

EUT Pol :E2 Plane :Andy Wang Engineer



Freq.	Detector Mode	Spectrum Reading Level	Factor	Actual FS	Limit @3m	Margin
MHz	PK/QP/AV	dΒμ̈V	dB	dBµV/m	dBµV/m	dB
4960.000	Average	21.34	10.20	31.54	54.00	-22.46
4960.000	Peak	29.94	10.20	40.15	74.00	-33.85
7440.000	Average	20.78	17.86	38.64	54.00	-15.36
7440.000	Peak	28.55	17.86	46.41	74.00	-27.59

Unless otherwise stated the results shown in this test report refer only to the sample(s) tested and such sample(s) are retained for 90 days only. 除非另有說明,此報告結果僅對測試之樣品負責,同時此樣品僅保留90天。本報告未經本公司書面許可,不可部份複製。

This document is issued by the Company subject to its General Conditions of Service printed overleaf, available on request or accessible at http://www.sgs.com.tw/Terms-and-Conditions and for electronic format documents, subject to Terms and Conditions for Electronic Documents at http://www.sgs.com.tw/Terms-and-Conditions. Attention is drawn to the limitation of liability, indemnification and jurisdiction issues defined therein. Any holder of this document is advised that information contained hereon reflects the Company's findings at the time of its intervention only and within the limits of Client's instructions, if any. The Company's sole responsibility to its Client and this document does not exonerate parties to a transaction from exercising all their rights and obligations under the transaction documents. This document cannot be reproduced except in full, without prior written approval of the Company. Any unauthorized alteration, forgery or falsification of the content or appearance of this document is unlawful and offenders may be prosecuted to the fullest extent of the law.

**Second of the Company and the content or appearance of this document is unlawful and offenders may be prosecuted to the fullest extent of the law.

**Second of the Company and the content or appearance of this document is unlawful and offenders may be prosecuted to the fullest extent of the law.

**Second of the Company and the content or appearance of this document is unlawful and offenders may be prosecuted to the fullest extent of the law.

**Second of the Company and the content or appearance of this document is unlawful and offenders may be prosecuted to the fullest extent of the law.

Second of the Company and the content or appearance of this document.

The Company and the content or appearance of the content or appearance of this document.

**The Company and the content or appearance or appearance or app



Page: 72 of 93

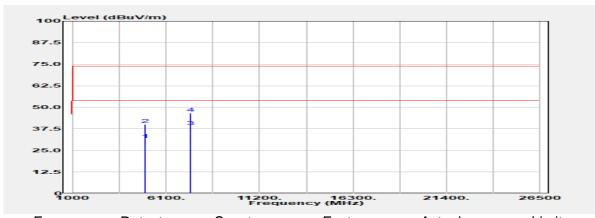
Report Number :E2/2021/A0088 Test Site :SAC C

Operation Mode :BLE 2M Test Date :2021-10-29

Test Frequency :2480 MHz Temp./Humi. :23.3/58

Test Mode :TX CH HIGH Antenna Pol. :Horizontal

EUT Pol :E2 Plane :Andy Wang Engineer



Freq.	Detector	Spectrum	Factor	Actual	Limit	Margin
	Mode	Reading Level		FS	@3m	
MHz	PK/QP/AV	dΒμV	dB	dBµV/m	dBµV/m	dB
		•		•	•	
4000 000	•	04.00	40.00	04.40	54.00	00.50
4960.000	Average	21.22	10.20	31.42	54.00	-22.58
4960.000	Peak	29.96	10.20	40.17	74.00	-33.83
7440.000	Average	20.98	17.86	38.84	54.00	-15.16
7440.000	Peak	28.64	17.86	46.50	74.00	-27.50

Unless otherwise stated the results shown in this test report refer only to the sample(s) tested and such sample(s) are retained for 90 days only. 除非另有說明,此報告結果僅對測試之樣品負責,同時此樣品僅保留90天。本報告未經本公司書面許可,不可部份複製。

This document is issued by the Company subject to its General Conditions of Service printed overleaf, available on request or accessible at http://www.sgs.com.tw/Terms-and-Conditions and for electronic format documents, subject to Terms and Conditions for Electronic Documents at http://www.sgs.com.tw/Terms-and-Conditions. Attention is drawn to the limitation of liability, indemnification and jurisdiction issues defined therein. Any holder of this document is advised that information contained hereon reflects the Company's findings at the time of its intervention only and within the limits of Client's instructions, if any. The Company's sole responsibility to its Client and this document does not exonerate parties to a transaction from exercising all their rights and obligations under the transaction documents. This document cannot be reproduced except in full, without prior written approval of the Company. Any unauthorized alteration, forgery or falsification of the content or appearance of this document is unlawful and offenders may be prosecuted to the fullest extent of the law.

**Second of the Company and the content or appearance of this document is unlawful and offenders may be prosecuted to the fullest extent of the law.

**Second of the Company and the content or appearance of this document is unlawful and offenders may be prosecuted to the fullest extent of the law.

**Second of the Company and the content or appearance of this document is unlawful and offenders may be prosecuted to the fullest extent of the law.

**Second of the Company and the content or appearance of this document is unlawful and offenders may be prosecuted to the fullest extent of the law.

Second of the Company and the content or appearance of this document.

The Company and the content or appearance of the content or appearance of this document.

**The Company and the content or appearance or appearance or app



Page: 73 of 93

MDBT53V-P

Test Site Report Number :E2/2021/A0088 :SAC C

Operation Mode :BLE 1M Test Date :2021-10-28

Test Frequency :2442 MHz Temp./Humi. :23.3/58

Test Mode :TX CH MID Antenna Pol. :Vertical

EUT Pol :E2 Plane Engineer :Andy Wang



Freq.	Detector Mode	Spectrum Reading Level	Factor	Actual FS	Limit @3m	Margin
MHz	PK/QP/AV	dBµV	dB	dBμV/m	dBµV/m	dB
106.170	Peak	38.46	-18.69	19.77	43.50	-23.73
261.619	Peak	31.09	-15.09	15.99	46.00	-30.01
426.394	Peak	32.17	-11.59	20.59	46.00	-25.41
555.417	Peak	31.73	-9.27	22.46	46.00	-23.54
769.936	Peak	32.91	-7.91	24.99	46.00	-21.01
895.849	Peak	29.78	-5.49	24.29	46.00	-21.71

Unless otherwise stated the results shown in this test report refer only to the sample(s) tested and such sample(s) are retained for 90 days only. 除非另有說明,此報告結果僅對測試之樣品負責,同時此樣品僅保留90天。本報告未經本公司書面許可,不可部份複製。

This document is issued by the Company subject to its General Conditions of Service printed overleaf, available on request or accessible at http://www.sgs.com.tw/Terms-and-Conditions and for electronic format documents, subject to Terms and Conditions for Electronic Documents at http://www.sgs.com.tw/Terms-and-Conditions. Attention is drawn to the limitation of liability, indemnification and jurisdiction issues defined therein. Any holder of this document is advised that information contained hereon reflects the Company's findings at the time of its intervention only and within the limits of Client's instructions, if any. The Company's sole responsibility is to its Client and this document does not exonerate parties to a transaction from exercising all their rights and obligations under the transaction documents. This document cannot be reproduced except in full, without prior written approval of the Company. Any unauthorized alteration, forgery or falsification of the content or appearance of this document is unlawful and offenders may be prosecuted to the fullest extent of the law.

**PROTECT TRANSACTOR TO THE PROTECT OF THE PR

No.134,Wu Kung Road, New Taipei Industrial Park, Wuku District, New Taipei City, Taiwan/新北市五股區新北產業園區五工路 134 號 t (886-2) 2299-3279 www.sgs.com.tw



Page: 74 of 93

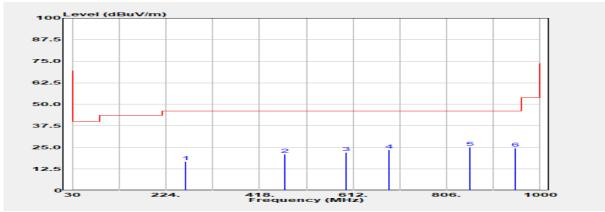
Report Number :E2/2021/A0088 Test Site :SAC C

Operation Mode :BLE 1M Test Date :2021-10-28

Test Frequency :2442 MHz Temp./Humi. :23.3/58

Test Mode :TX CH MID Antenna Pol. :Horizontal

EUT Pol :E2 Plane :Andy Wang Engineer



Freq.	Detector Mode	Spectrum Reading Level	Factor	Actual FS	Limit @3m	Margin
MHz	PK/QP/AV	dΒμV	dB	dBµV/m	dBμV/m	dB
264.728	Peak	32.23	-15.33	16.90	46.00	-29.10
471.474	Peak	31.84	-10.91	20.93	46.00	-25.07
597.388	Peak	31.14	-9.15	21.99	46.00	-24.01
687.548	Peak	31.76	-8.30	23.47	46.00	-22.53
853.878	Peak	31.11	-6.13	24.98	46.00	-21.02
948.702	Peak	29.94	-5.30	24.63	46.00	-21.37

Unless otherwise stated the results shown in this test report refer only to the sample(s) tested and such sample(s) are retained for 90 days only.

除非另有說明,此報告結果僅對測試之樣品負責,同時此樣品僅保留90天。本報告未經本公司書面許可,不可部份複製。

This document is issued by the Company subject to its General Conditions of Service printed overleaf, available on request or accessible at http://www.sgs.com.tw/Terms-and-Conditions and for electronic format documents, subject to Terms and Conditions for Electronic Documents at http://www.sgs.com.tw/Terms-and-Conditions. Attention is drawn to the limitation of liability, indemnification and jurisdiction issues defined therein. Any holder of this document is advised that information contained hereon reflects the Company's findings at the time of its intervention only and within the limits of Client's instructions, if any. The Company's sole responsibility is to its Client and this document does not exonerate parties to a transaction from exercising all their rights and obligations under the transaction documents. This document cannot be reproduced except in full, without prior written approval of the Company. Any unauthorized alteration, forgery or falsification of the content or appearance of this document is unlawful and offenders may be prosecuted to the fullest extent of the law.

**PROTECT TRANSACTOR TO THE PROTECT OF THE PR



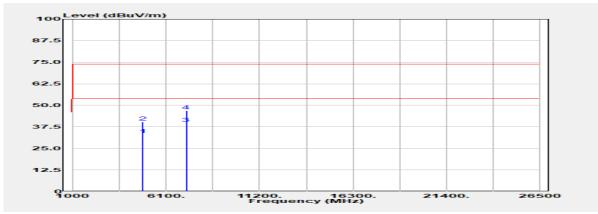
Page: 75 of 93

Report Number :E2/2021/A0088 Test Site :SAC C

Operation Mode :BLE 1M Test Date :2021-10-29

Test Frequency :2402 MHz Temp./Humi. :23.3/58 Test Mode :TX CH LOW Antenna Pol. :Vertical

EUT Pol :E2 Plane :Andy Wang Engineer



Freq.	Detector Mode	Spectrum Reading Level	Factor	Actual FS	Limit @3m	Margin
MHz	PK/QP/AV	dΒμV	dB	dBµV/m	dBµV/m	dB
4804.000	Average	22.31	10.87	33.18	54.00	-20.82
4804.000	Peak	29.44	10.87	40.31	74.00	-33.69
7206.000	Average	22.34	17.27	39.61	54.00	-14.39
7206.000	Peak	29.47	17.27	46.74	74.00	-27.26

Unless otherwise stated the results shown in this test report refer only to the sample(s) tested and such sample(s) are retained for 90 days only. 除非另有說明,此報告結果僅對測試之樣品負責,同時此樣品僅保留90天。本報告未經本公司書面許可,不可部份複製。

This document is issued by the Company subject to its General Conditions of Service printed overleaf, available on request or accessible at http://www.sgs.com.tw/Terms-and-Conditions and for electronic format documents, subject to Terms and Conditions for Electronic Documents at http://www.sgs.com.tw/Terms-and-Conditions. Attention is drawn to the limitation of liability, indemnification and jurisdiction issues defined therein. Any holder of this document is advised that information contained hereon reflects the Company's findings at the time of its intervention only and within the limits of Client's instructions, if any. The Company's sole responsibility is to its Client and this document does not exonerate parties to a transaction from exercising all their rights and obligations under the transaction documents. This document cannot be reproduced except in full, without prior written approval of the Company. Any unauthorized alteration, forgery or falsification of the content or appearance of this document is unlawful and offenders may be prosecuted to the fullest extent of the law.

**PROTECT TRANSACTOR TO THE PROTECT OF THE PR



Page: 76 of 93

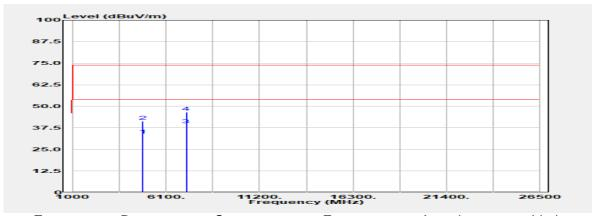
Report Number :E2/2021/A0088 Test Site :SAC C

Operation Mode :BLE 1M Test Date :2021-10-29

Test Frequency :2402 MHz Temp./Humi. :23.3/58

Test Mode :TX CH LOW Antenna Pol. :Horizontal

EUT Pol :E2 Plane :Andy Wang Engineer



Freq.	Detector	Spectrum	Factor	Actual	Limit	Margin
MHz	Mode PK/QP/AV	Reading Level dBµV	dB	FS dBµV/m	@3m dBµV/m	dB
4804.000	Average	22.43	10.87	33.30	54.00	-20.70
4804.000	Peak	30.44	10.87	41.31	74.00	-32.69
7206.000	Average	21.97	17.27	39.24	54.00	-14.76
7206.000	Peak	29.33	17.27	46.60	74.00	-27.40

Unless otherwise stated the results shown in this test report refer only to the sample(s) tested and such sample(s) are retained for 90 days only. 除非另有說明,此報告結果僅對測試之樣品負責,同時此樣品僅保留90天。本報告未經本公司書面許可,不可部份複製。

This document is issued by the Company subject to its General Conditions of Service printed overleaf, available on request or accessible at http://www.sgs.com.tw/Terms-and-Conditions and for electronic format documents, subject to Terms and Conditions for Electronic Documents at http://www.sgs.com.tw/Terms-and-Conditions. Attention is drawn to the limitation of liability, indemnification and jurisdiction issues defined therein. Any holder of this document is advised that information contained hereon reflects the Company's findings at the time of its intervention only and within the limits of Client's instructions, if any. The Company's sole responsibility to its Client and this document does not exonerate parties to a transaction from exercising all their rights and obligations under the transaction documents. This document cannot be reproduced except in full, without prior written approval of the Company. Any unauthorized alteration, forgery or falsification of the content or appearance of this document is unlawful and offenders may be prosecuted to the fullest extent of the law.

**Second Strain Strai

No.134,Wu Kung Road, New Taipei Industrial Park, Wuku District, New Taipei City, Taiwan/新北市五股區新北產業園區五工路 134 號 www.sgs.com.tw



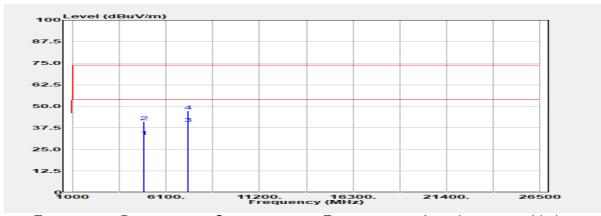
Page: 77 of 93

Report Number :E2/2021/A0088 Test Site :SAC C

Operation Mode :BLE 1M Test Date :2021-10-29

Test Frequency :2442 MHz Temp./Humi. :23.3/58 Test Mode :TX CH MID Antenna Pol. :Vertical

EUT Pol :E2 Plane :Andy Wang Engineer



Freq.	Detector Mode	Spectrum Reading Level	Factor	Actual FS	Limit @3m	Margin
MHz	PK/QP/AV	dΒμV	dB	dBµV/m	dBµV/m	dB
4884.000	Average	22.51	10.16	32.67	54.00	-21.33
4884.000	Peak	31.03	10.16	41.19	74.00	-32.81
7326.000	Average	21.88	18.20	40.08	54.00	-13.92
7326.000	Peak	29.19	18.20	47.39	74.00	-26.61

Unless otherwise stated the results shown in this test report refer only to the sample(s) tested and such sample(s) are retained for 90 days only. 除非另有說明,此報告結果僅對測試之樣品負責,同時此樣品僅保留90天。本報告未經本公司書面許可,不可部份複製。



Page: 78 of 93

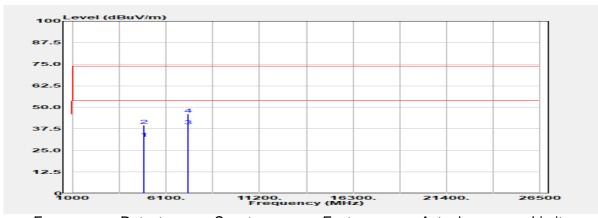
Report Number :E2/2021/A0088 Test Site :SAC C

Operation Mode :BLE 1M Test Date :2021-10-29

Test Frequency :2442 MHz Temp./Humi. :23.3/58

Test Mode :TX CH MID Antenna Pol. :Horizontal

EUT Pol :E2 Plane :Andy Wang Engineer



Freq.	Detector Mode	Spectrum Reading Level	Factor	Actual FS	Limit @3m	Margin
MHz	PK/QP/AV	dΒμ̈V	dB	dBμV/m	dBμV/m	dB
4884.000	Average	21.96	10.16	32.12	54.00	-21.88
4884.000	Peak	29.48	10.16	39.64	74.00	-34.36
7326.000	Average	21.22	18.20	39.42	54.00	-14.58
7326.000	Peak	27.91	18.20	46.12	74.00	-27.88

Unless otherwise stated the results shown in this test report refer only to the sample(s) tested and such sample(s) are retained for 90 days only. 除非另有說明,此報告結果僅對測試之樣品負責,同時此樣品僅保留90天。本報告未經本公司書面許可,不可部份複製。



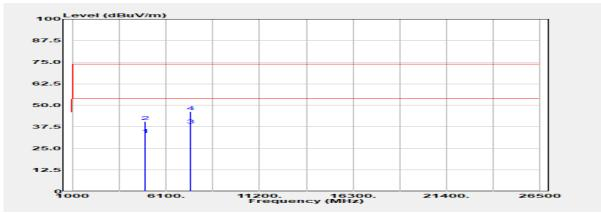
Page: 79 of 93

Report Number :E2/2021/A0088 Test Site :SAC C

Operation Mode :BLE 1M Test Date :2021-10-29

Test Frequency :2480 MHz Temp./Humi. :23.3/58 Test Mode :TX CH HIGH Antenna Pol. :Vertical

EUT Pol :E2 Plane :Andy Wang Engineer



Freq.	Detector Mode	Spectrum Reading Level	Factor	Actual FS	Limit @3m	Margin
MHz	PK/QP/AV	dΒμV	dB	dBµV/m	dBμV/m	dB
4960.000	Average	22.96	10.20	33.16	54.00	-20.84
4960.000	Peak	30.49	10.20	40.69	74.00	-33.31
7440.000	Average	20.76	17.86	38.62	54.00	-15.38
7440.000	Peak	28.50	17.86	46.36	74.00	-27.64

Unless otherwise stated the results shown in this test report refer only to the sample(s) tested and such sample(s) are retained for 90 days only. 除非另有說明,此報告結果僅對測試之樣品負責,同時此樣品僅保留90天。本報告未經本公司書面許可,不可部份複製。



Page: 80 of 93

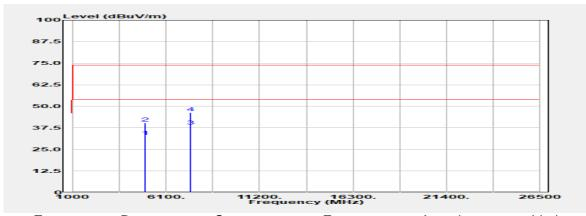
Report Number :E2/2021/A0088 Test Site :SAC C

Operation Mode :BLE 1M Test Date :2021-10-29

Test Frequency :2480 MHz Temp./Humi. :23.3/58

Test Mode :TX CH HIGH Antenna Pol. :Horizontal

EUT Pol :E2 Plane :Andy Wang Engineer



Freq.	Detector Mode	Spectrum Reading Level	Factor	Actual FS	Limit @3m	Margin
MHz	PK/QP/AV	dΒμ̈V	dB	dBµV/m	dBµV/m	dB
4960.000	Average	22.27	10.20	32.47	54.00	-21.53
4960.000	Peak	30.11	10.20	40.32	74.00	-33.68
7440.000	Average	20.82	17.86	38.68	54.00	-15.32
7440.000	Peak	28.60	17.86	46.46	74.00	-27.54

Unless otherwise stated the results shown in this test report refer only to the sample(s) tested and such sample(s) are retained for 90 days only. 除非另有說明,此報告結果僅對測試之樣品負責,同時此樣品僅保留90天。本報告未經本公司書面許可,不可部份複製。



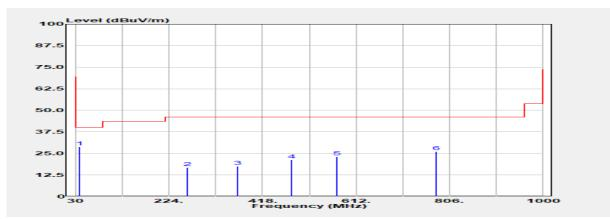
Page: 81 of 93

Report Number :E2/2021/A0088 Test Site :SAC C

Operation Mode :BLE 2M Test Date :2021-10-28

Test Frequency :2442 MHz Temp./Humi. :23.3/58 Test Mode :TX CH MID Antenna Pol. :Vertical

EUT Pol :E2 Plane Engineer :Andy Wang



Detector Mode	Spectrum Reading Level	Factor	Actual FS	Limit @3m	Margin
PK/QP/AV	dΒμV	dB	dBμV/m	dBµV/m	dB
Peak	39.51	-10.79	28.72	40.00	-11.28
Peak	31.85	-15.09	16.76	46.00	-29.24
Peak	31.20	-13.55	17.65	46.00	-28.35
Peak	31.80	-10.48	21.32	46.00	-24.68
Peak	32.14	-9.00	23.14	46.00	-22.86
Peak	33.10	-7.01	26.09	46.00	-19.91
	Mode PK/QP/AV Peak Peak Peak Peak Peak	Mode PK/QP/AV Reading Level dBμV Peak 39.51 Peak 31.85 Peak 31.20 Peak 31.80 Peak 32.14	Mode PK/QP/AV Reading Level dBμV dB Peak 39.51 -10.79 Peak 31.85 -15.09 Peak 31.20 -13.55 Peak 31.80 -10.48 Peak 32.14 -9.00	Mode PK/QP/AV Reading Level dBμV FS dBμV/m Peak 39.51 -10.79 28.72 Peak 31.85 -15.09 16.76 Peak 31.20 -13.55 17.65 Peak 31.80 -10.48 21.32 Peak 32.14 -9.00 23.14	Mode PK/QP/AV Reading Level dBμV FS dBμV/m @3m dBμV/m Peak 39.51 -10.79 28.72 40.00 Peak 31.85 -15.09 16.76 46.00 Peak 31.20 -13.55 17.65 46.00 Peak 31.80 -10.48 21.32 46.00 Peak 32.14 -9.00 23.14 46.00

Unless otherwise stated the results shown in this test report refer only to the sample(s) tested and such sample(s) are retained for 90 days only.

除非另有說明,此報告結果僅對測試之樣品負責,同時此樣品僅保留90天。本報告未經本公司書面許可,不可部份複製。



Page: 82 of 93

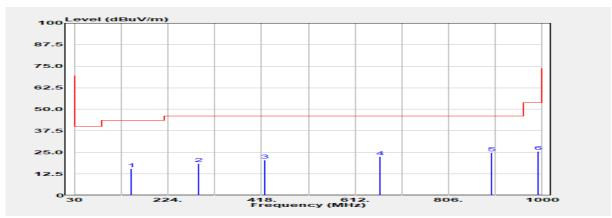
Report Number :E2/2021/A0088 Test Site :SAC C

Operation Mode :BLE 2M Test Date :2021-10-28

Test Frequency :2442 MHz Temp./Humi. :23.3/58

Test Mode :TX CH MID Antenna Pol. :Horizontal

EUT Pol :E2 Plane :Andy Wang Engineer



Detector Mode	Spectrum Reading Level	Factor	Actual FS	Limit @3m	Margin
PK/QP/AV	dΒμV	dB	dBµV/m	dBµV/m	dB
Peak	33.53	-17.89	15.64	43.50	-27.86
Peak	34.11	-15.56	18.54	46.00	-27.46
Peak	31.96	-11.48	20.48	46.00	-25.52
Peak	31.61	-9.03	22.58	46.00	-23.42
Peak	30.33	-5.51	24.81	46.00	-21.19
Peak	30.38	-4.79	25.60	54.00	-28.40
	Mode PK/QP/AV Peak Peak Peak Peak Peak Peak Peak	Mode PK/QP/AV Reading Level dBμV Peak 33.53 Peak 34.11 Peak 31.96 Peak 31.61 Peak 30.33	Mode PK/QP/AV Reading Level dBμV dB Peak 33.53 -17.89 Peak 34.11 -15.56 Peak 31.96 -11.48 Peak 31.61 -9.03 Peak 30.33 -5.51	Mode PK/QP/AV Reading Level dBμV FS dBμV/m Peak 33.53 -17.89 15.64 Peak 34.11 -15.56 18.54 Peak 31.96 -11.48 20.48 Peak 31.61 -9.03 22.58 Peak 30.33 -5.51 24.81	Mode PK/QP/AV Reading Level dBμV FS dBμV/m @3m dBμV/m Peak 33.53 -17.89 15.64 43.50 Peak 34.11 -15.56 18.54 46.00 Peak 31.96 -11.48 20.48 46.00 Peak 31.61 -9.03 22.58 46.00 Peak 30.33 -5.51 24.81 46.00

Unless otherwise stated the results shown in this test report refer only to the sample(s) tested and such sample(s) are retained for 90 days only. 除非另有說明,此報告結果僅對測試之樣品負責,同時此樣品僅保留90天。本報告未經本公司書面許可,不可部份複製。



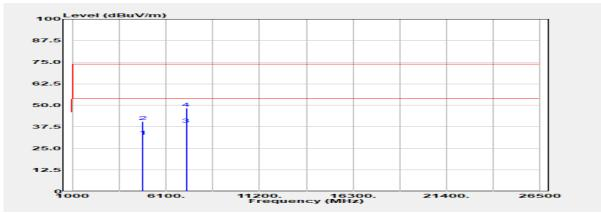
Page: 83 of 93

Report Number :E2/2021/A0088 Test Site :SAC C

Operation Mode :BLE 2M Test Date :2021-10-29

Test Frequency :2402 MHz Temp./Humi. :23.3/58 Test Mode :TX CH LOW Antenna Pol. :Vertical

EUT Pol :E2 Plane :Andy Wang Engineer



Freq.	Detector Mode	Spectrum Reading Level	Factor	Actual FS	Limit @3m	Margin
MHz	PK/QP/AV	dBµV	dB	dBμV/m	dBµV/m	dB
4804.000	Average	21.12	10.87	31.99	54.00	-22.01
4804.000	Peak	29.83	10.87	40.71	74.00	-33.29
7206.000	Average	21.79	17.27	39.06	54.00	-14.94
7206.000	Peak	31.05	17.27	48.32	74.00	-25.68

Unless otherwise stated the results shown in this test report refer only to the sample(s) tested and such sample(s) are retained for 90 days only. 除非另有說明,此報告結果僅對測試之樣品負責,同時此樣品僅保留90天。本報告未經本公司書面許可,不可部份複製。



Page: 84 of 93

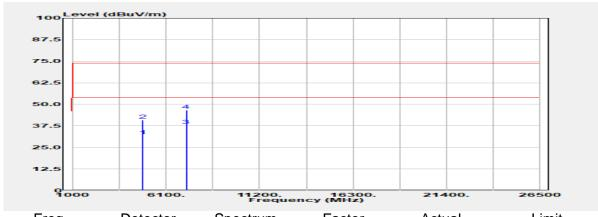
Report Number :E2/2021/A0088 Test Site :SAC C

Operation Mode :BLE 2M Test Date :2021-10-29

Test Frequency :2402 MHz Temp./Humi. :23.3/58

Test Mode :TX CH LOW Antenna Pol. :Horizontal

EUT Pol :E2 Plane :Andy Wang Engineer



Freq.	Detector Mode	Spectrum Reading Level	Factor	Actual FS	Limit @3m	Margin
MHz	PK/QP/AV	dBμ̈V	dB	dBµV/m	dBµV/m	dB
4804.000	Average	20.88	10.87	31.75	54.00	-22.25
4804.000	Peak	29.88	10.87	40.75	74.00	-33.25
7206.000	Average	20.45	17.27	37.72	54.00	-16.28
7206.000	Peak	29.29	17.27	46.56	74.00	-27.44

Unless otherwise stated the results shown in this test report refer only to the sample(s) tested and such sample(s) are retained for 90 days only. 除非另有說明,此報告結果僅對測試之樣品負責,同時此樣品僅保留90天。本報告未經本公司書面許可,不可部份複製。



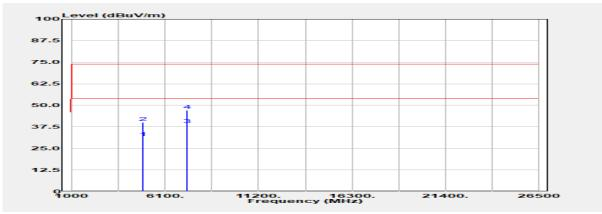
Page: 85 of 93

Report Number :E2/2021/A0088 Test Site :SAC C

Operation Mode :BLE 2M Test Date :2021-10-29

Test Frequency :2442 MHz Temp./Humi. :23.3/58 Test Mode :TX CH MID Antenna Pol. :Vertical

EUT Pol :E2 Plane :Andy Wang Engineer



Freq.	Detector Mode	Spectrum Reading Level	Factor	Actual FS	Limit @3m	Margin
MHz	PK/QP/AV	dΒμV	dB	dBµV/m	dBµV/m	dB
4884.000	Average	21.23	10.16	31.39	54.00	-22.61
4884.000	Peak	29.86	10.16	40.02	74.00	-33.98
7326.000	Average	20.74	18.20	38.94	54.00	-15.06
7326.000	Peak	28.88	18.20	47.08	74.00	-26.92

Unless otherwise stated the results shown in this test report refer only to the sample(s) tested and such sample(s) are retained for 90 days only. 除非另有說明,此報告結果僅對測試之樣品負責,同時此樣品僅保留90天。本報告未經本公司書面許可,不可部份複製。



Page: 86 of 93

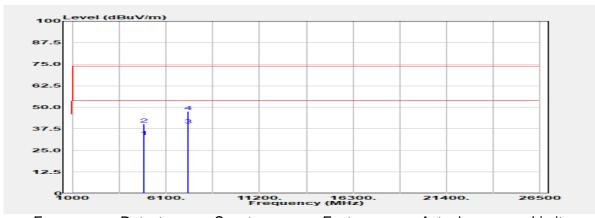
Report Number :E2/2021/A0088 Test Site :SAC C

Operation Mode :BLE 2M Test Date :2021-10-29

Test Frequency :2442 MHz Temp./Humi. :23.3/58

Test Mode :TX CH MID Antenna Pol. :Horizontal

EUT Pol :E2 Plane :Andy Wang Engineer



Freq.	Detector Mode	Spectrum Reading Level	Factor	Actual FS	Limit @3m	Margin
MHz	PK/QP/AV	dΒμV	dB	dBµV/m	dBµV/m	dB
4884.000	Average	22.96	10.16	33.12	54.00	-20.88
4884.000	Peak	30.11	10.16	40.27	74.00	-33.73
7326.000	Average	21.55	18.20	39.75	54.00	-14.25
7326.000	Peak	29.46	18.20	47.67	74.00	-26.33

Unless otherwise stated the results shown in this test report refer only to the sample(s) tested and such sample(s) are retained for 90 days only. 除非另有說明,此報告結果僅對測試之樣品負責,同時此樣品僅保留90天。本報告未經本公司書面許可,不可部份複製。



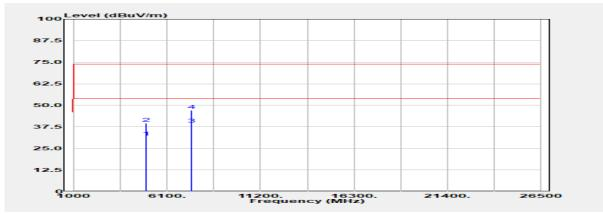
Page: 87 of 93

Report Number :E2/2021/A0088 Test Site :SAC C

Operation Mode :BLE 2M Test Date :2021-10-29

Test Frequency :2480 MHz Temp./Humi. :23.3/58 Test Mode :TX CH HIGH Antenna Pol. :Vertical

EUT Pol :E2 Plane :Andy Wang Engineer



Detector Mode	Spectrum Reading Level	Factor	Actual FS	Limit @3m	Margin
PK/QP/AV	dΒμV	dB	dBµV/m	dBµV/m	dB
Average	21.43	10.20	31.63	54.00	-22.37
Peak	29.36	10.20	39.56	74.00	-34.44
Average	21.22	17.86	39.08	54.00	-14.92
Peak	29.20	17.86	47.06	74.00	-26.94
	Mode PK/QP/AV Average Peak Average	Mode PK/QP/AV Reading Level dBμV Average 21.43 Peak 29.36 Average 21.22	Mode PK/QP/AV Reading Level dBμV dB Average Peak Peak 29.36 Average 21.22 10.20 17.86	Mode PK/QP/AV Reading Level dBμV FS dBμV/m Average 21.43 10.20 31.63 Peak 29.36 10.20 39.56 Average 21.22 17.86 39.08	Mode PK/QP/AV Reading Level dBμV FS dBμV/m @3m dBμV/m Average 21.43 10.20 31.63 54.00 Peak 29.36 10.20 39.56 74.00 Average 21.22 17.86 39.08 54.00

Unless otherwise stated the results shown in this test report refer only to the sample(s) tested and such sample(s) are retained for 90 days only. 除非另有說明,此報告結果僅對測試之樣品負責,同時此樣品僅保留90天。本報告未經本公司書面許可,不可部份複製。



Page: 88 of 93

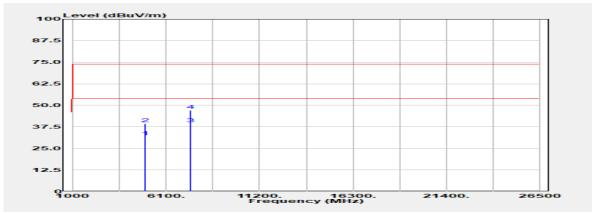
Report Number :E2/2021/A0088 Test Site :SAC C

Operation Mode :BLE 2M Test Date :2021-10-29

Test Frequency :2480 MHz Temp./Humi. :23.3/58

Test Mode :TX CH HIGH Antenna Pol. :Horizontal

EUT Pol :E2 Plane :Andy Wang Engineer



Freq.	Detector Mode	Spectrum Reading Level	Factor	Actual FS	Limit @3m	Margin
MHz	PK/QP/AV	dΒμV	dB	dBµV/m	dBµV/m	dB
4960.000	Average	21.56	10.20	31.76	54.00	-22.24
4960.000	Peak	29.25	10.20	39.45	74.00	-34.55
7440.000	Average	21.38	17.86	39.24	54.00	-14.76
7440.000	Peak	29.16	17.86	47.02	74.00	-26.98

Unless otherwise stated the results shown in this test report refer only to the sample(s) tested and such sample(s) are retained for 90 days only. 除非另有說明,此報告結果僅對測試之樣品負責,同時此樣品僅保留90天。本報告未經本公司書面許可,不可部份複製。

This document is issued by the Company subject to its General Conditions of Service printed overleaf, available on request or accessible at http://www.sgs.com.tw/Terms-and-Conditions and for electronic format documents, subject to Terms and Conditions for Electronic Documents at http://www.sgs.com.tw/Terms-and-Conditions. Attention is drawn to the limitation of liability, indemnification and jurisdiction issues defined therein. Any holder of this document is advised that information contained hereon reflects the Company's findings at the time of its intervention only and within the limits of Client's instructions, if any. The Company's sole responsibility to its Client and this document does not exonerate parties to a transaction from exercising all their rights and obligations under the transaction documents. This document cannot be reproduced except in full, without prior written approval of the Company. Any unauthorized alteration, forgery or falsification of the content or appearance of this document is unlawful and offenders may be prosecuted to the fullest extent of the law.

**Second Strain Strai

No.134,Wu Kung Road, New Taipei Industrial Park, Wuku District, New Taipei City, Taiwan/新北市五股區新北產業園區五工路 134 號 f (886-2) 2298-0488



Page: 89 of 93

11 POWER SPECTRAL DENSITY

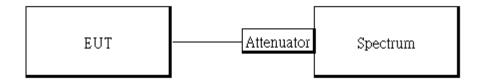
11.1 Standard Applicable:

The power spectral density conducted from the intentional radiator to the antenna shall not be greater than 8dBm in any 3 kHz band during any time interval of continuous transmission.

11.2 Measurement Equipment Used:

Conducted Emission Test Site: Conducted G								
EQUIPMENT TYPE	MFR	MODEL NUMBER	SERIAL NUMBER	LAST CAL.	CAL DUE.			
Spectrum Analyzer	KEYSIGHT	N9010B	MY59071570	06/01/2021	05/31/2022			
Power Meter	Anritsu	ML2496A	1326001	08/12/2021	08/11/2022			
Power Sensor	Anritsu	MA2411B	1315048	08/12/2021	08/11/2022			
Power Sensor	Anritsu	MA2411B	1315049	08/12/2021	08/11/2022			
Test Software	SGS Taiwan	Radio Test Software	Ver.21	N.C.R	N.C.R			
Attenuator	Marvelous	MVE2213- 10	RF06	11/19/2020	11/18/2021			
Attenuator	Marvelous	MVE2213- 10	RF14	11/19/2020	11/18/2021			
Attenuator	Marvelous	WATT- 218FS-10	RF23	11/19/2020	11/18/2021			
DC Block	PASTERNACK	PE8210	RF154	11/19/2020	11/18/2021			

11.3 Test Set-up:



Unless otherwise stated the results shown in this test report refer only to the sample(s) tested and such sample(s) are retained for 90 days only. 除非另有說明,此報告結果僅對測試之樣品負責,同時此樣品僅保留90天。本報告未經本公司書面許可,不可部份複製

This document is issued by the Company subject to its General Conditions of Service printed overleaf, available on request or accessible at http://www.sgs.com.tw/Terms-and-Conditions and for electronic format documents, subject to Terms and Conditions for Electronic Documents at http://www.sgs.com.tw/Terms-and-Conditions. Attention is drawn to the limitation of liability, indemnification and jurisdiction issues defined therein. Any holder of this document is advised that information contained hereon reflects the Company's findings at the time of its intervention only and within the limits of Client's instructions, if any. The Company's sole responsibility to its Client and this document does not exonerate parties to a transaction from exercising all their rights and obligations under the transaction documents. This document cannot be reproduced except in full, without prior written approval of the Company. Any unauthorized alteration, forgery or falsification of the content or appearance of this document is unlawful and offenders may be prosecuted to the fullest extent of the law.

**Second Strain Strai

No.134,Wu Kung Road, New Taipei Industrial Park, Wuku District, New Taipei City, Taiwan/新北市五股區新北產業園區五工路 134 號 t (886-2) 2299-3279 www.sgs.com.tw



Page: 90 of 93

11.4 Measurement Procedure:

- Set analyzer center frequency to DTS channel center frequency.
- 2. The testing follows the Measurement Procedure of FCC KDB 558074 D01 DTS Meas. Guidance.
- 3. Set the span to 1.5 times the DTS channel bandwidth.
- 4. Set the RBW = 3 kHz. & the VBW = 10 kHz
- 5. Detector = peak.
- 6. Sweep time = auto couple.
- 7. Trace mode = max hold.
- 8. Allow trace to fully stabilize.
- 9. Use the peak marker function to determine the maximum amplitude level.

Unless otherwise stated the results shown in this test report refer only to the sample(s) tested and such sample(s) are retained for 90 days only. 除非另有說明,此報告結果僅對測試之樣品負責,同時此樣品僅保留90天。本報告未經本公司書面許可,不可部份複製



Page: 91 of 93

11.5 Measurement Result:

BLF 1M mode

DLE INTITIOGE							
Frequency (MHz)	RF Power Density (dBm/3kHz)	Maximum Limit (dBm/3kHz)	Result				
2402	-11.050	8	PASS				
2442	-10.290	8	PASS				
2480	-11.470	8	PASS				

NOTE: cable loss as 10.51dB that offsets in the spectrum

BLE 2M mode

Frequency (MHz) RF Power Density (dBm/3kHz)		Maximum Limit (dBm/3kHz)	Result	
2402	-13.180	8	PASS	
2442	-13.060	8	PASS	
2480	-13.280	8	PASS	

NOTE: cable loss as 10.51dB that offsets in the spectrum

Unless otherwise stated the results shown in this test report refer only to the sample(s) tested and such sample(s) are retained for 90 days only. 除非另有說明,此報告結果僅對測試之樣品負責,同時此樣品僅保留90天。本報告未經本公司書面許可,不可部份複製。

除非另有說明,此報告結果僅對測試之樣品負責,同時此樣品僅保留切失。本報告未經本公司書面許可,不可部份複製。
This document is issued by the Company subject to its General Conditions of Service printed overleaf, available on request or accessible at http://www.sgs.com.tw/Terms-and-Conditions. Attention is drawn to the limitation of liability, indemnification and jurisdiction issues defined therein. Any holder of this document is advised that information contained hereon reflects the Company's findings at the time of its intervention only and within the limits of Client's instructions, if any. The Company's sole responsibility is to its Client and this document does not exonerate parties to a transaction from exercising all their rights and obligations under the transaction documents. This document cannot be reproduced except in full, without prior written approval of the Company. Any unauthorized alteration, forgery or falsification of the content or appearance of this document is unlawful and offenders may be prosecuted to the fullest extent of the law.

No.134,Wu Kung Road, New Taipei Industrial Park, Wuku District, New Taipei City, Taiwan/新北市五股區新北產業園區五工路 134 號 f (886-2) 2298-0488

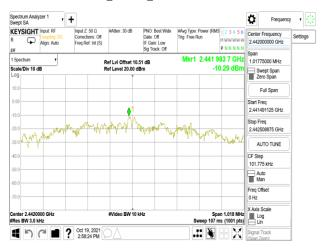


Page: 92 of 93

PSD BLE 1M LowCH00-2402MHz



PSD BLE 1M MidCH20-2442MHz



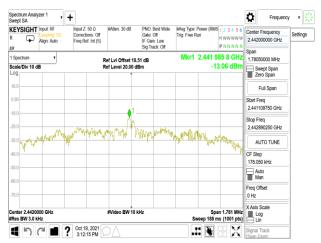
PSD_BLE 1M_HighCH39-2480MHz



PSD_BLE 2M_LowCH00-2402MHz



PSD_BLE 2M_MidCH20-2442MHz



PSD_BLE 2M_HighCH39-2480MHz



Unless otherwise stated the results shown in this test report refer only to the sample(s) tested and such sample(s) are retained for 90 days only. 除非另有說明,此報告結果僅對測試之樣品負責,同時此樣品僅保留90天。本報告未經本公司書面許可,不可部份複製。

This document is issued by the Company subject to its General Conditions of Service printed overleaf, available on request or accessible at http://www.sgs.com.tw/Terms-and-Conditions and for electronic format documents, subject to Terms and Conditions for Electronic Documents at http://www.sgs.com.tw/Terms-and-Conditions. Attention is drawn to the limitation of liability, indemnification and jurisdiction issues defined therein. Any holder of this document is advised that information contained hereon reflects the Company's findings at the time of its intervention only and within the limits of Client's instructions, if any. The Company's sole responsibility is to its Client and this document does not exonerate parties to a transaction from exercising all their rights and obligations under the transaction documents. This document cannot be reproduced except in full, without prior written approval of the Company. Any unauthorized alteration, forgery or falsification of the content or appearance of this document is unlawful and offenders may be prosecuted to the fullest extent of the law.

**PROTECT TRANSACTOR TO THE PROTECT OF THE PR

台灣檢驗科技股份有限公司

No.134,Wu Kung Road, New Taipei Industrial Park, Wuku District, New Taipei City, Taiwan/新北市五股區新北產業園區五工路 134 號



Page: 93 of 93

12 ANTENNA REQUIREMENT

12.1 Standard Applicable:

An intentional radiator shall be designed to ensure that no antenna other than that furnished by the responsible party shall be used with the device. The use of a permanently attached antenna or of an antenna that uses a unique coupling to the intentional radiator shall be considered sufficient to comply with the provisions of this section. The manufacturer may design the unit so that a broken antenna can be replaced by the user, but the use of a standard antenna jack or electrical connector is prohibited. This requirement does not apply to carrier current devices or to devices operated under the provisions of §§ 15.211, 15.213, 15.217, 15.219, 15.221, or § 15.236. Further, this requirement does not apply to intentional radiators that must be professionally installed, such as perimeter protection systems and some field disturbance sensors, or to other intentional radiators which, in accordance with § 15.31(d), must be measured at the installation site. However, the installer shall be responsible for ensuring that the proper antenna is employed so that the limits in this part are not exceeded.

12.2 Antenna Connected Construction:

The antenna is designed as permanently attached and no consideration of replacement. Please see EUT photo for details.

~ End of Report ~

Unless otherwise stated the results shown in this test report refer only to the sample(s) tested and such sample(s) are retained for 90 days only. 除非另有說明,此報告結果僅對測試之樣品負責,同時此樣品僅保留90天。本報告未經本公司書面許可,不可部份複製

This document is issued by the Company subject to its General Conditions of Service printed overleaf, available on request or accessible at http://www.sgs.com.tw/Terms-and-Conditions and for electronic format documents, subject to Terms and Conditions for Electronic Documents at http://www.sgs.com.tw/Terms-and-Conditions Attention is drawn to the limitation of liability, indemelectronic format documents, subject to Terris and Conditions for Electronic Boddines at Indian Park State Conditions and prisdiction issues defined therein. Any holder of this document is advised that information contained hereon reflects the Company's findings at the time of its intervention only and within the limits of Client's instructions, if any. The Company's sole responsibility is to its Client and this document does not exonerate parties to a transaction from exercising all their rights and obligations under the transaction documents. This document cannot be reproduced except in full, without prior written approval of the Company. Any unauthorized alteration, forgery or falsification

of the content or appearance of this document is unlawful and offenders may be prosecuted to the fullest extent of the law.