Appendix A. Test Photos

Page No. : A1 of A8 FCC ID : SH6MB1000

1. Photographs of Conducted Emissions Test Configuration



FRONT VIEW



REAR VIEW

Page No. : A2 of A8 FCC ID : SH6MB1000




SIDE VIEW

Page No. : A3 of A8 FCC ID : SH6MB1000

2. Photographs of Radiated Emissions Test Configuration

For radiated emissions 9kHz~30MHz



FRONT VIEW




REAR VIEW


Page No. : A4 of A8 FCC ID : SH6MB1000

For radiated emissions 30MHz~1GHz

Transmitter Mode




FRONT VIEW




REAR VIEW

Page No. : A5 of A8 FCC ID : SH6MB1000

Receiver Mode



FRONT VIEW




REAR VIEW


Page No. : A6 of A8 FCC ID : SH6MB1000

For radiated emissions above 1GHz

Transmitter Mode




FRONT VIEW




REAR VIEW

Page No. : A7 of A8 FCC ID : SH6MB1000

Receiver Mode



FRONT VIEW



REAR VIEW

Page No. : A8 of A8 FCC ID : SH6MB1000