

**APPENDIX 3: Photographs of test setup**

**Conducted Emission**

Sleeve Antenna





Collinear Antenna





## Radiated Spurious Emission


Sleeve Antenna  
Below 1 GHz





Above 1 GHz



Collinear Antenna  
Below 1 GHz




Above 1 GHz




**Worst Case Position**


Module  
X-axis



Y-axis



Z-axis




Sleeve Antenna  
X-axis




Collinear Antenna  
X-axis



Z-axis



Z-axis



**End of Report**