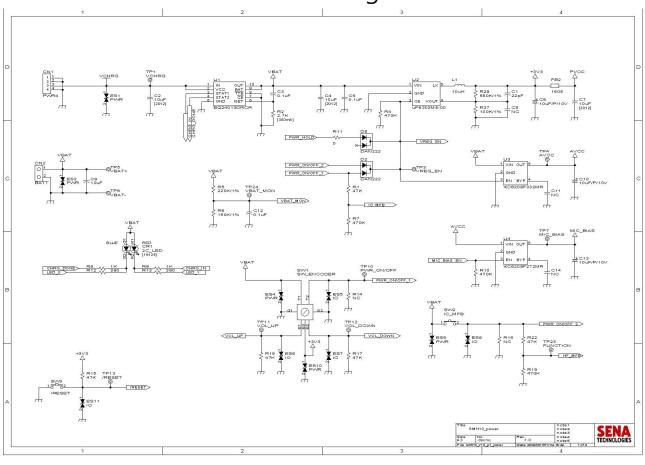
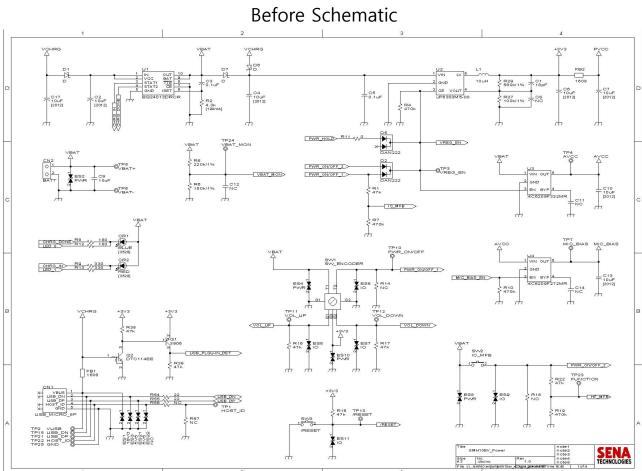
# **USB Port Change Part**






After Schematic


## Change list

Item	before	after	비고
DIODE	-	D6,D7	ADD
Micro USB 5P	DC POWER JACK (CN1)	CN1	CHANGE
BEAD	-	FB1	ADD
NPN TR	-	Q2	ADD
PNP TR	-	Q1	ADD
RESISTANCE	-	R38, R39, R54, R55, R53	ADD
CONDENSER	-	C26, C27, C17	ADD
LED(BLUE)	DUAL LED	CR1	CHANGE
LED(RED)	DUAL LED	CR2	CHANGE

### **Internal Photo**

### Before





#### After



