## **Bluetooth**® Module

## EYSMJCS (RF+Baseband (Class 2) USB)

User's Manual

In case you adopt this module and design some appliance, please ask for the latest specifications from the local sales office.

We wish the customer to request the Specification Report when the design for the mass production begins because the content of this Data Report might change without a previous notice to the customer.

The *Bluetooth*<sup>®</sup> word mark and logos are owned by the *Bluetooth* SIG, Inc. and any use of such marks by TAIYO YUDEN CO., LTD. is under license.

TAIYO YUDEN Confidential & Tentative

## **Document constituent list**

Control name	Control No.	Document Page
General Items	HD-AG-A071063	1/3 - 3/3
Absolute maximum ratings	HD-AM-A071063	1/1
Electrical characteristics	HD-AE-A071063	1/3-3/3
Electrical characteristics	HD-AE-B071063	1/2 - 2/2
Electrical characteristics	HD-AE-C071063	1/13 - 13/13
Electrical characteristics	HD-AE-D071063	1/10- 10/10
Circuit schematic	HD-MC-A071063	1/1
Outline / Appearance	HD-AD-A071063	1/1
Outline / Appearance	HD-AD-B071063	1/1
Pin Layout	HD-BA-A071063	1/1

Rev. record

24-Aug.-2007> Ver.0.1

TAIYO YUDEN Confidential & Tentative

Control No.		Control name
HD-AG-A071063	(1/3)	General Items

#### Scope

This specification ("Specification") applies to the hybrid IC "EYSMJCS" for use *Bluetooth*® module ("Product") manufacture by TAIYO YUDEN Co., Ltd. ("TAIYO YUDEN")

- 1. User's Code: **EYSMJCS** (USB I/F Support)
  - Type: EYSMJCS
- 2. Function: Radio frequency transfer Module (power class 2). *Bluetooth*® standard Ver 2.0+EDR conformity
- 3. Application: Laptop PC
- 4. Structure: Hybrid IC loaded with silicon monolithic semiconductor
- 5. Outline: FFC/FPC Connector Type
- 6. Marking: TBD
- 7. Features:
  - -Bluetooth® 2.0+EDR conformity
  - -USB Interface
  - -Point-to-Multipoint (7 Slaves)
  - -Encryption
  - -Hold, Sniff and Park Mode
  - -Supported Link Type: ACL
  - -AFH
  - -EDR (Enhanced Data Rate)
- 8. Packing: TBD
- 9. Terminal: Data input-output (6pin Cable Connector)

RF input-output (Antenna)

- 10. Mount: TBD
- 11. Notes:
  - a. Any question arising from this Specification shall be solved through mutual discussion by the parties hereof.
  - b. This Product is not designed for radiation durable and should not be used under the circumstance of radiation.

TAIYO YUDEN Confidential & Tentative

Control No.		Control name
HD-AG-A071063	(2/3)	General Items

- c. The operating conditions of this Product are as shown in this Specification. Please note that TAIYO YUDEN shall not be liable for a failure and/or abnormality which is caused by use under the conditions other than the operating conditions hereof.
- d. This Product mentioned in this Specification is manufactured for use in Laptop PC. Before using this Product in any special equipment (such as medical equipment, space equipment, air craft, disaster prevention equipment), where higher safety and reliability are duly required, the applicability and suitability of this Product must be fully evaluated by the customer at its sole risk to ensure correct and safety operation of those special equipments. Also, evaluation of the safety function of this Product even for use in general electronics equipment shall be thoroughly made and when necessary, a protective circuit shall be added in design stage, all at the customer's sole risk.
- e. TAIYO YUDEN warrants only that this Product is in conformity with this Specification for one year after purchase and shall in no event give any other warranty.
- f. The warranty period shall be one year.
- g. Communication between this Product and others might not be established nor maintained depending upon radio environment or operating conditions of this Product and other *Bluetooth*® products.
- h. This Product is designed for use in products which comply with *Bluetooth*® Specifications (Ver 2.0+EDR) ("Bluetooth Specifications"). TAIYO YUDEN disclaims and is not responsible for any liability concerning infringement by this Product under any intellectual property right owned by third party in case the customer uses this Product in any product which does not comply with Bluetooth Specifications (the "non-complying products"). Furthermore, TAIYO YUDEN warrants only that this Product complies with this Specification and does not grant any other warranty including warranty for application of the non-complying products.
- i. TAIYO YUDEN dose not render updating or upgrading service for the firmware in the Module.
- j. In order to take tests for getting the certification of each country's Radio Law with a device incorporating this module, it is necessary to make the software in Host to put the module into test condition. Please contact TAIYO YUDEN for farther details.
- k. Please evaluate adequately our module incorporated to your products before mass production.
- This Product operates in the unlicensed ISM band at 2.4GHz. In case this Product is used around the other
  wireless devices which operate in same frequency band of this Product, there is a possibility that
  interference occurs between this Product and such other devices. If such interference occurs, please stop
  the operation of other devices or relocate this Product before using this Product or do not use this Product
  around the other wireless devices.

TAIYO YUDEN Confidential & Tentative

Control No. HD-AG-A071063	(3/3)	Control name General Items
------------------------------	-------	-------------------------------

- m. Containment of hazardous substance in this Product
  - \*Pb (Lead) : Non use
  - \*Additional RoHS regulation substance (Cd.Hg.Cr+6.PBB.PBDE) :Non use
- n. In addition when this Product is used under environmental conditions such as over voltage which are not guaranteed, it may be destroyed in short mode. To ensure the security of customer's product, please add an extra fuse or/and a protection circuit for over voltage.
- p. In some cases, TAIYO YUDEN may use replacements as component parts of Products. Such replacement shall apply only to component part of Products, which TAIYO YUDEN deems it possible to replace or substitute according to (i) Scope provided in this Specification (e.g. Official Standard (Type Approvals, Bluetooth LOGO etc.)) and (ii) Quality of Products. TAIYO YUDEN also ensures traceability of such replacement on production lot basis.
- r. Do not alter Hardware and/or Software of this Product.
  Please note that TAIYO YUDEN shall not be liable for any problem if it is caused by customer's alteration of Hardware or/and Software without Taiyo Yuden's prior approvals.

This module is still under development, thus specifications do not guarantee both the quality and reliability at the time of shipment. Since the specifications and mass production of the module are not confirmed either, the contents of the technical notes are subject to change without any prior notice.

TAIYO YUDEN Confidential & Tentative

Control No.		Control name
HD-AM-A 071063	(1/1)	Absolute maximum ratings

### Absolute maximum ratings

Item	Symbol			Rating	Remark		
Item	Symbol	Min.	Тур.	Max.	Unit	Kemark	
Supply voltage	VDD	-0.3		3.6 V		Ta=25 degrees C, GND reference	
Input voltage	Vin	-0.3		VDD+0.3 V		I/O terminals except USB interface	

### Recommendation operating range

Item	Symbol		R	Remark		
Item	Symbol	Min.	Тур.	Max.	Unit	Kemark
Supply voltage	VDD	3.15	3.3	3.45	V	
Supply voltage ripple and spike noise	VDD_rn			(30)	mVp-p	Note 1
Operation temperature range	Topr	0	25	70	Degrees C	Humidity=40%RH Note 2
Storage temperature range	Tstg	-30	25	85	Degrees C	Humidity=40%RH Note 3

#### Notes:

- 1. To fill the standard of "Supply voltage ripple and spike noise", the capacitor, which has the capacity of 2.2uF or more, should be put in the terminal VDD outside as a bypass capacitor.
- 2. Operating temperature range is set to satisfy products electrical characteristics in the short term.

  In terms of product life cycle when it is used in condition of varying from TYP standard in the long term, please refer to the reliability condition.
- 3. Storage temperature range is the condition for transportation and storage in temporary.

TAIYO YUDEN Confidential & Tentative

Control No.		Control name
HD-AE-A071063	(1/3)	Electrical characteristics

### **Electrical characteristic**

## **DC** Specifications

The Specification applies for Topr.= 25 degrees C, VDD=3.3V

No.	Parameter	Condition	Symbol	Min.	Тур.	Max.	Unit	Remark
1	Normal supply voltage		VDD	3.15	3.3	3.45	V	
2	Input Low Voltage 1	/RESET, PIOX	VIL1	-0.3		0.8	V	
3	Input Low Voltage 2	USB_D+, USB_D-	VIL2	-		0.8	V	
4	Input High Voltage 1	/RESET, PIOX	VIH1	0.7xVDD		VDD+0.3	V	
5	Input High Voltage 2	USB_D+, USB_D-	VIH2	2.0		-	V	
6	Output Low Voltage 1	PIOX	VOL1	-		0.4	V	IOL=4mA
7	Output Low Voltage 2	USB_D+, USB_D-	VOL2	-		0.3	V	
8	Output High voltage 1	PIOX	VOH1	VDD-0.4		-	V	IOH=-4mA
9	Output High voltage 2	USB_D+, USB_D-	VOH2	2.8		-	V	
10	Peak current	Continuous Rx	Iccp1		(42)	(120)	mA	Notes 3, 4
11	Average current1	Sniff mode (Slave only)	Icca1		(10)	-	mA	Notes 1, 3, 4
12	Average current2	Standby mode	Icca2		(9)	-	mA	Notes 3, 4
13	Average current3	Send DM1packet (Master)	Icca3		(36)	-	mA	Notes 3, 4
14	Average current4	Receive DM1packet (Slave)	Icca4		(37)	-	mA	Notes 3, 4
15	Average current5	Hold mode (Slave only)	Icca5		(9)	-	mA	Notes 3, 4
16	Average current6	Park mode (Slave only)	Icca6		(9)	-	mA	Notes 2, 3, 4

#### Notes:

1. Sniff mode parameter. Max interval 0050h

Min interval 0010h Attempt 0005h Timeout 0005h Max interval 0100h

2. Park mode parameter. Max interval 0100h Min interval 0010h

- 3. The consumption current might fluctuate with the condition of radio communication, host performance and test circuit.
- 4. The value may fluctuate several (mA) depending on Firmware version.

TAIYO YUDEN Confidential & Tentative

Control No.		Control name
HD-AE-A071063	(2/3)	Electrical characteristics

#### **AC Specifications**

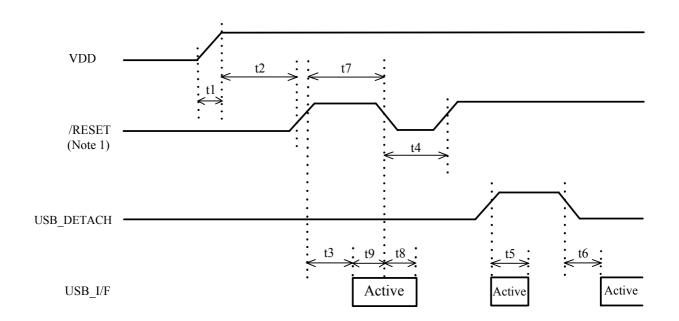
The Specification applies for Topr.= 25 degrees C, VDD=3.3V

No.	Parameter	Condition	Symbol	Min	Тур	Max	Unit	Remark
1	VDD Rise Time from 0V to 3.15V		t1	0		2	ms	Note 1
2	VDD= 3.15V to /RESET High		t2	10			ms	Note 2
3	/RESET High to Module Ready		t3		(100)	3000	ms	Notes 3, 4
4	/RESET Pulse Width		t4	6			ms	
5	DETACH High to USB I/F High-Z		t5			130	ms	
6	DETACH Low to USB I/F Active		t6	0		10	ms	
7	/RESET High to /RESET Low		t7	3000			ms	Note 5
8	/RESET Low to USB_I/F High-Z		t8	0		10	ms	
9	Module Active to /RESET Low		t9	0			ms	Note 5
10	/RESET Low to VDD_3.3V Off		t10	0			ms	

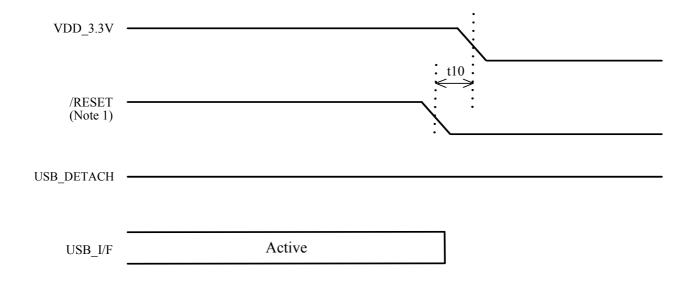
#### Notes:

- 1. This module has an internal flash memory and a function to erase/sort unnecessary data if certain HCI commands are issued and consume more than a certain level of free space in the flash memory. This operation occurs at every module initialization (power-on).
  - If supply voltage becomes non-defined states during initialization or writing in flash memory, data in flash memory might be destroyed. If the data in flash memory is destroyed, module will not work correctly. Therefore please be sure to stabilize power source before /RESET release.
  - In addition please design module peripheral circuits to avoid temporary blackout of power source during operation. Please refer HD-AE-C 071063 for HCI command which rewrites flash memory data.
- 2. Input /RESET signal of 10ms and more in condition of VDD\_3.3V at over 3.15V.
- 3. When the module is ready to accept the command, its module outputs the "0F 04 00 01 00 00" (Hex) USB to the Data Line. After that, please access to the module.
- 4. The Typ. is a reference value. The value may change depending on the firmware version and conditions of use.
- 5. You don't need to wait to if you confirm that this module has output "0F 04 00 01 00 00" (Hex).

Control No.		Control name
HD-AE-A071063	(3/3)	Electrical characteristics



Timing Diagram for Power Up Sequence



Timing Diagram for Power Down Sequence

TAIYO YUDEN Confidential & Tentative

Control No.		Control name
HD-AE-B071063	(1/2)	Electrical characteristics

## RF Specifications at Basic Rate

The Specification applies for Ta=25 degrees C, VDD=3.3V

No.	Parameter	Condition	Symbol	Min	Typ	Max	Unit	Remark
1	Frequency band		FREQ	2400		2483.5	MHz	
2	Tx power		PO	-6	0	+4	dBm	
3	Modulation characteristics 1	dF1: F0(11110000)	M1	140		175	kHz	
4	Modulation characteristics 2	dF2: AA(10101010)	M4	115			kHz	
5	Modulation characteristics 3	dF2/dF1	MC	0.8				
6	In-band spurious emission 2	2MHz( M-N =2)	ISE1			-20	dBm	
7	emission 3	3MHz or greater ( M-N >=3)	ISE2			-40	dBm	
8	Initial Carrier Frequency		ICF	-75		+75	kHz	
9	Frequency Drift 1	DH1	FD1	-25		+25	kHz	
10	Frequency Drift 2	DH3,DH5	FD2	-40		+40	kHz	
11	Drift rate	DH1,DH3,DH5	DR			400	Hz/us	
12	C/I co-channel		CIC			11	dB	-60dBm
13	C/I 1MHz		CI1			0	dB	-60dBm
14	C/I 2MHz		CI2			-30	dB	-60dBm
15	C/I >= 3MHz		CI3			-40	dB	-67dBm
16	C/I Image		CI4			-9	dB	-3MHz offset -67dBm
17	C/I Image +/- 1MHz		CI5			-20	dB	-67dBm
18	Out-of-Band Blocking 1	30MHz to 2000MHz f=2460MHz	OBB1			-10	dBm	BER<=0.1
19	Out-of-Band Blocking 2	2000 to 2399MHz f=2460MHz	OBB2			-27	dBm	BER<=0.1
20	Out-of-Band Blocking 3	2484 to 3000MHz f=2460MHz	OBB3			-27	dBm	BER<=0.1 %
21	Out-of-Band Blocking 4	3000MHz to 12.75GHz f=2460MHz	OBB4			-10	dBm	BER<=0.1
22	Maximum Input Level		MAXP	-20			dBm	BER<=0.1
23	20dB Bandwidth		B20			1	MHz	
24	Sensitivity-single	DH1	SEN1			-70	dBm	BER<=0.1
25	Sensitivity-multi	DH3,DH5	SEN2			-70	dBm	BER<=0.1

TAIYO YUDEN Confidential & Tentative

Control No.		Control name
HD-AE-B071063	(2/2)	Electrical characteristics

## **RF Specifications at EDR**

The Specification applies for Ta=25 degrees C, VDD = 3.3V

No.	Parameter	Condition	Symbol	Min	Тур	Max	Unit	Remark
1	RMS DEVM 1	Pai/4DQPSK	RDE1			0.20		
2	RMS DEVM 2	8DPSK	RDE2			0.13		
3	Peak DEVM 1	Pai/4DQPSK	PDE1			0.35		
4	Peak DEVM 2	8DPSK	PDE2			0.25		
5	99% DEVM 1	Pai/4DQPSK	D991			0.30		
6	99% DEVM 2	8DPSK	D992			0.20		
7	EDR In-band spurious emission 1	M-N =1	EISE1	26			dB	
8	EDR In-band spurious emission 2	M-N =2	EISE2			-20	dBm	
9	EDR In-band spurious emission 3	M-N =3	EISE3			-40	dBm	
10	EDR Initial Carrier Frequency		EICF	-75		+75	kHz	
11	EDR Drift		ED	-10		+10	kHz	
12	Relative transmit power	PDPSK	RTP	PGFSK -4		PGFSK +1	dB	
13	Actual Sensitivity Level	2-DH5(3-DH5) 16000000bit	ESEN			-70	dBm	BER= 10 <sup>-4</sup>
14	BER Floor Performance	2-DH5(3-DH5) 160000000bit	FSEN			-60	dBm	BER= 10 <sup>-5</sup>
15	C/I co-channel	2-DH5	2CIC			13	dB	-60dBm
16	C/I 1MHz	2-DH5	2CI1			0	dB	-60dBm
17	C/I 2MHz	2-DH5	2CI2			-30	dB	-60dBm
18	C/I >= 3MHz	2-DH5	2CI3			-40	dB	-67dBm
19	C/I Image	2-DH5	2CI4			-7	dB	-67dBm -3MHz offset
20	C/I Image +/- 1MHz	2-DH5	2CI5			-20	dB	-67dBm
21	C/I co-channel	3-DH5	3CIC			21	dB	-60dBm
22	C/I 1MHz	3-DH5	3CI1			5	dB	-60dBm
23	C/I 2MHz	3-DH5	3CI2			-25	dB	-60dBm
24	C/I >= 3MHz	3-DH5	3CI3			-33	dB	-67dBm
25	C/I Image	3-DH5	3CI4			0	dB	-67dBm -3MHz offset
26	C/I Image +/- 1MHz	3-DH5	3CI5			-13	dB	-67dBm
27	Maximum Input Level	2-DH5(3-DH5)	EMAX P	-20			dBm	

Note:

**Bluetooth**® standard Ver 2.0+EDR conformity

**Command Description** 

TAIYO YUDEN Confidential & Tentative

Control No.		Control name
HD-AE-C071063	(1/13)	Electrical characteristics

Supported HCI Commands / HCI Events

The *Bluetooth*<sup>®</sup> functions of this module is as written in the attached PICS. Depending on firmware version Upgrade, the *Bluetooth*<sup>®</sup> functions are subject to change without notice.

Command (Hex)

Group (Hex)

## **HCI COMMAND LIST**

#### Firmware Version 21e (Build3164)

Returns

LINK CONTROL							
Inquiry							
HCI_Inquiry	0x0401	1	1	LAP Inquiry Length Num Responses		Yes	
HCI Inquiry Cancel	0x0402	1	2	·	Status	Yes	
HCI_ Periodic_ Inquiry _Mode	0x0403	1	3	Max Period Length Min Period Length LAP Inquiry Length Num Responses	Status	Yes	
HCI _Exit _Periodic _Inquiry _Mode	0x0404	1	4		Status	Yes	

Parameters

### **Connection Management**

Connection management							
				BD ADDR			
				Packet Type			
HCL Crasta Compostion	0x0405	1	5	Page Scan Repetition Mode		Yes	
HCI _Create_ Connection	0X0405	1	3	Page Scan Mode	1	res	a,b
				Clock Offset	1		
				Allow Role Switch	1		
HCL D.	0.0406	1		Connection Handle		37	1
HCI_Disconnect	0x0406	1	6	Reason	1	Yes	b
HGI 411 000 C +:	0.0407	1	7	SCO Handle		37	b,c,
HCI _Add _SCO _Connection	0x0407	1	7	Packet Type	1	Yes	d,j,p
yray a a a	0.0400		0		Status	**	
HCI _Create _Connection _Cancel	0x0408	1	8	BD ADDR	BD ADDR	Yes	1
yyay i a a a a a a	0.0400		_	BD ADDR	_	**	
HCI _Accept _Connection _Request	0x0409	1	9	Role	1	Yes	
HCI Reject Connection Request	0x040A	1	A	BD ADDR		Yes	
	CI_Change_Connection_Packet 0x040F 1		Connection Handle		Yes		
_Type		1	F	Packet Type		Yes	
				Connection Handle			
				Transmit Bandwidth	1		l,m,
WGV G . G . I				Receive Bandwidth			
HCI _Setup _Synchronous	0x0428	1	28	Max_Latency		Yes	
_Connection				Voice Setting			o,p
				Retransmission Effort	1		
				Packet_Type	1		
				BD ADDR			
				Transmit_Bandwidth	1		
				Receive Bandwidth	1		
HCI _Accept _Synchronous	0x0429	1	29	Max Latency	1	Yes	l,m,o
_Connection _Request				Content Format	1		, ,-
				Retransmission Effort	1		
				Packet Type	1		
HCI Reject Synchronous				BD ADDR			
_Connection _Request	0x042A	1	2A	Reason	1	Yes	l,m,o
	L	l	l	1000011	1	<u> </u>	

TAIYO YUDEN Confidential & Tentative

Control No.		Control name
HD-AE-C071063	(2/13)	Electrical characteristics

## Authentication / Pairing

HCI_Link_Key_Request_Reply 02	0x040B	1	В	BD ADDR	Status	Yes
	0X040B	1	Б	Link Key	BD ADDR	ies
HCI _Link _Key _Request	0x040C	1	С	BD ADDR	Status	Yes
_Negative _Reply	0x040C	1		BD ADDR	BD ADDR	168
HCI_PIN_Code_Request_Reply 0x040D 1 D		BD ADDR	Status			
	0x040D 1	1	D	PIN Code Length	BD ADDR	Yes
				PIN Code		
HCI _PIN _Code _Request	0x040E	1	E	BD ADDR	Status	Yes
_Negative _Reply	0X040E	1	L	BD ADDR	BD ADDR	103
HCI _Authentication _Requested	0x0411	1	11	Connection Handle		Yes
HCI_Change _Connection _Link _Key	0x0415	1	15	Connection Handle		Yes

## Encryption

HCI Set Connection Encryption	0x0413	1	1   13	Connection Handle	Yes	
HCl_Set_Connection_Encryption	0X0413	1		Encryption Enable	108	
HCI Master Link Key	0x0417	1	17	Key Flag	Yes	

## Remote Information

				BD ADDR Page Scan Repetition Mode			
HCI _Remote _Name_ Request	0x0419	1	19	Page Scan Mode Clock Offset		Yes	
HCI _Remote _Name _Request _Cancel	0x041A	1	1A	BD_ADDR	Status BD_ADDR	Yes	1
HCI _Read _Remote _Supported _Features	0x041B	1	1B	Connection Handle		Yes	
HCI _Read _Remote _Extended _Features	0x041C	1	1C	Connection Handle Page_Number		Yes	1
HCI _Read _Remote _Version _Information	0x041D	1	1D	Connection Handle		Yes	
HCI _Read _Clock _Offset	0x041F	1	1F	Connection Handle		Yes	
					Status		
HCI Read LMP Handle	0x0420	1	20	Connection Handle	Connection Handle	Yes	1
TICI_Read_EMI _Handle	0.0420	000420 1 2	20	Connection Handle	LMP_Handle	103	1
					Reseved		

TAIYO YUDEN Confidential & Tentative

Control No.		Control name
HD-AE-C071063	(3/13)	Electrical characteristics

## LINK POLICY

LINK POLICY							
				Connection Handle			
HCI _Hold _Mode	0x0801	2	1	Hold Mode Max Interval		Yes	
				Hold Mode Min Internal			
				Connection Handle			
				Sniff Mode Max Interval	7		
HCI _Sniff _Mode	0x0803	2	3	Sniff Mode Min Interval	7	Yes	
				Sniff Attempt	7		
				Sniff Timeout			
HCI _Exit _Sniff _Mode	0x0804	2	4	Connection Handle		Yes	
				Connection Handle			
HCI _Park _State	0x0805	2	5	Beacon Max Interval		Yes	k
				Beacon Min Interval			
HCI _Exit _Park _State	0x0806	2	6	Connection Handle		Yes	k
				Connection Handle			
				Flags	7		
				Service Type			
HIC _QoS _Setup	0x0807	2	7	Token Rate		Yes	e,m
				Peak Bandwidth	7		
				Latency	7		
				Delay Variation	7		
					Status		
HCI _Role _Discovery	0x0809	2	9	Connection Handle	Connection Handle	Yes	
					Current Role		
LICI Switch Dolo	0x080B	2	В	BD ADDR		Yes	
HCI _Switch _Role	UXU8UB	2	ь	Role	7	ies	
					States		
HCI _Read _Link _Policy _Settings	0x080C	2	C	Connection Handle	Connection Handle	Yes	
					Link Policy Settings		
HCI Write Link Deliev Cettings	0x080D	2	D	Connection Handle	States	V	
HCI _Write _Link _Policy _Settings	UXU8UD	2	D	Link Policy settings	Connection Handle	Yes	
HCI _Read _Default _Link _Policy					Status		
	0x080E	2	E		Default Link Policy	Yes	1
_Settings					Settings		
HCI _Write _Default _Link _Policy	0x080F	2	F	Default Link Policy	Status	Yes	1
_Settings	OXUSUL	2	Г	Settings	Status	168	1
				Connection Handle			
				Flags	_		
				Flow direction			
HCL Flow Specification	00010	2	10	Service Type		No	1
HCI_Flow_Specification	0x0810	2	10	Token Rate		No	l,m
				Token Bucket Size			
				Peak Bandwidth	7		
				Access Latency			

TAIYO YUDEN Confidential & Tentative

Control No.		Control name
HD-AE-C071063	(4/13)	Electrical characteristics

### **HOST CONTROLLER & BASEBAND**

HCI Set Event Mask	0x0C01	3	1	Event Mask	States	Yes	
HCI Reset	0x0C03	3	3		States	Yes	
HCI _Set _Event _Filter	0x0C05	3	5	Filter Type Filter Condition Type	States	Yes	
HCI_Flush	0x0C08	3	8	Condition  Connection Handle	States	Yes	
HCI Read PIN Type	0x0C09	3	9	Connection France	Connection Handle States	Yes	
		-			PIN Type		
HCI _Write _PIN _Type	0x0C0A	3	A	PIN Type	States	Yes	
HCI _Create _New _Unit _Key	0x0C0B	3	В	DD 4 DDD	States	Yes	
HCI_Read_Stored_Link_Key	0x0C0D	3	D	BD ADDR Read All Flag	States Max Num Keys Num Keys Read	Yes	
HCI _Write _Stored _Link _Key	0x0C11	3	11	Num Keys To Write BD ADDR [I] Link Key [I]	States Num Keys Written	Yes	n
HCI _Delete _Stored _Link _Key	0x0C12	3	12	BD ADDR Delete All Flag	States Num Keys Deleted	Yes	n
HCI Write Local Name	0x0C13	3	13	Local Name	States	Yes	f,k
HCI _Read _Local _Name	0x0C14	3	14		States Local Name	Yes	,
HCI _Read _Connection _Accept _Timeout	0x0C15	3	15		States Conn Accept Timeout	Yes	
HCI _Write _Connection _Accept _Timeout	0x0C16	3	16	Conn Accept Timeout	States	Yes	
HCI _Read _Page _Timeout	0x0C17	3	17		States Page Timeout	Yes	
HCI _Write _Page _Timeout	0x0C18	3	18	Page Timeout	States	Yes	
HCI _Read _Scan _Enable	0x0C19	3	19		States Scan Enable	Yes	
HCI _Write _Scan _Enable	0x0C1A	3	1A	Scan Enable	States	Yes	
HCI _Read _Page _Scan _Activity	0x0C1B	3	1B		States Page Scan Interval Page Scan Window	Yes	
HCI _Write _Page _Scan _Activity	0x0C1C	3	1C	Page Scan Interval Page Scan Window	States	Yes	
HCI _Read _Inquiry _Scan _Activity	0x0C1D	3	1D		States Inquiry Scan Interval Inquiry Scan Window	Yes	
HCI _Write _Inquiry _Scan _Activity	0x0C1E	3	1E	Inquiry Scan Interval Inquiry Scan Window	- States	Yes	
HCI _Read _Authentication _Enable	0x0C1F	3	1F		States Authentication Enable	Yes	
HCI _Write _Authentication _Enable	0x0C20	3	20	Authentication Enable	States	Yes	
HCI _Read _Encryption _Mode	0x0C21	3	21		States Encryption Mode	Yes	
HCI _Write _Encryption _Mode	0x0C22	3	22	Encryption Mode	States	Yes	
HCI _Read _Class _of _Device	0x0C23	3	23		States Class of Device	Yes	
HCI _Write _Class _of _Device	0x0C24	3	24	Class of Device	States	Yes	
HCI _Read _Voice _Setting	0x0C25	3	25		States Voice Setting	Yes	
HCI Write Voice Setting	0x0C26	3	26	Voice Channel setting	States	Yes	

Control No.		Control name	
HD-AE-C071063	(5/13)	Electrical characteristics	

	1			T	T ~		
HCI _Read _Automatic _Flush	0.0007		27		States		
_Timeout	0x0C27	3	27	Connection Handle	Connection Handle	Yes	
HOLWIA A C FI 1				C	Flush Timeout		
HCI _Write _Automatic _Flush_ Timeout	0x0C28	3	28	Connection Handle Flash Timeout	States Connection Handle	Yes	
HCI _Read _Num _Broadcast_ Retransmission	0x0C29	3	29		States	Yes	
HCI _Write _Num _Broadcast_ Retransmission	0x0C2A	3	2A	Num Broadcast Retransmission	States	Yes	
HCI _Read _Hold _Mode _Activity	0x0C2B	3	2B		States Hold Mode Activity	Yes	
HCI _Write _Hold _Mode _Activity	0x0C2C	3	2C	Hold Mode Activity	States	Yes	
HCI _Read _Transmit _Power				Connection Handle	States		
_Level	0x0C2D	3	2D	Туре	Connection Handle Power Level	Yes	
HCI _Read _Synchronous _Flow					States		
_Control _Enable	0x0C2E	3	2E		Synchronous Flow Control Enable	No	c,d,k
HCI _Write _ Synchronous _Flow _Control _Enable	0x0C2F	3	2F	Synchronous Flow Control Enable	States	No	c,d,k
HCI _Set _Controller _To _Host _Flow _Control	0x0C31	3	31	Flow Control Enable	States	Yes	k
				Host ACL Data Packet			
				Length			
	0x0C33	3	33	Host SCO Data Packet	- States	Yes	
HCI _Host _Buffer _Size				Length Host Total Num ACL Data			
				Packets			
				Host Total Num SCO Data			
				Packets			
				Number of Handles			
HCI _Host _Number _Of	0x0C35	3	35	Connection handle [I]		Yes	
_Completed _Packets				Host Num of Completed Packets [I]			
					States		
HCI _Read _Link _Supervision	0x0C36	3	36	Connection Handle	Connection Handle	Yes	
_Timeout	0.10050				Link Supervision	100	
HOL W. T. L. C.			1	G : 11 11	Timeout		
HCI _Write _Link _Supervision Timeout	0x0C37	3	37	Connection Handle	States	Yes	
HCI Read Number Of Support				Link Supervision Timeout	Connection Handle States	-	
IAC	0x0C38	3	38		Num Support IAC	Yes	
					States		
HCI _Read _Current _IAC _LAP	0x0C39	3	39		Num Current IAC	Yes	
					IAC LAP [I]	1 - 30	
HCI _Write _Current _IAC _LAP	0x0C3A	3	3A	Num Current IAC IAC LAP [I]	States	Yes	
HCI _Read _Page _Scan _Period Mode	0x0C3B	3	3B		States Page Scan Period Mode	Yes	
HCI _Write _Page _Scan _Period	0.0000		1.0	D 0 D 1 111 1		1	
_Mode	0x0C3C	3	3C	Page Scan Period Mode	States	Yes	
HCI _Read _Page _Scan _Mode	0x0C3D	3	3D		States Page Scan Mode	Yes	j
HCI _Write _Page _Scan _Mode	0x0C3E	3	3E	Page Scan Mode	States	Yes	h,j
HCI_Set_AFH_Host_Channel				AH Host Channel			
_Classification	0x0C3F	3	3F	Classification	Status	Yes	1

## TAIYO YUDEN Confidential & Tentative

Control No.		Control name	
HD-AE-C071063	(6/13)	Electrical characteristics	

HOLD III C T	0.0042	2	12		Status	37	1
HCI _Read _Inquiry _Scan _Type	0x0C42	3	42		Inquiry Scan Type	Yes	1
HCI _Write _Inquiry _Scan _Type	0x0C43	3	43	Inquiry Scan Type	Status	Yes	1
HCI Read Inquiry Mode	0x0C44	3	44		Status	Yes	1
Tier_Read_Inquiry_Wode	0.00044	3	44		Inquiry Mode	103	1
HCI _Write _Inquiry _Mode	0x0C45	3	45	Inquiry Mode	Status	Yes	1
HCI Read Page Scan Type	0x0C46	3	46		Status	Yes	1
Tiel_Read_l age _Sean_lype	0.00040	3	40		Page Scan Type	103	1
HCI _Write _Page _Scan _Type	0x0C47	3	47	Page Scan Type	Status	Yes	1
HCI Dard AEH Channel					Status		
HCI_Read_AFH_Channel	0x0C48	3	48		AFH Channel	Yes	1
_Assessment _Mode					Assessment Mode		
HCI _Write _AFH _Channel	0x0C49	3	49	AFH Channel	Status	Vac	1
Assessment Mode	0X0C49	3	49	Assessment Mode	Status	Yes	1

## INFORMATIONAL PARAMETERS

HCI_Read_Local_Version_ Information	0x1001	4	1		Status HCI Version HCI Revision LMP Version Manufacturer Name	Yes	
HCI_Read_Local_Supported Commands	0x1002	4	2		LMP Subversion Status Supported Commands	Yes	1
HCI _Read _Local _Supported _Features	0x1003	4	3		Status  LMP_Features	Yes	
HCI _Read _Local _Extended _Features	0x1004	4	4	Page number	Status Page number Maximum Page Number Extended LMP Features	Yes	1
HCI _Read _Buffer _Size	0x1005	4	5		Status HC ACL Data Packet Length HC Synchronous Data Packet Length HC Total Num ACL Data Packet HC Total Num Synchronous Data Packet	Yes	
HCI _Read _Country _Code	0x1007	4	7		Status Country Code	Yes	j
HCI _Read _BD _ADDR	0x1009	4	9		Status BD ADDR	Yes	

TAIYO YUDEN Confidential & Tentative

Control No.		Control name
HD-AE-C071063	(7/13)	Electrical characteristics

### STAUS PARAMETERS

HCI_Read_Failed_Contact _Counter	0x1401	5	1	Connection Handle	Status Connection handle Failed Contact Counter	Yes	
HCI _Reset _Failed _Contact Counter	0x1402	5	2	Connection Handle	Status Connection handle	Yes	
HCI _Read _Link _Quality	0x1403	5	3	Connection Handle	Status Connection Handle Link Quality	Yes	k
HCI_Read_RSSI	0x1405	5	5	Connection Handle	Status Connection Handle RSSI	Yes	
HCI _Read _AFH _Channel _Map	0x1406	5	6	Connection Handle	Status Connection Handle AFH Mode AFH Channel Map	Yes	1
HCI_Read_Clock	0x1407	5	7	Which Clock Connection Handle	Status Connection Handle AFH Mode AFH Channel Map	Yes	1

### **TESTING**

HCI Read Loopback Mode	0x1801	6	1		States	Yes	
TICT_Read_Loopback_Wode	0X1601	0	1		Loopback Mode	108	
HCI _Write _Loopback _Mode	0x1802	6	2	Loopback Mode	States	Yes	g,i
HCI _Enable _Device _Under _Test Mode	0x1803	6	3		States	Yes	

TAIYO YUDEN Confidential & Tentative

Control No.		Control name
HD-AE-C071063	(8/13)	Electrical characteristics

#### Notes:

- a) Up to seven connections: a slave of up to two masters, and/or a master of up to seven slave. Some operations restricted or non-functional in a scatternet.
- b) Chip resource limits constrain the rate at which ACL and SCO connections can be made and broken to approximately 20 per 15 seconds. The time limit can be configured.
- b) Up to three SCO links. Each SCO link can be routed over the chip's PCM interface or over HCI/BCSP. Preliminary Support for SCO over USB or H4 is in place, but testing has been light.
- No HCI SCO Host Controller to Host flow control support.
   No HCI SCO Host to Host Controller flow control support.
- e) Limited support for "best effort" and "guaranteed" Qos only.
- f) Initial device name taken from PS Keys, and so is maintained through a reset/reboot.
- g) HCI Reset does not work if the device is in local loopback mode.
- h) Optional Paging schemes are not supported.
- i) Remote ACL loopback sometimes deadlocks when the device's flow control mechanisms assert to each other.
- j) Bluetooth v1.1 specification command, deprecated in the v1.2 specification,or later; support retained for backwards compatibility.
- k) Bluetooth v1.1 specification command, renamed in the v1.2 specification, or later.

Park Mode ---> Park State

Exit Park Mode ---> Exit Park State

Set Host Controller To Host Flow Control ---> Set Controller To Host Flow Control

Change Local Name ---> Write Local Name

Read SCO Flow Control Enable ---> Read Synchronous Flow Control Enable

Write SCO Flow Control Enable ---> Write Synchronous Flow Control Enable

Get Link Quality ---> Read Link Quality

- 1) Command not in the Bluetooth v1.1 specification.
- m) Underlying Flow Specification functionality the same as for QoS Setup.
- n) Command which rewrites FROM in module
- p) CVSD not available with 3EV3 or 3EV5 EDR packets.
- q) HCI Setup Synchronous Connection command does not support HV1,HV2 and HV3 Packet Type. If you want to use those Packet Types, please use HCI Add SCO connection command.

TAIYO YUDEN Confidential & Tentative

Control No.		Control name
HD-AE-C071063	(9/13)	Electrical characteristics

## **HCI EVENT LIST**

Event Description	OpCode	Parameters	Status	Notes	
-------------------	--------	------------	--------	-------	--

## Inquiry

Inquiry _Complete	0x01	Status	Yes	
		Num Responses		
		BD ADDR [I]		
Inquiry _Result		Page Scan Repetition Mode [I]		
	0x02	Page Scan Period Mode [I]	Yes	
		Page Scan Mode [I]		
		Class of Device [I]		
		Clock Offset [I]		
		Num Responses		
		BD ADDR [I]		
		Page Scan Repetition Mode [I]		
Inquiry Result with RSSI	0x22	Page Scan Period Mode [I]	Yes	b
inquity_Result_with_RSS1	UXZZ	Page Scan Mode [I]	108	U
		Class of Device [I]		
		Clock Offset [I]		
		RSSI [I]		

## **Connection Management**

Connection _Complete	0x03	Status Connection Handle BD ADDR Link Type Encryption Mode BD ADDR	Yes	
Connection _Request	0x04	Class of Device Link Type	Yes	
Disconnection _Complete	0x05	Status Connection Handle Reason	Yes	
Synchronous _Connection _Complete	0x2C	Status Connection Handle BD ADDR Link Type Transmission Interval Retransmission Window Rx Packet Length Tx Packet Length Air Mode	Yes	b
Synchronous _Connection _Changed	0x2D	Status Connection Handle Transmission Interval Retransmission Window Rx Packet Length Tx Packet Length	Yes	b

TAIYO YUDEN Confidential & Tentative

Control No.		Control name
HD-AE-C071063	(10/13)	Electrical characteristics

## Authentication / Pairing

Authentication _Complete	0x06	Status Connection Handle	Yes	
		Num Keys		
Return _Link _Keys	0x15	BD ADDR [I]	Yes	
		Link Key [I]		
PIN _Code _Request	0x16	BD ADDR	Yes	
Link _Key _Request	0x17	BD ADDR	Yes	
Link _Key _Notification	0x18	BD ADDR	Yes	
		Link Key	ies	

## Encryption

Encryption _Change	0x08	Status Connection Handle Encryption Enable	Yes	
Change _Connection _Link _Key _Complete	0x09	Status Connection Handle	Yes	
		Status		
Master _Link _Key _Complete	0x0A	Connection Handle	Yes	
		Key Flag		

## Remote Information

		Status		
Remote _Name _Request _Complete	0x07	BD ADDR	Yes	
		Remote Name		
		Status		
Read _Remote _Supported _Features _Complete	0x0B	Connection Handle	Yes	
		LMP Features		
		Status		
		Connection Handle		
Read _Remote _Version _Information _Complete	0x0C	LMP Version	Yes	
		Manufacture Name		
		LMP Subversion		
		Status		
		Connection Handle		
Read _Remote _Extended _Features _Complete	0x23	Page Number	Yes	b
		Maximum page number		
		Extended LMP Features		

Control No.		Control name
HD-AE-C071063	(11/13)	Electrical characteristics

## Link Policy

•			-	1
		Status Connection Handle		
		Flags		
		Service Type		
QoS _Setup _Complete	0x0D	Token Rate	Yes	
		Peak Bandwidth		
		Latency		
		Delay Variation		
		Status		
Role _Change	0x12	BD ADDR	Yes	
		New Role		
		Status		
Mode Change	0x14	Connection Handle	Yes	
Wode _Change	UXIT	Current Mode	103	
		Interval		
		Status		
		Connection Handle		
		Flags		
		Flow direction		
Flow _Specification _Complete	0x21	Service Type	Yes	b,c
		Token Rate		
		Token Bucket Size		
		Peak Bandwidth		
		Access Latency		

### General

General				
		Num HCI Command Packets		
Command _Complete	0x0E	Command Opcode	Yes	
		Return Parameters		
		Status		
Command _Status	0x0F	Num HCI Command Packets	Yes	
		Command Opcode		
Hardware _Error	0x10	Hardware Code	Yes	
		Number of Handles	Yes	
Number _Of _Completed _Packets	0x13	Connection Handle [I]		
		HC Num HCI Data Packets [I]		
Data _Buffer _Overflow	0x1A	Link Type	No	a
Max Slots Change	0x1B	Connection Handle	Yes	
Wax _Stots _Change	UXID	LMP Max Slots	168	
		Status		
Read _Clock _Offset _Complete	0x1C	Connection Handle	Yes	
		Clock Offset		

## Host Controller & Baseband

Flush _Occurred	0x11	Connection Handle	Yes	
Loopback _Command	0x19	HCI Command Packet	Yes	
Connection _Packet _Type _Change	0x1D	Status Connection Handle Packet Type	Yes	
QoS_Violation	0x1E	Connection Handle	No	
Page _Scan _Mode _Change	0x1F	BD ADDR Page Scan Mode	No	d
Page _Scan _Repetition _Mode _Change	0x20	BD ADDR Page Scan Repetition Mode	Yes	

TAIYO YUDEN Confidential & Tentative

Control No.		Control name
HD-AE-C071063	(12/13)	Electrical characteristics

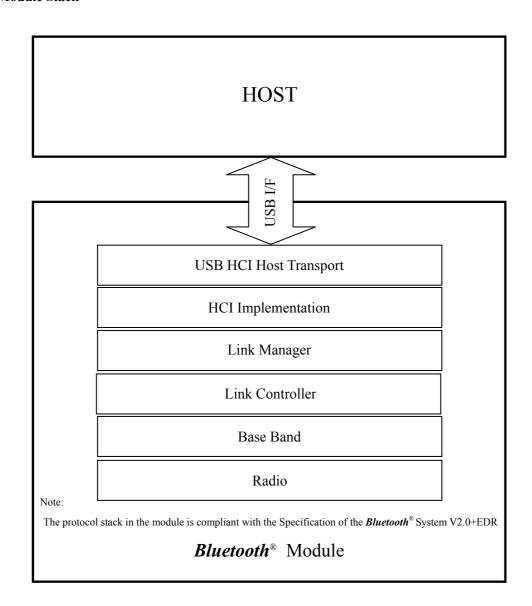
### Notes:

- a) Significance and expected recovery procedure is ill defined.
- b) Event not in the Bluetooth v1.1 specification.
- c) Event provoked by local Flow Specification command, even through the command is not implemented.
- d) Optional paging schemes not supported. Bluetooth v1.1 specification only.

TAIYO YUDEN Confidential & Tentative

Control No.		Control name	
HD-AE-C071063	(13/13)	Electrical characteristics	

### **Module Stack**



TAIYO YUDEN Confidential & Tentative

Control No.		Control name
HD-AE-D071063	(1/10)	Electrical characteristics

### PICS for Firmware Version 21d (Build3059)

The *Bluetooth*<sup>®</sup> functions of this module are as below. Depending on firmware version upgrade, the *Bluetooth*<sup>®</sup> functions are subject to change without notice.

#### **SUMMARY**

**Table 2-1: Controller Core Specification** 

Item	Specification Name	Support
1	Core Spec Version 1.1, Adopted 5 Feb 2001 (Ver. 1.1)	No
2	Core Spec Version 1.2, Adopted 5 Nov 2003 (Ver. 1.2)	No
3	Core Spec Version 2.0, Adopted 4 Nov 2004 (Ver. 2.0)	No
4	Core Spec Version 2.0 + EDR, Adopted 4 Nov 2004(Ver. 2.0 + EDR)	Yes

#### **Table 2-2: EDR Features**

Prerequisite: 2-1/4 (Ver. 2.0 + EDR)

Item	Feature	Support
1	EDR for asynchronous transports (single slot)	Yes
2	EDR for asynchronous transports (multi-slot)	Yes
3	EDR for synchronous transports	Yes

#### RF

## RF Capabilities (based on PICS proforma for Radio):

### Table A.1: RF Capabilities

Item	Capability	Status	Cummont	,	Values	
Item	Саравшу	Status	Support	Allowed	Supported	
1	Power Class (1,2 or 3)	M	Yes	13	2	
2	Power Control	C.1	Yes	-	-	
3	1-slot packets supported	M	Yes	-	-	
4	3-slot packets supported	0	Yes	-	-	
5	5-slot packets supported	0	Yes	-	-	
6	79 Channels	M	Yes	-	-	
7	Support for GFSK modulation	M	Yes	-	=	
8	Support for $\pi/4$ -DQPSK modulation	C.2	Yes	-	-	
9	Support for 8DPSK modulation	C.3	Yes	-	-	

- C.1: Mandatory to support if Power Class 1 is supported, optional to support if Power Class 2 or 3 is supported.
- C.2: Mandatory if SUMMARY, 2-1/4 is claimed; Optional if SUMMARY, 2-1/3 is claimed; Excluded otherwise.
- C.3: Mandatory if SUMMARY, 2-1/4 is claimed; Else Optional if (RF, 1/8 AND SUMMARY, 2-1/3) is claimed; Excluded otherwise.

TAIYO YUDEN Confidential & Tentative

Control No.		Control name
HD-AE-D071063	(2/10)	Electrical characteristics

#### **Baseband**

### **Baseband Capabilities (based on PICS proforma for Baseband)**

#### Table B.1: Physical Channel

Item	Capability	Status	Support
1	Support frequency band and 79 RF channels	M	Yes
2	Adaptive Frequency Hopping Kernel	M	Yes

#### **Table B.1a: Modulation schemes**

Item	Capability	Status	Support
1	Basic Data Rate, 1 Mbps payload data rate	M	Yes
2	Enhanced Data Rate, 2 Mbps payload data rate	C.1	Yes
3	Enhanced Data Rate, 3 Mbps payload data rate	C.2	Yes

- C.1: Mandatory if (SUMMARY, 2-1/4) is claimed; Optional if (SUMMARY, 2-1/3) is claimed; Excluded otherwise.
- C.2: Mandatory if (SUMMARY, 2-1/4) is claimed; Optional if (BB, 1a/2 AND SUMMARY, 2-1/3) is claimed; Excluded otherwise.

**Table B.2: Link Types** 

Item	Capability	Status	Support
1	Support of ACL link	M	Yes
2	Support of SCO link	0	Yes
3	Support of eSCO link	0	Yes
4	Support of Enhanced Data Rate ACL links	C.1	Yes
5	Support of Enhanced Data Rate eSCO links	C.2	Yes

C.1: Mandatory IF (SUMMARY, 2-2/1 OR SUMMARY, 2-2/2) is claimed;

ELSE Optional IF (SUMMARY, 2-1/3 OR SUMMARY, 2-1/4) is claimed; Excluded otherwise.

C.2: Mandatory IF SUMMARY, 2-2/3 is claimed; ELSE Optional IF (SUMMARY, 2-1/3 OR SUMMARY, 2-1/4) is claimed; Excluded otherwise.

### Table B.3: SCO Link Support

Prerequisite: B.2/2 (Support of SCO link)

Item	Capability	Status	Support	Values	
Item	Саравинцу	Status		Allowed	Supported
1	SCO links to same Slave	C.1	Yes	13	3
2	SCO links to different Slaves	0	Yes	13	3
3	SCO links from same Master	C.1	Yes	1 3	3
4	SCO links from different Masters	O	No	2	-

C.1: Mandatory to support at least 1 link.

Prerequisite: B.2/3 (Support of eSCO link)

Item	Capability	Ctatus	Support	Values	
item	Саравицу	Status		Allowed	Supported
5	eSCO links to same Slave	C.2	Yes	(1 6)	6
6	eSCO links to different Slaves	0	Yes	(2 5)	3
7	eSCO links from same Master	C.2	Yes	(1 6)	6
8	eSCO links from different Masters	0	No	(2)	_

C.2: Mandatory to support at least 1 link.

TAIYO YUDEN Confidential & Tentative

Control No.		Control name
HD-AE-D071063	(3/10)	Electrical characteristics

### **Table B.4: Common Packet Types**

Item	Capability	Status	Support
1	Support of ID packet type	M	Yes
2	Support of NULL packet type	M	Yes
3	Support of POLL packet type	M	Yes
4	Support of FHS packet type	M	Yes
5	Support of DM1 packet type	M	Yes

### **Table B.5: ACL Packet Types**

Item	Capability	Status	Support
1	Support of DH1 packet type	M	Yes
2	Support of DM3 packet type	0	Yes
3	Support of DH3 packet type	0	Yes
4	Support of DM5 packet type	0	Yes
5	Support of DH5 packet type	0	Yes
6	Support of AUX1 packet type	0	Yes

#### Table B.5a: Enhanced Data Rate ACL packet types

Prerequisite: B.2/4 (Support of Enhanced Data Rate ACL links)

Item	Capability	Status	Support
1	Support 2-DH1 packet type	C.1	Yes
2	Support 2-DH3 packet type	C.2	Yes
3	Support 2-DH5 packet type	C.2	Yes
4	Support 3-DH1 packet type	C.3	Yes
5	Support 3-DH3 packet type	C.4	Yes
6	Support 3-DH5 packet type	C.5	Yes

- C.1: Mandatory IF (SUMMARY, 2-2/1 OR SUMMARY, 2-2/2) is claimed; ELSE Optional IF BB, 1a/2 is claimed; Excluded otherwise.
- C.2: Mandatory IF SUMMARY, 2-2/2 is claimed; ELSE Optional IF BB, 1a/2 is claimed; Excluded otherwise.
- C.3: Mandatory IF (SUMMARY, 2-2/1 OR SUMMARY, 2-2/2) is claimed; ELSE Optional IF BB 1a/3 is claimed; Excluded otherwise.
- C.4: Mandatory IF SUMMARY, 2-2/2 is claimed; ELSE Optional IF (BB, 5a/2 AND BB, 5a/4) is claimed; Excluded otherwise.
- C.5: Mandatory IF SUMMARY 2-2/2 is claimed; ELSE Optional IF (BB, 5a/3 AND BB, 5a/4) is claimed; Excluded otherwise.

## Table B.6: SCO and eSCO Packet Types

## Prerequisite for items 1-4: B.2/2 (Support of SCO link)

Item	Capability	Status	Support
1	Support of HV1 packet type	M	Yes
2	Support of HV2 packet type	0	Yes
3	Support of HV3 packet type	0	Yes
4	Support of DV packet type	M	Yes

### Prerequisite for items 5-7: B.2/3 (Support of eSCO link)

Item	Capability	Status	Support
5	Support of EV3 packet type	M	Yes
6	Support of EV4 packet type	0	Yes
7	Support of EV5 packet type	0	Yes

TAIYO YUDEN Confidential & Tentative

Control No.		Control name
HD-AE-D071063	(4/10)	Electrical characteristics

### Table B.6a: Enhanced Data Rate eSCO packet types

Prerequisite: B.2/5 (Support of Enhanced Data Rate eSCO links)

Item	Capability	Status	Support
1	Support 2-EV3 packet type	C.1	Yes
2	Support 2-EV5 packet type	C.2	Yes
3	Support 3-EV3 packet type	C.3	Yes
4	Support 3-EV5 packet type	C.4	Yes

- C.1: Mandatory IF SUMMARY, 2-2/3 is claimed; ELSE Optional IF BB, 1a/2 is claimed; Excluded otherwise.
- C.2:Optional IF BB, 1a/2 is claimed; Excluded otherwise.
- C.3: Mandatory IF SUMMARY, 2-2/3 is claimed; ELSE Optional IF BB, 1a/3 is claimed; Excluded otherwise.
- C.4: Optional IF BB, 1a/3 is claimed; Excluded otherwise.

### **Table B.7: Page Procedures**

Item	Capability	Status	Support
1	Support paging	M	Yes
2	Support page scan	M	Yes
3			
4			
5	Supports Interlaced Scan during page scan	0	Yes

### **Table B.8: Paging Schemes**

	Item	Capability	Status	Support
ĺ	1	Supports mandatory scan mode)	M	Yes

### **Table B.9: Paging Modes**

Item	Capability	Status	Support
1	Supports paging mode R0	C.1	Yes
2	Supports paging mode R1	C.1	Yes
3	Supports paging mode R2	C.1	Yes

C.1: At least one of the paging scan modes must be supported.

## Table B.9 (b): Paging Train Repetition

Item	Capability	Status	Support
1	Supports Npage >= 1	0	Yes
2	Supports Npage >= 128	0	Yes
3	Supports Npage >= 256	M	Yes

Note: The master should use Npage  $\geq$ = 256 unless it knows what SR mode the slave uses.

## **Table B.10: Inquiry Procedures**

Item	Capability	Status	Support
1	Support inquiry	0	Yes
2	Inquiry scan with first FHS	0	Yes
3			
4			
5	Supports the dedicated inquiry access code	0	Yes
6	Supports Interlaced Scan during inquiry scan	0	Yes

TAIYO YUDEN Confidential & Tentative

Control No.		Control name
HD-AE-D071063	(5/10)	Electrical characteristics

#### **Table B.11: Piconet Capabilities**

Item	Capability Status	Status	Support	Values	
Item		Status		Allowed	Supported
1	Broadcast messages	0	Yes	N/A	-
2	Point-to-multipoint connections	0	Yes	(27)	7

## **Table B.12: Scatternet Capabilities**

Item	Capability	Status	Support
1	Act as Master in one piconet and as Slave in another piconet	0	Yes
2	Act as Slave in more than one piconet	0	Yes

## **Table B.13: Synchronous Coding Schemes**

### Prerequisite: B.2/2 (SCO link Support)

Item	Capability	Status	Support
1	A-law	0	Yes
2	u-law	0	Yes
3	CVSD	0	Yes
4	Transparent Synchronous Data	0	Yes

#### Link Manager

## Link Manager Capabilities (based on PICS proforma for Link Manager)

### **Table C.1: Response Messages**

Item	Capability	Status	Support
1	Accept message	M	Yes
2	Reject message	M	Yes

### **Table C.2: Supported Features**

Item	Capability	Status	Support
1	3-slot packets	0	Yes
2	5-slot packets	0	Yes
3	Encryption	О	Yes
4	Slot offset	0	Yes
5	Timing accuracy	0	Yes
6	Role switch (Master/Slave)	0	Yes
7	Hold mode	0	Yes
8	Sniff mode	0	Yes
9	Park mode	0	Yes
10	Power Control	C.1	Yes
11	Channel quality driven data rate	О	Yes
12	SCO link	0	Yes
13	RSSI	0	Yes
14	Broadcast encryption	0	Yes
15	eSCO link	0	Yes
16	Adaptive frequency hopping	M	Yes
17	Enhanced Data Rate ACL	C.2	Yes
18	Enhanced Data Rate eSCO	C.3	Yes

- C.1: If Power Class 1 is supported (RF, 1/1=1) then Mandatory, else Optional.
- C.2: Mandatory IF (SUMMARY 2-2/1 OR SUMMARY 2-2/2) is claimed; ELSE Optional IF (SUMMARY 2-1/3 OR SUMMARY 2-1/4) is claimed; Excluded otherwise.
- C.3: Mandatory IF SUMMARY 2-2/3 is claimed; ELSE Optional IF (SUMMARY 2-1/3 OR SUMMARY 2-1/4) is claimed; Excluded otherwise.

TAIYO YUDEN Confidential & Tentative

Control No.		Control name
HD-AE-D071063	(6/10)	Electrical characteristics

### **Table C.3: Authentication**

Item	Capability	Status	Support
1	Initiate authentication before connection completed	0	Yes
2	Initiate authentication after connection completed	0	Yes
3	Respond to authentication request	M	Yes

### **Table C.4: Pairing**

Item	Capability	Status	Support
1	Initiate pairing before connection completed	0	Yes
2	Initiate pairing after connection completed	0	Yes
3	Respond to pairing request	M	Yes
4	Use fixed PIN and request	C.1	Yes
4	responder to initiator switch	C.1	ies
5	Use variable PIN	C.1	Yes
6	Accept initiator to responder switch	C.2	Yes

C.1: Mandatory to support at least one of Pairing /4 and Pairing /5.

## Table C.5: Link Keys

Item	Capability	Status	Support
1	Creation of link key - Unit Key	C.1	Yes
2	Creation of link key - Combination Key	C.1	Yes
3	Initiate change of link key	0	Yes
4	Accept change of link key	M	Yes
5			
6			
7	Accept pairing with Unit Key	0	Yes

C.1: Mandatory to support at least one of the key types.

## **Table C.6: Encryption**

## Prerequisite: C.2/3 (Encryption supported)

Item	Capability	Status	Support
1	Initiate encryption	0	Yes
2	Accept encryption requests	M	Yes
3			
4			
5	Key size negotiation	M	Yes
6	Start encryption	M	Yes
7	Accept start of encryption	M	Yes
8	Stop encryption	M	Yes
9	Accept stop of encryption	M	Yes

#### **Table C.7: Clock Offset Information**

Item	Capability	Status	Support
1	Request clock offset information	0	Yes
2	Respond to clock offset requests	M	Yes

C.2: Mandatory to support if Pairing /5 AND (Pairing /1 OR Pairing /2) is supported.

TAIYO YUDEN Confidential & Tentative

Control No.		Control name
HD-AE-D071063	(7/10)	Electrical characteristics

### **Table C.8: Slot Offset Information**

Prerequisite: C.2/4 (Slot offset)

Item	Capability	Status	Support
1	Send slot offset information	C.1	Yes

C.1: Mandatory to support if Support if Role Switch/1 (Master/Slave switch) otherwise optional.

### **Table C.9: Timing Accuracy Information**

Prerequisite: C.2/5 (Timing accuracy)

Item	Capability	Status	Support
1	Request timing accuracy information	0	Yes
2	Respond to timing accuracy information requests	M	Yes

#### **Table C.10: LM Version Information**

Item	Capability	Status	Support
1	Request LM version information	0	Yes
2	Respond to LM version information requests	M	Yes

#### **Table C.11: Feature Support**

Item	Capability	Status	Support
1	Request supported features	C.1	Yes
2	Respond to supported features requests	M	Yes
3	Request extended features mask	C.2	Yes
4	Respond to extended features Request	C.2	Yes

 $C.1: Mandatory \ to \ support \ if \ any \ of \ the \ optional \ features \ in \ Supported \ Features \ /1-3, \ Supported \ Features \ /5,$ 

Supported Features /7-12, Supported Features /14-16, Adaptive Frequency Hopping /1 is requested by the IUT otherwise optional.

C.2: Mandatory if a feature requiring another features page is supported, otherwise optional.

#### **Table C.12: Name Information**

Item	Capability	Status	Support
1	Request name information	0	Yes
2	Respond to name requests	M	Yes

#### **Table C.13: Role Switch**

Prerequisite: C.2/6 (Role switch)

Item	Capability	Status	Support
1	Request Master Slave switch	0	Yes
2	Accept Master Slave switch requests	M	Yes

#### Table C.14: Detach

Item	Capability	Status	Support
1	Detach connection	M	Yes

TAIYO YUDEN Confidential & Tentative

Control No.		Control name
HD-AE-D071063	(8/10)	Electrical characteristics

### Table C.14a: Setting up and Removing Enhanced Data Rate ACL Connection

Item	Capability	Status	Support
1	Enter Enhanced Data Rate	C.1	Yes
2	Exit Enhanced Data Rate	C.1	Yes

C.1: Mandatory if LMP, 2/17 supported, otherwise excluded.

## Table C.14b: Setting up and Removing Enhanced Data Rate eSCO Connection

Item	Capability	Status	Support
1	Enter and exit eSCO using Enhanced Data Rate Packets	C.1	Yes

C.1: Mandatory if LMP, 2/18 supported, otherwise excluded.

#### Table C.15: Hold mode

### Prerequisite: 2/7 (Hold mode)

Item	Capability	Status	Support
1	Force hold mode	0	Yes
2	Request hold mode	C.1	Yes
3	Respond to hold mode requests	M	Yes
4	Accept forced hold mode	M	Yes

C.1: Mandatory to support if LMP, 15 /1 (Force hold mode) is supported, otherwise optional.

#### Table C.16: Sniff mode

#### Prerequisite: C.2/8 (Sniff mode)

Item	Capability	Status	Support
1			
2	Request sniff mode	О	Yes
3	Respond to sniff mode requests (renegotiate or reject)	M	Yes
4			
5	Request un-sniff	C.1	Yes
6	Accept un-sniff requests	M	Yes

C.1: If LMP, 16/2 (Request sniff mode) is supported then mandatory to support, otherwise optional.

#### Table C.17: Park mode

#### Prerequisite: C.2/9 (Park Mode)

Item	Capability	Status	Support
1			
2	Request park mode	0	Yes
3	Respond to park mode requests	M	Yes
4			
5	Set up broadcast scan window	0	Yes
6	Accept changes to the broadcast scan window	M	Yes
7	Modify beacon parameters	0	Yes
8	Accept modification of beacon parameters	M	Yes
9	Request Unpark using PM_ADDR	C.1	Yes
10	Request Unpark using BD_ADDR	C.1	Yes
11	Slave requested Unpark	0	Yes
12	Accept Unpark using PM_ADDR	M	Yes
13	Accept Unpark using BD_ADDR	M	Yes

C.1: If LMP, 17/3 (Respond to park mode requests) is supported then at least one of LMP, 17/9

(Unpark using PM\_ADDR) or LMP, 17/10 (Unpark using BD\_ADDR) is mandatory to support, otherwise optional.

TAIYO YUDEN Confidential & Tentative

Control No.		Control name
HD-AE-D071063	(9/10)	Electrical characteristics

#### **Table C.18: Power Control**

Prerequisite: C.2/13 (RSSI)

Item	Capability	Status	Support
1	Request to increase power	M	Yes
2	Request to decrease power	M	Yes

### Prerequisite: C.2/10 (Power control)

	Item	Capability	Status	Support
	3	Respond when max power reached	M	Yes
Ī	4	Respond when min power reached	M	Yes

### **Table C.19: Link supervision Timeout**

Item	Capability	Status	Support
1	Set link supervision timeout value	0	Yes
2	Accept link supervision timeout setting	M	Yes

### **Table C.20: Quality of Service**

Item	Capability	Status	Support
1	Channel quality driven change between DM and DH packet types	C.1	Yes
2	Force/Request change of Quality of Service	M	Yes
3	Request change of Quality of Service	M	Yes

C.1: Mandatory to support if support of LMP, 2/11 is stated in the feature request, otherwise optional.

#### **Table C.21: SCO Links**

### Prerequisite: C.2/12 (SCO link)

Item	Capability	Status	Support
1	Initiate SCO links, as Master	0	Yes
2	Initiate SCO links, as Slave	0	Yes
3	Accept SCO links	0	Yes
4	Remove SCO link, as Master	C.1	Yes
5	Remove SCO link, as Slave	C.2	Yes
6	Negotiate SCO link parameters, as Master	C.3	Yes
7	Negotiate SCO link parameters, as Slave	C.4	Yes

- C.1: Mandatory to support if LMP, 21 /1 (Initiating SCO links, as Master) is supported, otherwise optional.
- $C.2: Mandatory \ to \ support \ if \ LMP, \ 21\ /2 \ (Initiating \ SCO \ links, \ as \ Slave) \ is \ supported, \ otherwise \ optional.$
- C.3: Mandatory to support if LMP, 21 /1 (Initiating SCO links, as Master) or LMP, 21/3 (Accept SCO links) is supported, otherwise optional.
- C.4: Mandatory to support if LMP, 21 /2 (Initiating SCO links, as Slave) or LMP, 21/3 (Accept SCO links) is supported, otherwise optional.Comments:

## **Table C.22: Multi-Slot Packages**

Item	Capability	Status	Support
1	Accept maximum allowed number of slots to be used	C.1	Yes
2	Request maximum number of slots to be used	C.1	Yes
3	Accept request of maximum number of slots to be used	C.1	Yes

C.1: Mandatory to support if LMP, 2 /1 and/or LMP, 2 /2 is supported in the feature request, otherwise optional.

TAIYO YUDEN Confidential & Tentative

Control No.		Control name
HD-AE-D071063	(10/10)	Electrical characteristics

### **Table C.23: Paging Scheme**

Item	Capability	Status	Support
1	Request page mode to use	0	Yes
2	Accept suggested page mode	0	Yes
3	Request page scan mode to use	0	Yes
4	Accept suggested page scan mode	0	Yes

#### **Table C.24: Connection Establishment**

Item	Capability	Status	Support
1	Create connection for higher layers	M	Yes
2	Respond to requests to establish connections for higher layers	M	Yes
3	Indicate that link set-up is completed	M	Yes

## Table C.25: Test Mode

Item	Capability	Status	Support
1	Activate test mode	0	Yes
2	Ability to reject activation of test mode if test mode is disabled	M	Yes
3	Control test mode	0	Yes
4	Ability to reject test mode control commands if test mode is disabled.	M	Yes

## Table C.26: Adaptive Frequency Hopping

## Prerequisite: C.2/20 (AFH)

Item	Capability	Status	Support
1	Support of AFH switch as master	0	Yes
2	Support of AFH switch as slave	M	Yes
3	Support of Channel Classification reporting as master	C.1	Yes
4	Support of Channel Classification reporting as slave	C.2	Yes
5	Support channel classification from host	C.3	Yes
6	Support of Channel Classification	0	Yes

- C.1: Optional if LMP, 26/6 is supported, otherwise excluded.
- C.2: Mandatory if LMP, 26/6 is supported, otherwise excluded.
- $C.3: Mandatory\ if\ LMP,\ 26/1\ or\ LMP,\ 26/4\ is\ supported,\ otherwise\ optional.$

#### Notes:

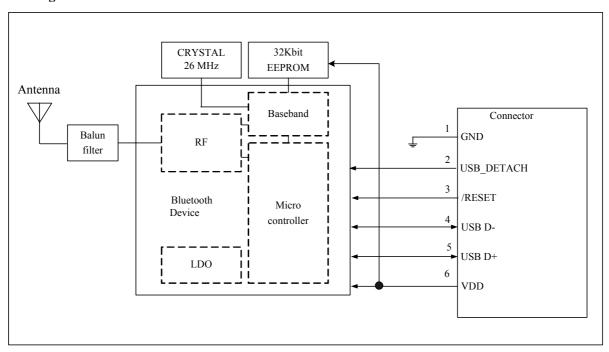
This Data Report is based on "1846\_BC4-Ext\_RF.ICS-2.0.E.0", "1847\_HCIStack2.0EDR\_BB.ICS-2.0.E.0",

"1848 HCIStack2.0EDR LMP.ICS-2.0.E.0" and "SUM.ICS-2.0.E.4".

TAIYO YUDEN Confidential & Tentative

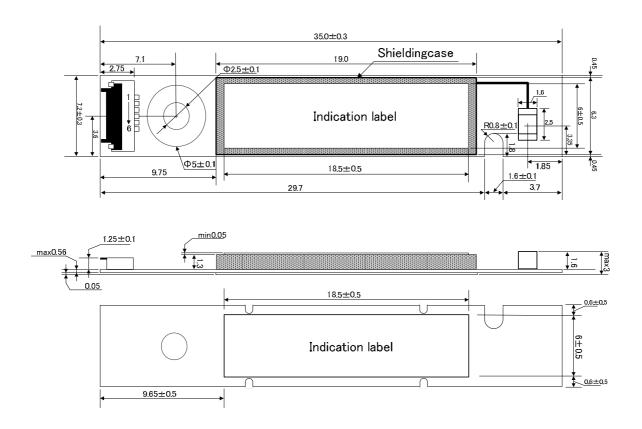
Control No.		Control name	
HD-MC-A071063	(1/1)	Circuit Schematic	

## **Block Diagram**



Control No.		Control name	
HD-AD-A071063	(1/1)	Outline/Appearance	

Unit: mm, Tolerances unless otherwise specified: +/-0.2mm



### Note:

Outline/Appearance data is PRELIMINARY, not guaranteed and subject to change without notice.

Please contact Taiyo Yuden for the details of module mountings.

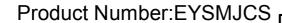
## TAIYO YUDEN Confidential & Tentative

## **EYSMJCS**

Control No.		Control name	
HD-AD-B071063	(1/1)	Outline/Appearance	

## **Indication label**

Labell Case-side (ケース側1枚目)



**EYSMJCSFX** 



**R** 201 WW 07215204

CA46920-0316 01A

Taiyo Yuden Co.,Ltd.

ABCDEFGHIJK

Label2 Case-side (ケース側2枚目)

IC: 4389B-EYSMJCS



FCC ID:RYYEYSMJCS

XXX-XXXXXXX

Label3 Back-side (基板側)



LOT.No 00037AAAAAAA

Material: PET (UL969) / Label color: White

TAIYO YUDEN Confidential & Tentative

Control No.		Control name
HD-BA-A071063	(1/1)	Pin Layout

### **Pin Descriptions**

Terminal No.	Terminal name	Input/Output	Description	Remark
1	GND	-	Ground	
2	PIO2/USB_DETACH	Input	DETACH signal input  Low USB connect  High USB disconnect	Note 1
3	/RESET	Input	Active low RESET signal with internal weak pull-up	Note 2
4	USB_D-	Input/Output	USB data (Negative) input-output	
5	USB_D+	Input/Output	USB data (Positive) input-output	
6	VDD	Input	DC3.3V Power supply	Note 3

#### Notes:

- 1. Strength pull-downs (pull-ups) are equivalent to a few kOhms resistance, but are more accurately modeled as a 40uA current drain (source).
- 2. Weak pull-ups can be thought of 1M Ohm connections to VDD, but are more accurately modeled as a -1uA current source.
- 3. Pin 6 (VDD) is used for power supply of BT module. To fill the standard of "Supply voltage ripple and spike noise", the capacitor, which has the capacity of 2.2uF or more, should be put in the terminal VDD outside as a bypass capacitor.

## **FCC Regulatory Information**

**CAUTION:** To maintain compliance with FCC's RF exposure guidelines, use only the supplied antenna. Unauthorized antenna, modification, or attachments could damage the transmitter and may violate FCC regulations.

This device complies with Part 15 of the FCC Rules. Operation is subject to the following two conditions:

- (1) This device may not cause harmful interference.
- (2) This device must accept any interference received, including interference that may Cause undesired operation.

## **Canada Regulatory Information**

#### Operation is subject to the following two conditions:

- (1) this device may not cause interference, and
- (2) this device must accept any interference, including interference that may cause undesired operation of the device.

### L'utilisation de ce dispositif est autorisée seulement aux conditions suivantes :

- (1) il ne doit pas produire de brouillage et
- (2) l'utilisateur du dispositif doit être prêt à accepter tout brouillage radioélectrique reçu, même si ce brouillage est susceptible de compromettre le fonctionnement du dispositif.

## **R&TTE Directive Information**

# C€0560

Hereby Taiyo Yuden Co., Ltd., declares that this Complete Class2 Bluetooth Module (Model No.: EYSMJCS) is in compliance with the essential requirements and other relevant provisions of Directive 1999/5/EC

## Caution

Please note that this users manual should not be provided to end-users.

## Notice

At the use of our Module, following is required to be shown under the responsibility of the manufacture who integrates it into their device.

The following sentence has to be displayed on the outside of the device in which the module is installed:

"Contains Transmitter Module FCC ID: RYYEYSMJCS", or "Contains IC: 4389B-EYSMJCS"

### **FCC Regulatory information**

**CAUTION:** To maintain compliance with FCC's RF exposure guidelines, use only the supplied antenna. Unauthorized antenna, modification, or attachments could damage the transmitter and may violate FCC regulations.

This device complies with Part 15 of the FCC Rules. Operation is subject to the following two conditions:

- (1) This device may not cause harmful interference.
- (2) This device must accept any interference received, including interference that may Cause undesired operation.

### **Canada Regulatory information**

## Operation is subject to the following two conditions:

- (3) this device may not cause interference, and
- (4) this device must accept any interference, including interference that may cause undesired operation of the device.

#### L'utilisation de ce dispositif est autorisée seulement aux conditions suivantes :

(3) il ne doit pas produire de brouillage et

l'utilisateur du dispositif doit être prêt à accepter tout brouillage radioélectrique reçu, même si ce brouillage est susceptible de compromettre le fonctionnement du dispositif.

#### **R&TTE Directive information**

**C € 0560** 

Hereby [Name of manufacture(\*)], declares that this [type of equipment(\*)] is in compliance with the essential requirements and other relevant provisions of Directive 1999/5/EC

(\*) Note: Please write in your company name and type of equipment into [].