

#### **APPENDIX 1 - PHOTOGRAPHS OF EUT**

### **EXTERNAL PHOTOGRAPHS OF EUT**


For 12pin wafer connector + printed antenna






A1 - 1 / 12 Rev. 00


# For 12pin wafer connector + dipole antenna






A1 - 2 / 12 Rev. 00


### For USB 3.0 type A + printed antenna






A1 - 3 Rev. 00

## For USB 3.0 type A + dipole antenna





A1 - 4 Rev. 00