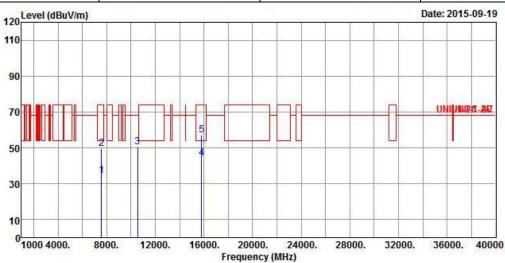
Tra	nsmitter Radiated Unwan	ted Emissions (Above 1G	Hz)
Modulation Mode	HT40	Test Freq. (MHz)	5270
N <sub>TX</sub>	2	Polarization	Н

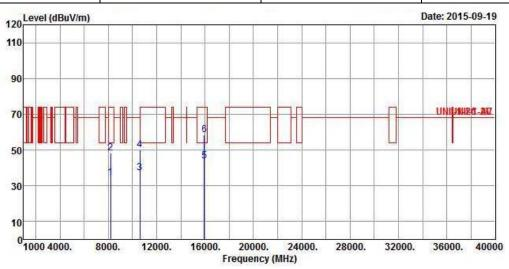


	Freq	Level	Over Limit	Limit Line		Antenna Factor			Remark
	MHz	dBuV/m	dB	dBuV/m	dBuV	dB/m	dB	dB	-
1	7572.000	34.63	-19.37	54.00	27.97	36.02	5.64	35.00	Average
2	7572.000	49.72	-24.28	74.00	43.06	36.02	5.64	35.00	Peak
3	10540.000	50.58	-17.62	68.20	41.51	37.64	6.27	34.84	Peak
4	15810.000	44.26	-9.74	54.00	30.57	41.03	7.76	35.10	Average
5	15810.000	57.15	-16.85	74.00	43.46	41.03	7.76	35.10	Peak

- Note 1: ">20dB" means spurious emission levels that exceed the level of 20 dB below the applicable limit.
- Note 2: "N/F" means Nothing Found spurious emissions (No spurious emissions were detected.)
- Note 3: Measurement receive antenna polarization: H (Horizontal), V (Vertical)
- Note 4: For restricted bands, the peak measurement is fully sufficient, as the max field strength as measured with the Peak-Detector meets the AV-Limit so that the AV level does not need to be reported in addition.
- Note 5: For un-restricted bands emission satisfies both the average and peak limits of 15.209, it is not required to satisfy the -27 dBm peak emission limit of 15.407.
- Note 6: No level of unwanted emissions exceeds the level of the fundamental emission.

SPORTON INTERNATIONAL INC. Page No. : 101 of 191
TEL: 886-3-327-3456 Report Version : Rev. 01

Transmitter Radiated Unwanted Emissions (Above 1GHz)							
Modulation Mode	HT40	Test Freq. (MHz)	5310				
$N_{TX}$	2	Polarization	V				

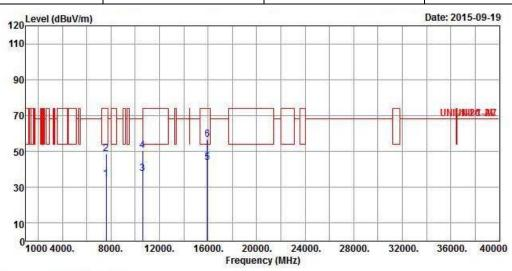


	Freq	Level	Over Limit	Limit Line		Antenna Factor		755	Remark
	MHz	dBuV/m	dB	dBuV/m	dBuV	dB/m	dB	dB	-
1	8202.000	34.63	-19.37	54.00	28.18	36.18	5.38	35.11	Average
2	8202.000	48.26	-25.74	74.00	41.81	36.18	5.38	35.11	Peak
3	10620.000	37.07	-16.93	54.00	27.79	37.74	6.26	34.72	Average
4	10620.000	50.13	-23.87	74.00	40.85	37.74	6.26	34.72	Peak
5	15930.000	43.98	-10.02	54.00	30.33	41.20	7.66	35.21	Average
6	15930.000	58.29	-15.71	74.00	44.64	41.20	7.66	35.21	Peak

- Note 1: ">20dB" means spurious emission levels that exceed the level of 20 dB below the applicable limit.
- Note 2: "N/F" means Nothing Found spurious emissions (No spurious emissions were detected.)
- Note 3: Measurement receive antenna polarization: H (Horizontal), V (Vertical)
- Note 4: For restricted bands, the peak measurement is fully sufficient, as the max field strength as measured with the Peak-Detector meets the AV-Limit so that the AV level does not need to be reported in addition.
- Note 5: For un-restricted bands emission satisfies both the average and peak limits of 15.209, it is not required to satisfy the -27 dBm peak emission limit of 15.407.
- Note 6: No level of unwanted emissions exceeds the level of the fundamental emission.

SPORTON INTERNATIONAL INC. : 102 of 191
TEL: 886-3-327-3456 : Report Version : Rev. 01

Tra	nsmitter Radiated Unwan	ted Emissions (Above 1G	Hz)
Modulation Mode	HT40	Test Freq. (MHz)	5310
N <sub>TX</sub>	2	Polarization	Н

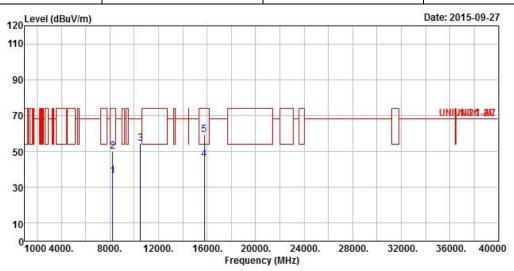


	Freq	Level	Over Limit			Antenna Factor		135	Remark
	MHz	dBuV/m	dB	dBuV/m	dBuV	dB/m	dB	dB	
1	7608.000	34.33	-19.67	54.00	27.68	36.02	5.64	35.01	Average
2	7608.000	48.65	-25.35	74.00	42.00	36.02	5.64	35.01	Peak
3	10620.000	37.59	-16.41	54.00	28.31	37.74	6.26	34.72	Average
4	10620.000	50.60	-23.40	74.00	41.32	37.74	6.26	34.72	Peak
5	15930.000	43.98	-10.02	54.00	30.33	41.20	7.66	35.21	Average
6	15930.000	56.56	-17.44	74.00	42.91	41.20	7.66	35.21	Peak

- Note 1: ">20dB" means spurious emission levels that exceed the level of 20 dB below the applicable limit.
- Note 2: "N/F" means Nothing Found spurious emissions (No spurious emissions were detected.)
- Note 3: Measurement receive antenna polarization: H (Horizontal), V (Vertical)
- Note 4: For restricted bands, the peak measurement is fully sufficient, as the max field strength as measured with the Peak-Detector meets the AV-Limit so that the AV level does not need to be reported in addition.
- Note 5: For un-restricted bands emission satisfies both the average and peak limits of 15.209, it is not required to satisfy the -27 dBm peak emission limit of 15.407.
- Note 6: No level of unwanted emissions exceeds the level of the fundamental emission.

SPORTON INTERNATIONAL INC. Page No. : 103 of 191
TEL: 886-3-327-3456 Report Version : Rev. 01

Tra	Transmitter Radiated Unwanted Emissions (Above 1GHz)							
Modulation Mode	11a	Test Freq. (MHz)	5260					
$N_{TX}$	1	Polarization	V					

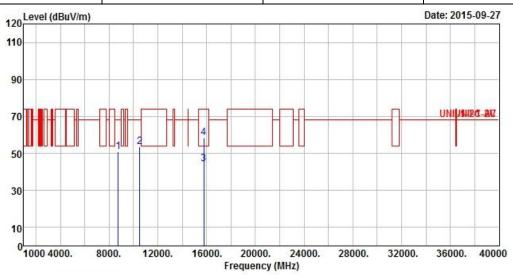


	Freq	Level	Over Limit	Limit Line		Antenna Factor			Remark
	MHz	dBuV/m	dB	dBuV/m	dBuV	dB/m	dB	dB	<u> </u>
1	8241.000	36.12	-17.88	54.00	29.63	36.20	5.39	35.10	Average
2	8241.000	49.90	-24.10	74.00	43.41	36.20	5.39	35.10	Peak
3	10520.000	54.64	-13.56	68.20	45.63	37.62	6.27	34.88	Peak
4	15780.000	45.69	-8.31	54.00	31.98	40.99	7.79	35.07	Average
5	15780.000	59.33	-14.67	74.00	45.62	40.99	7.79	35.07	Peak

- Note 1: ">20dB" means spurious emission levels that exceed the level of 20 dB below the applicable limit.
- Note 2: "N/F" means Nothing Found spurious emissions (No spurious emissions were detected.)
- Note 3: Measurement receive antenna polarization: H (Horizontal), V (Vertical)
- Note 4: For restricted bands, the peak measurement is fully sufficient, as the max field strength as measured with the Peak-Detector meets the AV-Limit so that the AV level does not need to be reported in addition.
- Note 5: For un-restricted bands emission satisfies both the average and peak limits of 15.209, it is not required to satisfy the -27 dBm peak emission limit of 15.407.
- Note 6: No level of unwanted emissions exceeds the level of the fundamental emission.

SPORTON INTERNATIONAL INC. Page No. : 104 of 191
TEL: 886-3-327-3456 Report Version : Rev. 01

Tra	nsmitter Radiated Unwan	ted Emissions (Above 1G	Hz)
Modulation Mode	11a	Test Freq. (MHz)	5260
$N_{TX}$	1	Polarization	Н

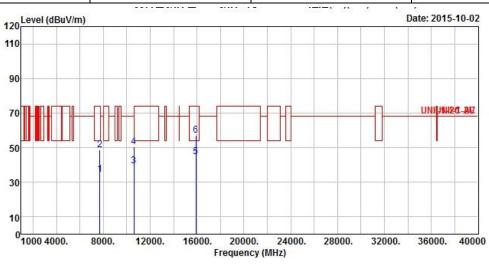


		Level	Over Limit	Limit Line		Antenna Factor			Remark
	MHz	dBuV/m	dB	dBuV/m	dBuV	dB/m	dB	dB	S <del>.</del>
1	8741.000	50.90	-17.30	68.20	43.96	36.35	5.70	35.11	Peak
2	10520.000	53.75	-14.45	68.20	44.74	37.62	6.27	34.88	Peak
3	15780.000	44.45	-9.55	54.00	30.74	40.99	7.79	35.07	Average
4	15780.000								C

- Note 1: ">20dB" means spurious emission levels that exceed the level of 20 dB below the applicable limit.
- Note 2: "N/F" means Nothing Found spurious emissions (No spurious emissions were detected.)
- Note 3: Measurement receive antenna polarization: H (Horizontal), V (Vertical)
- Note 4: For restricted bands, the peak measurement is fully sufficient, as the max field strength as measured with the Peak-Detector meets the AV-Limit so that the AV level does not need to be reported in addition.
- Note 5: For un-restricted bands emission satisfies both the average and peak limits of 15.209, it is not required to satisfy the -27 dBm peak emission limit of 15.407.
- Note 6: No level of unwanted emissions exceeds the level of the fundamental emission.

SPORTON INTERNATIONAL INC. Page No. : 105 of 191
TEL: 886-3-327-3456 Report Version : Rev. 01

Tra	nsmitter Radiated Unwan	ted Emissions (Above 1G	Hz)
Modulation Mode	11a	Test Freq. (MHz)	5300
N <sub>TX</sub>	1	Polarization	V



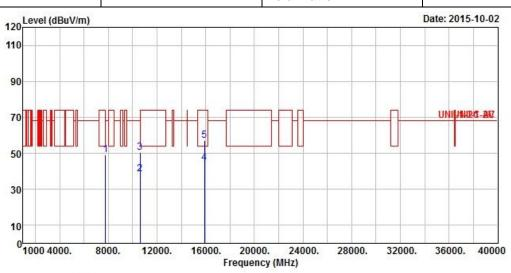
	Frea	Level	Over Limit	Limit Line		Notenna Factor			Remark
	MHz	dBuV/m	dB	dBuV/m	dBuV	dB/m	dB	dB	
1	7698.000	34.65	-19.35	54.00	28.11	36.04	5.54	35.04	Average
2	7698.000	48.62	-25.38	74.00	42.08	36.04	5.54	35.04	Peak
3	10600.000	39.50	-14.50	54.00	30.27	37.72	6.27	34.76	Average
4	10600.000	50.54	-23.46	74.00	41.31	37.72	6.27	34.76	Peak
5	15900.000	44.60	-9.40	54.00	30.94	41.16	7.69	35.19	Average
6	15900.000	57.29	-16.71	74.00	43.63	41.16	7.69	35.19	Peak

- Note 1: ">20dB" means spurious emission levels that exceed the level of 20 dB below the applicable limit.
- Note 2: "N/F" means Nothing Found spurious emissions (No spurious emissions were detected.)
- Note 3: Measurement receive antenna polarization: H (Horizontal), V (Vertical)
- Note 4: For restricted bands, the peak measurement is fully sufficient, as the max field strength as measured with the Peak-Detector meets the AV-Limit so that the AV level does not need to be reported in addition.
- Note 5: For un-restricted bands emission satisfies both the average and peak limits of 15.209, it is not required to satisfy the -27 dBm peak emission limit of 15.407.
- Note 6: No level of unwanted emissions exceeds the level of the fundamental emission.

SPORTON INTERNATIONAL INC. Page No. : 106 of 191
TEL: 886-3-327-3456 Report Version : Rev. 01

1	ransmitter Radiated Unw	anted Emissions (Above	1GHz)
Modulation Mode	11a	Test Freq. (MHz)	5300
N <sub>TY</sub>	1	Polarization	Н

Report No.: FR131667-15AN



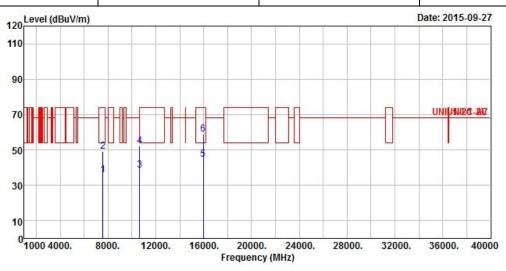
	Freq	Level		Limit Line					Remark
	MHz	dBuV/m	dB	dBuV/m	dBuV	dB/m	dB	dB	3
1	7786.000	49.24	-18.96	68.20	42.77	36.06	5.48	35.07	Peak
2	10600.000	38.49	-15.51	54.00	29.26	37.72	6.27	34.76	Average
3	10600.000	50.31	-23.69	74.00	41.08	37.72	6.27	34.76	Peak
4	15900.000	44.66	-9.34	54.00	31.00	41.16	7.69	35.19	Average
5	15900.000	56.95	-17.05	74.00	43.29	41.16	7.69	35.19	Peak

- Note 1: ">20dB" means spurious emission levels that exceed the level of 20 dB below the applicable limit.
- Note 2: "N/F" means Nothing Found spurious emissions (No spurious emissions were detected.)
- Note 3: Measurement receive antenna polarization: H (Horizontal), V (Vertical)
- Note 4: For restricted bands, the peak measurement is fully sufficient, as the max field strength as measured with the Peak-Detector meets the AV-Limit so that the AV level does not need to be reported in addition.
- Note 5: For un-restricted bands emission satisfies both the average and peak limits of 15.209, it is not required to satisfy the -27 dBm peak emission limit of 15.407.
- Note 6: No level of unwanted emissions exceeds the level of the fundamental emission.

SPORTON INTERNATIONAL INC. Page No. : 107 of 191
TEL: 886-3-327-3456 Report Version : Rev. 01

	Transmitter Rad	iated Unwanted Emissions (Above	1GHz)
Modulation Mode	11a	Test Freq. (MHz)	5320
N <sub>TX</sub>	1	Polarization	V

Report No.: FR131667-15AN

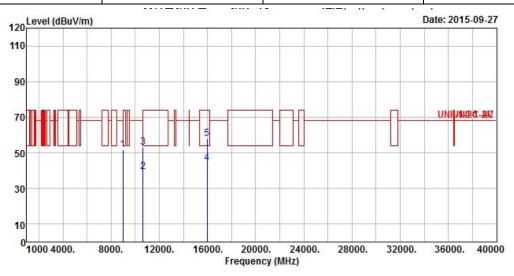


	o to not		0ver	Limit	Read	Antenna	Cable	Preamp	
	Freq	Level	Limit			Factor			
	MHz	dBuV/m	dB	dBuV/m	dBuV	dB/m	dB	dB	3
1	7582.000	36.07	-17.93	54.00	29.41	36.02	5.64	35.00	Average
2	7582.000	49.31	-24.69	74.00	42.65	36.02	5.64	35.00	Peak
3	10640.000	38.34	-15.66	54.00	28.98	37.77	6.26	34.67	Average
4	10640.000	52.33	-21.67	74.00	42.97	37.77	6.26	34.67	Peak
5	15960.000	44.83	-9.17	54.00	31.23	41.25	7.62	35.27	Average
6	15960.000	58.83	-15.17	74.00	45.23	41.25	7.62	35.27	Peak

- Note 1: ">20dB" means spurious emission levels that exceed the level of 20 dB below the applicable limit.
- Note 2: "N/F" means Nothing Found spurious emissions (No spurious emissions were detected.)
- Note 3: Measurement receive antenna polarization: H (Horizontal), V (Vertical)
- Note 4: For restricted bands, the peak measurement is fully sufficient, as the max field strength as measured with the Peak-Detector meets the AV-Limit so that the AV level does not need to be reported in addition.
- Note 5: For un-restricted bands emission satisfies both the average and peak limits of 15.209, it is not required to satisfy the -27 dBm peak emission limit of 15.407.
- Note 6: No level of unwanted emissions exceeds the level of the fundamental emission.

SPORTON INTERNATIONAL INC. Page No. : 108 of 191
TEL: 886-3-327-3456 Report Version : Rev. 01

Tra	nsmitter Radiated Unwan	ted Emissions (Above 1G	Hz)
Modulation Mode	11a	Test Freq. (MHz)	5320
$N_{TX}$	1	Polarization	Н



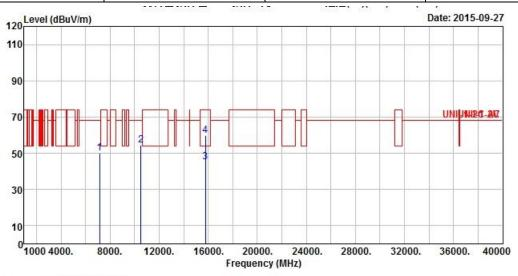
	8 75 5500	200							
	Freq	Level	Over Limit	Limit Line		Antenna Factor			
	MHz	dBuV/m	dB	dBuV/m	dBuV	dB/m	dB	dB	×
1	8991.000	51.65	-16.55	68.20	44.42	36.40	5.98	35.15	Peak
2	10640.000	39.47	-14.53	54.00	30.11	37.77	6.26	34.67	Average
3	10640.000	53.11	-20.89	74.00	43.75	37.77	6.26	34.67	Peak
4	15960.000	44.34	-9.66	54.00	30.74	41.25	7.62	35.27	Average
5	15960.000	57.95	-16.05	74.00	44.35	41.25	7.62	35.27	Peak

- Note 1: ">20dB" means spurious emission levels that exceed the level of 20 dB below the applicable limit.
- Note 2: "N/F" means Nothing Found spurious emissions (No spurious emissions were detected.)
- Note 3: Measurement receive antenna polarization: H (Horizontal), V (Vertical)
- Note 4: For restricted bands, the peak measurement is fully sufficient, as the max field strength as measured with the Peak-Detector meets the AV-Limit so that the AV level does not need to be reported in addition.
- Note 5: For un-restricted bands emission satisfies both the average and peak limits of 15.209, it is not required to satisfy the -27 dBm peak emission limit of 15.407.
- Note 6: No level of unwanted emissions exceeds the level of the fundamental emission.

SPORTON INTERNATIONAL INC. Page No. : 109 of 191
TEL: 886-3-327-3456 Report Version : Rev. 01

Report No.: FR131667-15AN

Tra	nsmitter Radiated Unwan	ted Emissions (Above 1G	Hz)
Modulation Mode	HT20	Test Freq. (MHz)	5260
N <sub>TX</sub>	1	Polarization	V

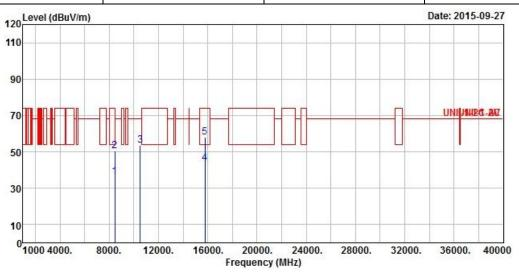


	Freq	Level	Over Limit	Limit Line		Antenna Factor			Remark
	MHz	dBuV/m	dB	dBuV/m	dBuV	dB/m	dB	dB	0
1	7152.000	49.84	-18.36	68.20	43.62	35.86	5.28	34.92	Peak
2	10520.000	54.33	-13.87	68.20	45.32	37.62	6.27	34.88	Peak
3	15780.000	45.26	-8.74	54.00	31.55	40.99	7.79	35.07	Average
4	15780.000	59.69	-14.31	74.00	45.98	40.99	7.79	35.07	Peak

- Note 1: ">20dB" means spurious emission levels that exceed the level of 20 dB below the applicable limit.
- Note 2: "N/F" means Nothing Found spurious emissions (No spurious emissions were detected.)
- Note 3: Measurement receive antenna polarization: H (Horizontal), V (Vertical)
- Note 4: For restricted bands, the peak measurement is fully sufficient, as the max field strength as measured with the Peak-Detector meets the AV-Limit so that the AV level does not need to be reported in addition.
- Note 5: For un-restricted bands emission satisfies both the average and peak limits of 15.209, it is not required to satisfy the -27 dBm peak emission limit of 15.407.
- Note 6: No level of unwanted emissions exceeds the level of the fundamental emission.

SPORTON INTERNATIONAL INC. Page No. : 110 of 191 TEL: 886-3-327-3456 Report Version : Rev. 01

Tra	ınsmitter Radiated Unwan	ted Emissions (Above 1G	Hz)
Modulation Mode	HT20	Test Freq. (MHz)	5260
$N_{TX}$	1	Polarization	Н

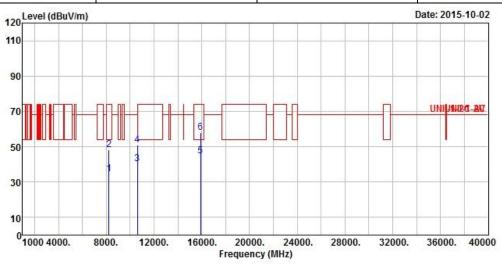


	Freq	Level				Antenna Factor			
	MHz	dBuV/m	dB	dBuV/m	dBuV	dB/m	dB	dB	
1	8452.000	36.18	-17.82	54.00	29.52	36.28	5.45	35.07	Average
2	8452.000	50.29	-23.71	74.00	43.63	36.28	5.45	35.07	Peak
3	10520.000	53.54	-14.66	68.20	44.53	37.62	6.27	34.88	Peak
4	15780.000	43.83	-10.17	54.00	30.12	40.99	7.79	35.07	Average
5	15780.000	57.93	-16.07	74.00	44.22	40.99	7.79	35.07	Peak

- Note 1: ">20dB" means spurious emission levels that exceed the level of 20 dB below the applicable limit.
- Note 2: "N/F" means Nothing Found spurious emissions (No spurious emissions were detected.)
- Note 3: Measurement receive antenna polarization: H (Horizontal), V (Vertical)
- Note 4: For restricted bands, the peak measurement is fully sufficient, as the max field strength as measured with the Peak-Detector meets the AV-Limit so that the AV level does not need to be reported in addition.
- Note 5: For un-restricted bands emission satisfies both the average and peak limits of 15.209, it is not required to satisfy the -27 dBm peak emission limit of 15.407.
- Note 6: No level of unwanted emissions exceeds the level of the fundamental emission.

SPORTON INTERNATIONAL INC. Page No. : 111 of 191
TEL: 886-3-327-3456 Report Version : Rev. 01

Tra	nsmitter Radiated Unwan	ted Emissions (Above 1G	Hz)
Modulation Mode	HT20	Test Freq. (MHz)	5300
$N_{TX}$	1	Polarization	V

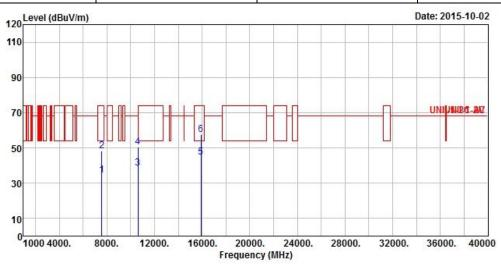


	Freq	Level		Limit Line					
	MHz	dBuV/m	dB	dBuV/m	dBuV	dB/m	dB	dB	53
1	8226.000	34.65	-19.35	54.00	28.19	36.19	5.38	35.11	Average
2	8226.000	48.19	-25.81	74.00	41.73	36.19	5.38	35.11	Peak
3	10600.000	40.22	-13.78	54.00	30.99	37.72	6.27	34.76	Average
4	10600.000	51.12	-22.88	74.00	41.89	37.72	6.27	34.76	Peak
5	15900.000	44.59	-9.41	54.00	30.93	41.16	7.69	35.19	Average
6	15900.000	57.87	-16.13	74.00	44.21	41.16	7.69	35.19	Peak

- Note 1: ">20dB" means spurious emission levels that exceed the level of 20 dB below the applicable limit.
- Note 2: "N/F" means Nothing Found spurious emissions (No spurious emissions were detected.)
- Note 3: Measurement receive antenna polarization: H (Horizontal), V (Vertical)
- Note 4: For restricted bands, the peak measurement is fully sufficient, as the max field strength as measured with the Peak-Detector meets the AV-Limit so that the AV level does not need to be reported in addition.
- Note 5: For un-restricted bands emission satisfies both the average and peak limits of 15.209, it is not required to satisfy the -27 dBm peak emission limit of 15.407.
- Note 6: No level of unwanted emissions exceeds the level of the fundamental emission.

SPORTON INTERNATIONAL INC. Page No. : 112 of 191
TEL: 886-3-327-3456 Report Version : Rev. 01

Tra	nsmitter Radiated Unwan	ted Emissions (Above 1G	Hz)
Modulation Mode	HT20	Test Freq. (MHz)	5300
$N_{TX}$	1	Polarization	Н

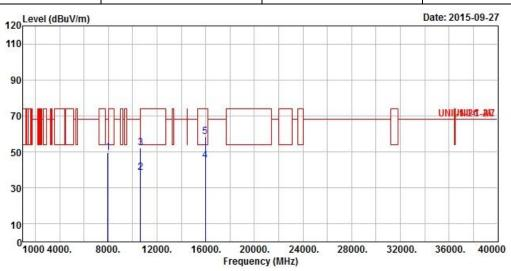


	Freq	Level	Over Limit			Antenna Factor			Remark
	MHz	dBuV/m	dB	dBuV/m	dBuV	dB/m	dB	dB	Nig
1	7566.000	34.48	-19.52	54.00	27.79	36.01	5.68	35.00	Average
2	7566.000	48.05	-25.95	74.00	41.36	36.01	5.68	35.00	Peak
3	10600.000	38.67	-15.33	54.00	29.44	37.72	6.27	34.76	Average
4	10600.000	50.66	-23.34	74.00	41.43	37.72	6.27	34.76	Peak
5	15900.000	44.64	-9.36	54.00	30.98	41.16	7.69	35.19	Average
6	15900.000	57.48	-16.52	74.00	43.82	41.16	7.69	35.19	Peak

- Note 1: ">20dB" means spurious emission levels that exceed the level of 20 dB below the applicable limit.
- Note 2: "N/F" means Nothing Found spurious emissions (No spurious emissions were detected.)
- Note 3: Measurement receive antenna polarization: H (Horizontal), V (Vertical)
- Note 4: For restricted bands, the peak measurement is fully sufficient, as the max field strength as measured with the Peak-Detector meets the AV-Limit so that the AV level does not need to be reported in addition.
- Note 5: For un-restricted bands emission satisfies both the average and peak limits of 15.209, it is not required to satisfy the -27 dBm peak emission limit of 15.407.
- Note 6: No level of unwanted emissions exceeds the level of the fundamental emission.

SPORTON INTERNATIONAL INC. Page No. : 113 of 191
TEL: 886-3-327-3456 Report Version : Rev. 01

Tra	nsmitter Radiated Unwan	ted Emissions (Above 1G	Hz)
Modulation Mode	HT20	Test Freq. (MHz)	5320
$N_{TX}$	1	Polarization	V



	Freq	Level		Limit Line					
	MHz	dBuV/m	dB	dBuV/m	dBuV	dB/m	dB	dB	<u> </u>
1	7963.000	49.69	-18.51	68.20	43.41	36.09	5.31	35.12	Peak
2	10640.000	38.34	-15.66	54.00	28.98	37.77	6.26	34.67	Average
3	10640.000	52.31	-21.69	74.00	42.95	37.77	6.26	34.67	Peak
4	15960.000	45.02	-8.98	54.00	31.42	41.25	7.62	35.27	Average
5	15960.000	58.63	-15.37	74.00	45.03	41.25	7.62	35.27	Peak

- Note 1: ">20dB" means spurious emission levels that exceed the level of 20 dB below the applicable limit.
- Note 2: "N/F" means Nothing Found spurious emissions (No spurious emissions were detected.)
- Note 3: Measurement receive antenna polarization: H (Horizontal), V (Vertical)
- Note 4: For restricted bands, the peak measurement is fully sufficient, as the max field strength as measured with the Peak-Detector meets the AV-Limit so that the AV level does not need to be reported in addition.
- Note 5: For un-restricted bands emission satisfies both the average and peak limits of 15.209, it is not required to satisfy the -27 dBm peak emission limit of 15.407.
- Note 6: No level of unwanted emissions exceeds the level of the fundamental emission.

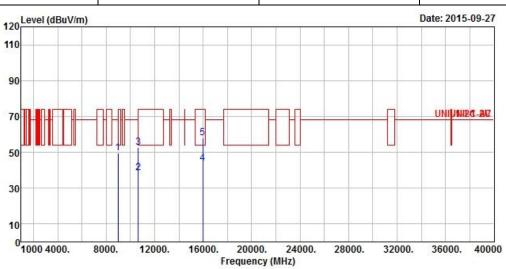
SPORTON INTERNATIONAL INC. Page No. : 114 of 191
TEL: 886-3-327-3456 Report Version : Rev. 01

Transmitter Radiated Unwanted Emissions (Above 1GHz)

Modulation Mode HT20 Test Freq. (MHz) 5320

N<sub>TX</sub> 1 Polarization H

Report No.: FR131667-15AN



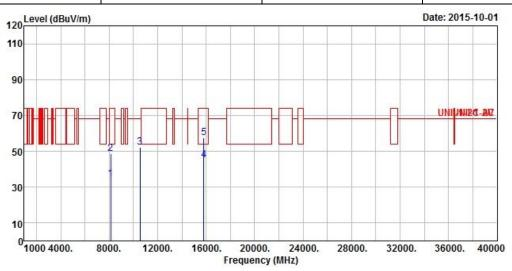
			Over	Limit	ReadA	Antenna	Cable	Preamp	
	Freq	Level	Limit	Line	Level	Factor	Loss	Factor	Remark
	MHz	dBuV/m	dB	dBuV/m	dBuV	dB/m	dB	dB	
1	8985.000	49.64	-18.56	68.20	42.41	36.40	5.98	35.15	Peak
2	10640.000	38.71	-15.29	54.00	29.35	37.77	6.26	34.67	Average
3	10640.000	52.60	-21.40	74.00	43.24	37.77	6.26	34.67	Peak
4	15960.000	43.83	-10.17	54.00	30.23	41.25	7.62	35.27	Average
5	15960.000	58.01	-15.99	74.00	44.41	41.25		35.27	THE ROOM TO SERVE AND THE SERV

- Note 1: ">20dB" means spurious emission levels that exceed the level of 20 dB below the applicable limit.
- Note 2: "N/F" means Nothing Found spurious emissions (No spurious emissions were detected.)
- Note 3: Measurement receive antenna polarization: H (Horizontal), V (Vertical)
- Note 4: For restricted bands, the peak measurement is fully sufficient, as the max field strength as measured with the Peak-Detector meets the AV-Limit so that the AV level does not need to be reported in addition.
- Note 5: For un-restricted bands emission satisfies both the average and peak limits of 15.209, it is not required to satisfy the -27 dBm peak emission limit of 15.407.
- Note 6: No level of unwanted emissions exceeds the level of the fundamental emission.

SPORTON INTERNATIONAL INC. Page No. : 115 of 191
TEL: 886-3-327-3456 Report Version : Rev. 01

St Report No. : FR131667-15AN

Tra	nsmitter Radiated Unwan	ted Emissions (Above 1G	Hz)
Modulation Mode	HT40	Test Freq. (MHz)	5270
$N_{TX}$	1	Polarization	V



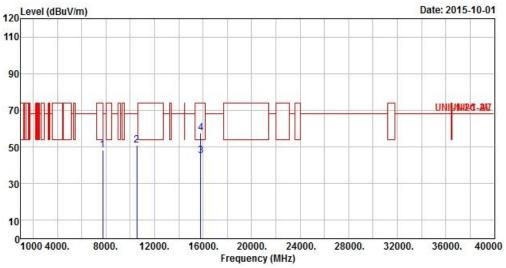
	Freq	Level		Limit Line					Remark
	MHz	dBuV/m	dB	dBuV/m	dBuV	dB/m	dB	dB	E
1	8130.000	34.62	-19.38	54.00	28.23	36.15	5.36	35.12	Average
2	8130.000	48.61	-25.39	74.00	42.22	36.15	5.36	35.12	Peak
3	10540.000	52.46	-15.74	68.20	43.39	37.64	6.27	34.84	Peak
4	15810.000	45.18	-8.82	54.00	31.49	41.03	7.76	35.10	Average
5	15810.000	57.66	-16.34	74.00	43.97	41.03	7.76	35.10	Peak

- Note 1: ">20dB" means spurious emission levels that exceed the level of 20 dB below the applicable limit.
- Note 2: "N/F" means Nothing Found spurious emissions (No spurious emissions were detected.)
- Note 3: Measurement receive antenna polarization: H (Horizontal), V (Vertical)
- Note 4: For restricted bands, the peak measurement is fully sufficient, as the max field strength as measured with the Peak-Detector meets the AV-Limit so that the AV level does not need to be reported in addition.
- Note 5: For un-restricted bands emission satisfies both the average and peak limits of 15.209, it is not required to satisfy the -27 dBm peak emission limit of 15.407.
- Note 6: No level of unwanted emissions exceeds the level of the fundamental emission.

SPORTON INTERNATIONAL INC. Page No. : 116 of 191
TEL: 886-3-327-3456 Report Version : Rev. 01

Report No.: FR131667-15AN

Tr	ansmitter Radiated Unwan	ted Emissions (Above 1G	Hz)
Modulation Mode	HT40	Test Freq. (MHz)	5270
N <sub>TX</sub>	1	Polarization	Н
Level (dRuV/m)			Date: 2015-10-01

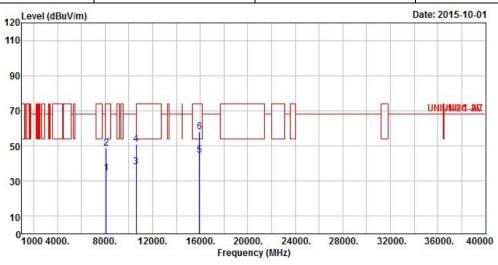


	Freq	Level	Over Limit			Antenna Factor			Remark
	MHz	dBuV/m	dB	dBuV/m	dBuV	dB/m	dB	dB	3
1	7752.000	48.22	-19.98	68.20	41.72	36.05	5.51	35.06	Peak
2	10540.000	50.97	-17.23	68.20	41.90	37.64	6.27	34.84	Peak
3	15810.000	45.08	-8.92	54.00	31.39	41.03	7.76	35.10	Average
4	15810.000	57.56	-16.44	74.00	43.87	41.03	7.76	35.10	Peak

- Note 1: ">20dB" means spurious emission levels that exceed the level of 20 dB below the applicable limit.
- Note 2: "N/F" means Nothing Found spurious emissions (No spurious emissions were detected.)
- Note 3: Measurement receive antenna polarization: H (Horizontal), V (Vertical)
- Note 4: For restricted bands, the peak measurement is fully sufficient, as the max field strength as measured with the Peak-Detector meets the AV-Limit so that the AV level does not need to be reported in addition.
- Note 5: For un-restricted bands emission satisfies both the average and peak limits of 15.209, it is not required to satisfy the -27 dBm peak emission limit of 15.407.
- Note 6: No level of unwanted emissions exceeds the level of the fundamental emission.

SPORTON INTERNATIONAL INC. Page No. : 117 of 191 TEL: 886-3-327-3456 Report Version : Rev. 01

Tra	nsmitter Radiated Unwan	ted Emissions (Above 1G	Hz)
Modulation Mode	HT40	Test Freq. (MHz)	5310
N <sub>TX</sub>	1	Polarization	V



			0ver	Limit	ReadA	Antenna	Cable	Preamp	
	Freq	Level	Limit	Line	Level	Factor	Loss	Factor	Remark
	MHz	dBuV/m	dB	dBuV/m	dBuV	dB/m	dB	dB	3
1	8112.000	34.54	-19.46	54.00	28.17	36.14	5.35	35.12	Average
2	8112.000	48.84	-25.16	74.00	42.47	36.14	5.35	35.12	Peak
3	10620.000	37.93	-16.07	54.00	28.65	37.74	6.26	34.72	Average
4	10620.000	51.05	-22.95	74.00	41.77	37.74	6.26	34.72	Peak
5	15930.000	44.70	-9.30	54.00	31.05	41.20	7.66	35.21	Average
6	15930.000	57.93	-16.07	74.00	44.28	41.20	7.66	35.21	Peak

- Note 1: ">20dB" means spurious emission levels that exceed the level of 20 dB below the applicable limit.
- Note 2: "N/F" means Nothing Found spurious emissions (No spurious emissions were detected.)
- Note 3: Measurement receive antenna polarization: H (Horizontal), V (Vertical)
- Note 4: For restricted bands, the peak measurement is fully sufficient, as the max field strength as measured with the Peak-Detector meets the AV-Limit so that the AV level does not need to be reported in addition.
- Note 5: For un-restricted bands emission satisfies both the average and peak limits of 15.209, it is not required to satisfy the -27 dBm peak emission limit of 15.407.
- Note 6: No level of unwanted emissions exceeds the level of the fundamental emission.

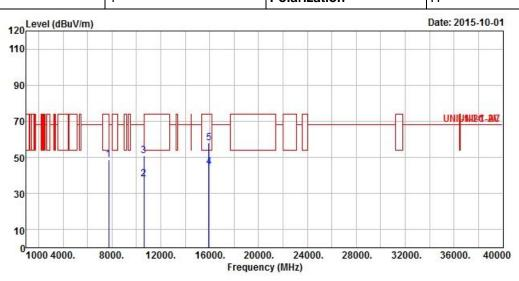
SPORTON INTERNATIONAL INC. Page No. : 118 of 191
TEL: 886-3-327-3456 Report Version : Rev. 01

Transmitter Radiated Unwanted Emissions (Above 1GHz)

Modulation Mode HT40 Test Freq. (MHz) 5310

N<sub>TX</sub> 1 Polarization H

Report No.: FR131667-15AN



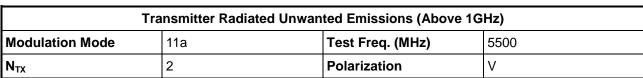
	Freq	Level		Limit Line					Remark
	MHz	dBuV/m	dB	dBuV/m	dBuV	dB/m	dB	dB	S <u>S</u>
1	7752.000	48.77	-19.43	68.20	42.27	36.05	5.51	35.06	Peak
2	10620.000	37.86	-16.14	54.00	28.58	37.74	6.26	34.72	Average
3	10620.000	51.06	-22.94	74.00	41.78	37.74	6.26	34.72	Peak
4	15930.000	44.69	-9.31	54.00	31.04	41.20	7.66	35.21	Average
5	15930.000	57.79	-16.21	74.00	44.14	41.20	7.66	35.21	Peak

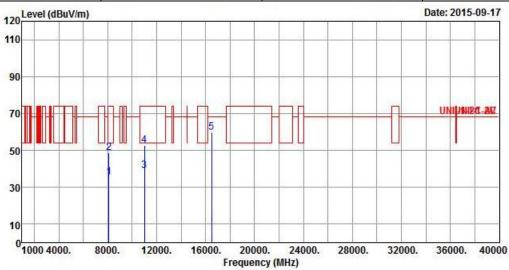
- Note 1: ">20dB" means spurious emission levels that exceed the level of 20 dB below the applicable limit.
- Note 2: "N/F" means Nothing Found spurious emissions (No spurious emissions were detected.)
- Note 3: Measurement receive antenna polarization: H (Horizontal), V (Vertical)
- Note 4: For restricted bands, the peak measurement is fully sufficient, as the max field strength as measured with the Peak-Detector meets the AV-Limit so that the AV level does not need to be reported in addition.
- Note 5: For un-restricted bands emission satisfies both the average and peak limits of 15.209, it is not required to satisfy the -27 dBm peak emission limit of 15.407.
- Note 6: No level of unwanted emissions exceeds the level of the fundamental emission.

SPORTON INTERNATIONAL INC. Page No. : 119 of 191
TEL: 886-3-327-3456 Report Version : Rev. 01

## 3.6.9 Transmitter Radiated Unwanted Emissions (Above 1GHz) for 5470-5725MHz

Report No.: FR131667-15AN



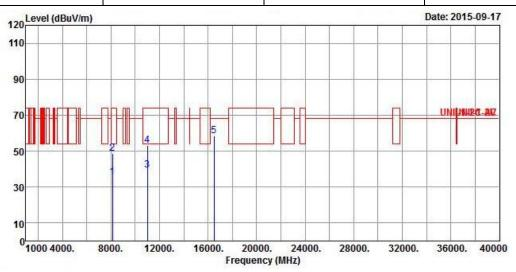


	Freq	Level	Over Limit	7 (5) (0)		Antenna Factor		Preamp Factor	
	MHz	dBuV/m	dB	dBuV/m	dBuV	dB/m	dB	dB	
1	8104.000	35.38	-18.62	54.00	29.01	36.14	5.35	35.12	Average
2	8104.000	48.62	-25.38	74.00	42.25	36.14	5.35	35.12	Peak
3	11000.000	39.06	-14.94	54.00	28.73	38.20	6.23	34.10	Average
4	11000.000	52.61	-21.39	74.00	42.28	38.20	6.23	34.10	Peak
5	16500.000	59.90	-8.30	68.20	44.47	41.50	8.70	34.77	Peak

- Note 1: ">20dB" means spurious emission levels that exceed the level of 20 dB below the applicable limit.
- Note 2: "N/F" means Nothing Found spurious emissions (No spurious emissions were detected.)
- Note 3: Measurement receive antenna polarization: H (Horizontal), V (Vertical)
- Note 4: For restricted bands, the peak measurement is fully sufficient, as the max field strength as measured with the Peak-Detector meets the AV-Limit so that the AV level does not need to be reported in addition.
- Note 5: For un-restricted bands emission satisfies both the average and peak limits of 15.209, it is not required to satisfy the -27 dBm peak emission limit of 15.407.
- Note 6: No level of unwanted emissions exceeds the level of the fundamental emission.

SPORTON INTERNATIONAL INC. Page No. : 120 of 191
TEL: 886-3-327-3456 Report Version : Rev. 01

Transmitter Radiated Unwanted Emissions (Above 1GHz)								
Modulation Mode	11a	Test Freq. (MHz)	5500					
N <sub>TX</sub>	N <sub>TX</sub> 2 Polarization H							

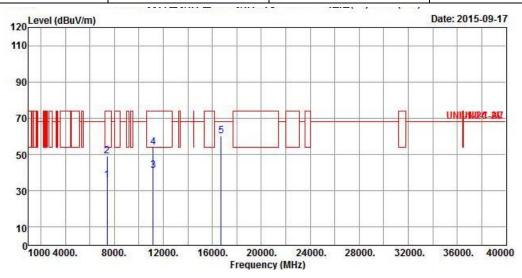


	Freq	Level	Over Limit	7702103500		Antenna Factor			Remark
	MHz	dBuV/m	dB	dBuV/m	dBuV	dB/m	dB	dB	
1	8120.000	35.42	-18.58	54.00	29.03	36.15	5.36	35.12	Average
2	8120.000	48.69	-25.31	74.00	42.30	36.15	5.36	35.12	Peak
3	11000.000	39.34	-14.66	54.00	29.01	38.20	6.23	34.10	Average
4	11000.000	53.04	-20.96	74.00	42.71	38.20	6.23	34.10	Peak
5	16500.000	58.62	-9.58	68.20	43.19	41.50	8.70	34.77	Peak

- Note 1: ">20dB" means spurious emission levels that exceed the level of 20 dB below the applicable limit.
- Note 2: "N/F" means Nothing Found spurious emissions (No spurious emissions were detected.)
- Note 3: Measurement receive antenna polarization: H (Horizontal), V (Vertical)
- Note 4: For restricted bands, the peak measurement is fully sufficient, as the max field strength as measured with the Peak-Detector meets the AV-Limit so that the AV level does not need to be reported in addition.
- Note 5: For un-restricted bands emission satisfies both the average and peak limits of 15.209, it is not required to satisfy the -27 dBm peak emission limit of 15.407.
- Note 6: No level of unwanted emissions exceeds the level of the fundamental emission.

SPORTON INTERNATIONAL INC. Page No. : 121 of 191
TEL: 886-3-327-3456 Report Version : Rev. 01

Transmitter Radiated Unwanted Emissions (Above 1GHz)							
Modulation Mode 11a Test Freq. (MHz) 5580							
N <sub>TX</sub>	2	Polarization	V				

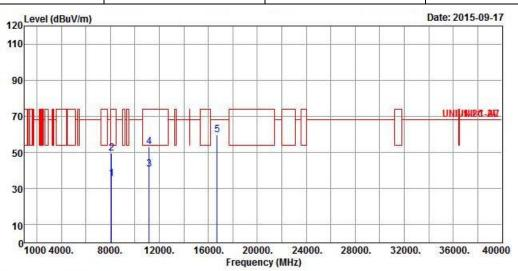


	Freq	Level	Over Limit	Limit Line		Antenna Factor		A STATE OF THE PARTY OF THE PAR	Remark
	MHz	dBuV/m	dB	dBuV/m	dBuV	dB/m	dB	dB	-
1	7408.000	35.81	-18.19	54.00	29.23	35.97	5.57	34.96	Average
2	7408.000	49.33	-24.67	74.00	42.75	35.97	5.57	34.96	Peak
3	11160.000	41.26	-12.74	54.00	30.99	38.20	6.28	34.21	Average
4	11160.000	54.00	-20.00	74.00	43.73	38.20	6.28	34.21	Peak
5	16740.000	60.07	-8.13	68.20	44.05	41.50	8.86	34.34	Peak

- Note 1: ">20dB" means spurious emission levels that exceed the level of 20 dB below the applicable limit.
- Note 2: "N/F" means Nothing Found spurious emissions (No spurious emissions were detected.)
- Note 3: Measurement receive antenna polarization: H (Horizontal), V (Vertical)
- Note 4: For restricted bands, the peak measurement is fully sufficient, as the max field strength as measured with the Peak-Detector meets the AV-Limit so that the AV level does not need to be reported in addition.
- Note 5: For un-restricted bands emission satisfies both the average and peak limits of 15.209, it is not required to satisfy the -27 dBm peak emission limit of 15.407.
- Note 6: No level of unwanted emissions exceeds the level of the fundamental emission.

SPORTON INTERNATIONAL INC. Page No. : 122 of 191
TEL: 886-3-327-3456 Report Version : Rev. 01

Transmitter Radiated Unwanted Emissions (Above 1GHz)							
Modulation Mode 11a Test Freq. (MHz) 5580							
N <sub>TX</sub> 2 Polarization H							

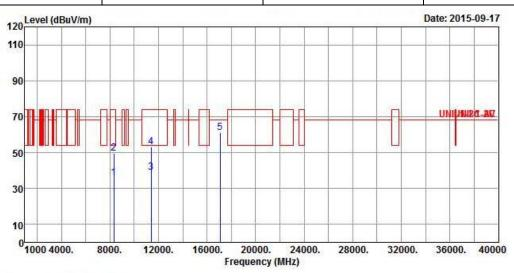


	Freq	Level	Over Limit			Antenna Factor		100 mm	Remark
	MHz	dBuV/m	dB	dBuV/m	dBuV	dB/m	dB	dB	•
1	8116.000	35.61	-18.39	54.00	29.23	36.15	5.35	35.12	Average
2	8116.000	49.40	-24.60	74.00	43.02	36.15	5.35	35.12	Peak
3	11160.000	40.52	-13.48	54.00	30.25	38.20	6.28	34.21	Average
4	11160.000	53.33	-20.67	74.00	43.06	38.20	6.28	34.21	Peak
5	16740.000	59.88	-8.32	68.20	43.86	41.50	8.86	34.34	Peak

- Note 1: ">20dB" means spurious emission levels that exceed the level of 20 dB below the applicable limit.
- Note 2: "N/F" means Nothing Found spurious emissions (No spurious emissions were detected.)
- Note 3: Measurement receive antenna polarization: H (Horizontal), V (Vertical)
- Note 4: For restricted bands, the peak measurement is fully sufficient, as the max field strength as measured with the Peak-Detector meets the AV-Limit so that the AV level does not need to be reported in addition.
- Note 5: For un-restricted bands emission satisfies both the average and peak limits of 15.209, it is not required to satisfy the -27 dBm peak emission limit of 15.407.
- Note 6: No level of unwanted emissions exceeds the level of the fundamental emission.

SPORTON INTERNATIONAL INC. Page No. : 123 of 191
TEL: 886-3-327-3456 Report Version : Rev. 01

Transmitter Radiated Unwanted Emissions (Above 1GHz)								
Modulation Mode 11a Test Freq. (MHz) 5700								
N <sub>TX</sub>	N <sub>TX</sub> 2 Polarization V							

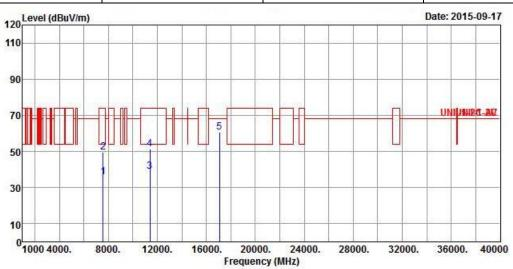


	Freq	Level		Limit Line				MES TO SERVE	Remark
	MHz	dBuV/m	dB	dBuV/m	dBuV	dB/m	dB	dB	
1	8332.000	35.79	-18.21	54.00	29.23	36.23	5.42	35.09	Average
2	8332.000	49.75	-24.25	74.00	43.19	36.23	5.42	35.09	Peak
3	11400.000	39.14	-14.86	54.00	28.99	38.20	6.34	34.39	Average
4	11400.000	53.17	-20.83	74.00	43.02	38.20	6.34	34.39	Peak
5	17100.000	60.98	-7.22	68.20	44.30	41.54	8.98	33.84	Peak

- Note 1: ">20dB" means spurious emission levels that exceed the level of 20 dB below the applicable limit.
- Note 2: "N/F" means Nothing Found spurious emissions (No spurious emissions were detected.)
- Note 3: Measurement receive antenna polarization: H (Horizontal), V (Vertical)
- Note 4: For restricted bands, the peak measurement is fully sufficient, as the max field strength as measured with the Peak-Detector meets the AV-Limit so that the AV level does not need to be reported in addition.
- Note 5: For un-restricted bands emission satisfies both the average and peak limits of 15.209, it is not required to satisfy the -27 dBm peak emission limit of 15.407.
- Note 6: No level of unwanted emissions exceeds the level of the fundamental emission.

SPORTON INTERNATIONAL INC. Page No. : 124 of 191
TEL: 886-3-327-3456 Report Version : Rev. 01

Transmitter Radiated Unwanted Emissions (Above 1GHz)							
Modulation Mode 11a Test Freq. (MHz) 5700							
$N_{TX}$	2	Polarization	Н				

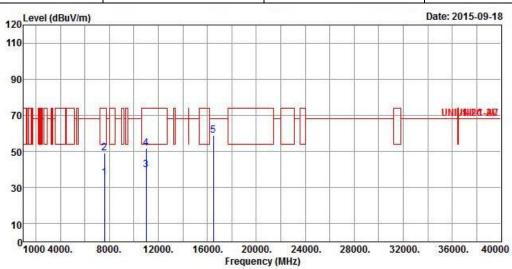


	Freq	Level		Limit Line				Maria Maria Maria	
	MHz	dBuV/m	dB	dBuV/m	dBuV	dB/m	dB	dB	-
1	7572.000	36.05	-17.95	54.00	29.39	36.02	5.64	35.00	Average
2	7572.000	49.78	-24.22	74.00	43.12	36.02	5.64	35.00	Peak
3	11400.000	39.05	-14.95	54.00	28.90	38.20	6.34	34.39	Average
4	11400.000	51.20	-22.80	74.00	41.05	38.20	6.34	34.39	Peak
5	17100.000	60.54	-7.66	68.20	43.86	41.54	8.98	33.84	Peak

- Note 1: ">20dB" means spurious emission levels that exceed the level of 20 dB below the applicable limit.
- Note 2: "N/F" means Nothing Found spurious emissions (No spurious emissions were detected.)
- Note 3: Measurement receive antenna polarization: H (Horizontal), V (Vertical)
- Note 4: For restricted bands, the peak measurement is fully sufficient, as the max field strength as measured with the Peak-Detector meets the AV-Limit so that the AV level does not need to be reported in addition.
- Note 5: For un-restricted bands emission satisfies both the average and peak limits of 15.209, it is not required to satisfy the -27 dBm peak emission limit of 15.407.
- Note 6: No level of unwanted emissions exceeds the level of the fundamental emission.

SPORTON INTERNATIONAL INC. Page No. : 125 of 191
TEL: 886-3-327-3456 Report Version : Rev. 01

Transmitter Radiated Unwanted Emissions (Above 1GHz)							
Modulation Mode HT20 Test Freq. (MHz) 5500							
$N_{TX}$	2	Polarization	V				

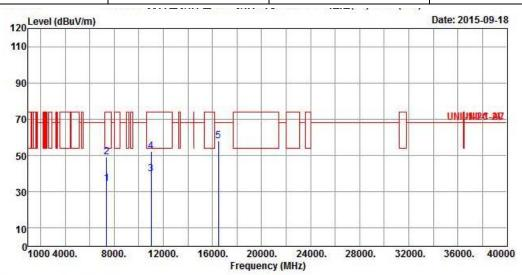


	Freq	Level		Limit Line				7.00	Remark
	MHz	dBuV/m	dB	dBuV/m	dBuV	dB/m	dB	dB	
1	7620.000	35.27	-18.73	54.00	28.66	36.02	5.61	35.02	Average
2	7620.000	49.20	-24.80	74.00	42.59	36.02	5.61	35.02	Peak
3	11000.000	39.78	-14.22	54.00	29.45	38.20	6.23	34.10	Average
4	11000.000	51.74	-22.26	74.00	41.41	38.20	6.23	34.10	Peak
5	16500.000	59.06	-9.14	68.20	43.63	41.50	8.70	34.77	Peak

- Note 1: ">20dB" means spurious emission levels that exceed the level of 20 dB below the applicable limit.
- Note 2: "N/F" means Nothing Found spurious emissions (No spurious emissions were detected.)
- Note 3: Measurement receive antenna polarization: H (Horizontal), V (Vertical)
- Note 4: For restricted bands, the peak measurement is fully sufficient, as the max field strength as measured with the Peak-Detector meets the AV-Limit so that the AV level does not need to be reported in addition.
- Note 5: For un-restricted bands emission satisfies both the average and peak limits of 15.209, it is not required to satisfy the -27 dBm peak emission limit of 15.407.
- Note 6: No level of unwanted emissions exceeds the level of the fundamental emission.

SPORTON INTERNATIONAL INC. Page No. : 126 of 191
TEL: 886-3-327-3456 Report Version : Rev. 01

Transmitter Radiated Unwanted Emissions (Above 1GHz)								
Modulation Mode	HT20	Test Freq. (MHz)	5500					
$N_{TX}$	2	Polarization	Н					

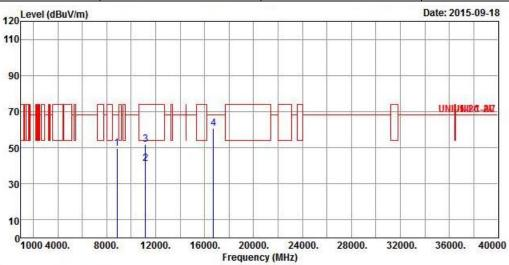


	Freq	Level	Over Limit	Limit Line		Antenna Factor			Remark
	MHz	dBuV/m	dB	dBuV/m	dBuV	dB/m	dB	dB	
1	7392.000	34.69	-19.31	54.00	28.12	35.96	5.57	34.96	Average
2	7392.000	49.25	-24.75	74.00	42.68	35.96	5.57	34.96	Peak
3	11000.000	39.79	-14.21	54.00	29.46	38.20	6.23	34.10	Average
4	11000.000	52.30	-21.70	74.00	41.97	38.20	6.23	34.10	Peak
5	16500.000	58.12	-10.08	68.20	42.69	41.50	8.70	34.77	Peak

- Note 1: ">20dB" means spurious emission levels that exceed the level of 20 dB below the applicable limit.
- Note 2: "N/F" means Nothing Found spurious emissions (No spurious emissions were detected.)
- Note 3: Measurement receive antenna polarization: H (Horizontal), V (Vertical)
- Note 4: For restricted bands, the peak measurement is fully sufficient, as the max field strength as measured with the Peak-Detector meets the AV-Limit so that the AV level does not need to be reported in addition.
- Note 5: For un-restricted bands emission satisfies both the average and peak limits of 15.209, it is not required to satisfy the -27 dBm peak emission limit of 15.407.
- Note 6: No level of unwanted emissions exceeds the level of the fundamental emission.

SPORTON INTERNATIONAL INC. Page No. : 127 of 191
TEL: 886-3-327-3456 Report Version : Rev. 01

Transmitter Radiated Unwanted Emissions (Above 1GHz)								
Modulation Mode	HT20	Test Freq. (MHz)	5580					
$N_{TX}$	2	Polarization	V					

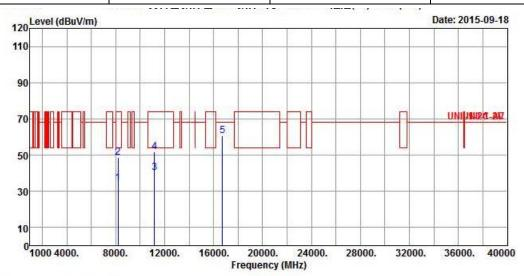


	Freq	Level		Limit					Remark
	MHz	dBuV/m	dB	dBuV/m	dBuV	dB/m	dB	dB	9
1	8864.000	49.67	-18.53	68.20	42.56	36.37	5.86	35.12	Peak
2	11160.000	41.16	-12.84	54.00	30.89	38.20	6.28	34.21	Average
3	11160.000	52.00	-22.00	74.00	41.73	38.20	6.28	34.21	Peak
4	16740.000	60.84	-7.36	68.20	44.82	41.50	8.86	34.34	Peak

- Note 1: ">20dB" means spurious emission levels that exceed the level of 20 dB below the applicable limit.
- Note 2: "N/F" means Nothing Found spurious emissions (No spurious emissions were detected.)
- Note 3: Measurement receive antenna polarization: H (Horizontal), V (Vertical)
- Note 4: For restricted bands, the peak measurement is fully sufficient, as the max field strength as measured with the Peak-Detector meets the AV-Limit so that the AV level does not need to be reported in addition.
- Note 5: For un-restricted bands emission satisfies both the average and peak limits of 15.209, it is not required to satisfy the -27 dBm peak emission limit of 15.407.
- Note 6: No level of unwanted emissions exceeds the level of the fundamental emission.

SPORTON INTERNATIONAL INC. Page No. : 128 of 191 TEL: 886-3-327-3456 Report Version : Rev. 01

Transmitter Radiated Unwanted Emissions (Above 1GHz)								
Modulation Mode	HT20	Test Freq. (MHz)	5580					
$N_{TX}$	2	Polarization	Н					

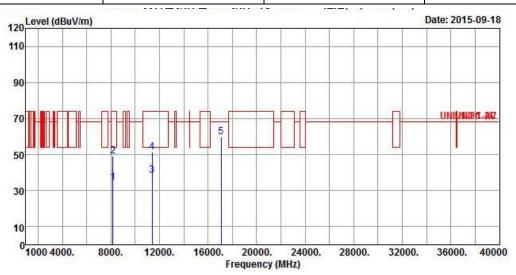


	Freq	Level		Limit Line					Remark
	MHz	dBuV/m	dB	dBuV/m	dBuV	dB/m	dB	dB	
1	8204.000	34.75	-19.25	54.00	28.30	36.18	5.38	35.11	Average
2	8204.000	48.72	-25.28	74.00	42.27	36.18	5.38	35.11	Peak
3	11160.000	40.43	-13.57	54.00	30.16	38.20	6.28	34.21	Average
4	11160.000	52.03	-21.97	74.00	41.76	38.20	6.28	34.21	Peak
5	16740.000	60.57	-7.63	68.20	44.55	41.50	8.86	34.34	Peak

- Note 1: ">20dB" means spurious emission levels that exceed the level of 20 dB below the applicable limit.
- Note 2: "N/F" means Nothing Found spurious emissions (No spurious emissions were detected.)
- Note 3: Measurement receive antenna polarization: H (Horizontal), V (Vertical)
- Note 4: For restricted bands, the peak measurement is fully sufficient, as the max field strength as measured with the Peak-Detector meets the AV-Limit so that the AV level does not need to be reported in addition.
- Note 5: For un-restricted bands emission satisfies both the average and peak limits of 15.209, it is not required to satisfy the -27 dBm peak emission limit of 15.407.
- Note 6: No level of unwanted emissions exceeds the level of the fundamental emission.

SPORTON INTERNATIONAL INC. Page No. : 129 of 191
TEL: 886-3-327-3456 Report Version : Rev. 01

Transmitter Radiated Unwanted Emissions (Above 1GHz)								
Modulation Mode	HT20	Test Freq. (MHz)	5700					
$N_{TX}$	2	Polarization	V					

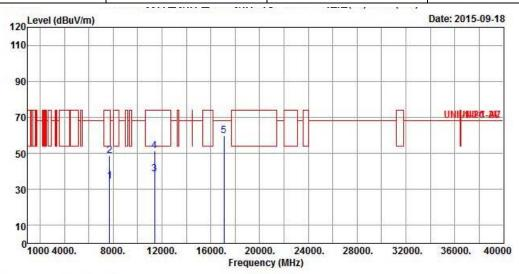


	Freq	Level	Over Limit			Antenna Factor			Remark
	MHz	dBuV/m	dB	dBuV/m	dBuV	dB/m	dB	dB	-
1	8160.000	34.72	-19.28	54.00	28.30	36.16	5.37	35.11	Average
2	8160.000	48.96	-25.04	74.00	42.54	36.16	5.37	35.11	Peak
3	11400.000	38.57	-15.43	54.00	28.42	38.20	6.34	34.39	Average
4	11400.000	51.24	-22.76	74.00	41.09	38.20	6.34	34.39	Peak
5	17100.000	59.57	-8.63	68.20	42.89	41.54	8.98	33.84	Peak

- Note 1: ">20dB" means spurious emission levels that exceed the level of 20 dB below the applicable limit.
- Note 2: "N/F" means Nothing Found spurious emissions (No spurious emissions were detected.)
- Note 3: Measurement receive antenna polarization: H (Horizontal), V (Vertical)
- Note 4: For restricted bands, the peak measurement is fully sufficient, as the max field strength as measured with the Peak-Detector meets the AV-Limit so that the AV level does not need to be reported in addition.
- Note 5: For un-restricted bands emission satisfies both the average and peak limits of 15.209, it is not required to satisfy the -27 dBm peak emission limit of 15.407.
- Note 6: No level of unwanted emissions exceeds the level of the fundamental emission.

SPORTON INTERNATIONAL INC. Page No. : 130 of 191
TEL: 886-3-327-3456 Report Version : Rev. 01

Transmitter Radiated Unwanted Emissions (Above 1GHz)								
Modulation Mode	HT20	Test Freq. (MHz)	5700					
$N_{TX}$	2	Polarization	Н					



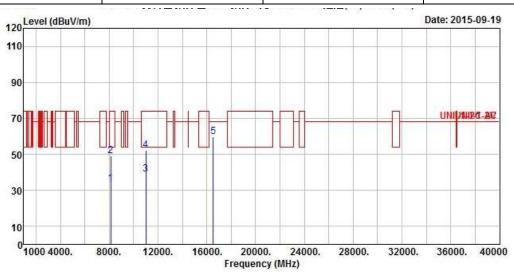
	Freq	Level		Limit Line				Salar Sa	Remark
	MHz	dBuV/m	dB	dBuV/m	dBuV	dB/m	dB	dB	-
1	7698.000	34.49	-19.51	54.00	27.95	36.04	5.54	35.04	Average
2	7698.000	48.90	-25.10	74.00	42.36	36.04	5.54	35.04	Peak
3	11400.000	38.31	-15.69	54.00	28.16	38.20	6.34	34.39	Average
4	11400.000	51.36	-22.64	74.00	41.21	38.20	6.34	34.39	Peak
5	17100.000	59.83	-8.37	68.20	43.15	41.54	8.98	33.84	Peak

- Note 1: ">20dB" means spurious emission levels that exceed the level of 20 dB below the applicable limit.
- Note 2: "N/F" means Nothing Found spurious emissions (No spurious emissions were detected.)
- Note 3: Measurement receive antenna polarization: H (Horizontal), V (Vertical)
- Note 4: For restricted bands, the peak measurement is fully sufficient, as the max field strength as measured with the Peak-Detector meets the AV-Limit so that the AV level does not need to be reported in addition.
- Note 5: For un-restricted bands emission satisfies both the average and peak limits of 15.209, it is not required to satisfy the -27 dBm peak emission limit of 15.407.
- Note 6: No level of unwanted emissions exceeds the level of the fundamental emission.

SPORTON INTERNATIONAL INC. Page No. : 131 of 191
TEL: 886-3-327-3456 Report Version : Rev. 01

Report No.: FR131667-15AN

Transmitter Radiated Unwanted Emissions (Above 1GHz)							
Modulation Mode	HT40	Test Freq. (MHz)	5510				
N <sub>TX</sub>	2	Polarization	V				

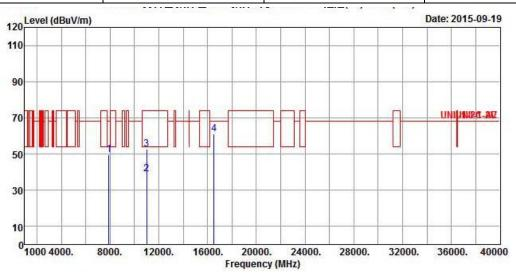


	Freq	Level	Over Limit	Limit Line		Antenna Factor			Remark
	MHz	dBuV/m	dB	dBuV/m	dBuV	dB/m	dB	dB	5 <u>1</u>
1	8128.000	33.53	-20.47	54.00	27.14	36.15	5.36	35.12	Average
2	8128.000	49.14	-24.86	74.00	42.75	36.15	5.36	35.12	Peak
3	11020.000	38.90	-15.10	54.00	28.58	38.20	6.24	34.12	Average
4	11020.000	52.44	-21.56	74.00	42.12	38.20	6.24	34.12	Peak
5	16530.000	59.90	-8.30	68.20	44.39	41.50	8.73	34.72	Peak

- Note 1: ">20dB" means spurious emission levels that exceed the level of 20 dB below the applicable limit.
- Note 2: "N/F" means Nothing Found spurious emissions (No spurious emissions were detected.)
- Note 3: Measurement receive antenna polarization: H (Horizontal), V (Vertical)
- Note 4: For restricted bands, the peak measurement is fully sufficient, as the max field strength as measured with the Peak-Detector meets the AV-Limit so that the AV level does not need to be reported in addition.
- Note 5: For un-restricted bands emission satisfies both the average and peak limits of 15.209, it is not required to satisfy the -27 dBm peak emission limit of 15.407.
- Note 6: No level of unwanted emissions exceeds the level of the fundamental emission.

SPORTON INTERNATIONAL INC. Page No. : 132 of 191 TEL: 886-3-327-3456 Report Version : Rev. 01

Transmitter Radiated Unwanted Emissions (Above 1GHz)							
Modulation Mode HT40 Test Freq. (MHz) 5510							
$N_{TX}$	2	Polarization	Н				

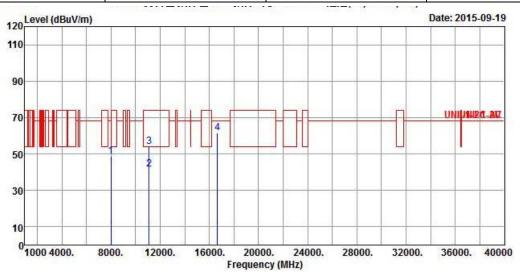


	Freq	Level		Limit Line					Remark
	MHz	dBuV/m	dB	dBuV/m	dBuV	dB/m	dB	dB	-
1	7898.000	49.67	-18.53	68.20	43.32	36.08	5.38	35.11	Peak
2	11020.000	38.87	-15.13	54.00	28.55	38.20	6.24	34.12	Average
3	11020.000	52.66	-21.34	74.00	42.34	38.20	6.24	34.12	Peak
4	16530.000	61.23	-6.97	68.20	45.72	41.50	8.73	34.72	Peak

- Note 1: ">20dB" means spurious emission levels that exceed the level of 20 dB below the applicable limit.
- Note 2: "N/F" means Nothing Found spurious emissions (No spurious emissions were detected.)
- Note 3: Measurement receive antenna polarization: H (Horizontal), V (Vertical)
- Note 4: For restricted bands, the peak measurement is fully sufficient, as the max field strength as measured with the Peak-Detector meets the AV-Limit so that the AV level does not need to be reported in addition.
- Note 5: For un-restricted bands emission satisfies both the average and peak limits of 15.209, it is not required to satisfy the -27 dBm peak emission limit of 15.407.
- Note 6: No level of unwanted emissions exceeds the level of the fundamental emission.

SPORTON INTERNATIONAL INC. Page No. : 133 of 191
TEL: 886-3-327-3456 Report Version : Rev. 01

Transmitter Radiated Unwanted Emissions (Above 1GHz)							
Modulation Mode	HT40	Test Freq. (MHz)	5550				
$N_{TX}$	2	Polarization	V				

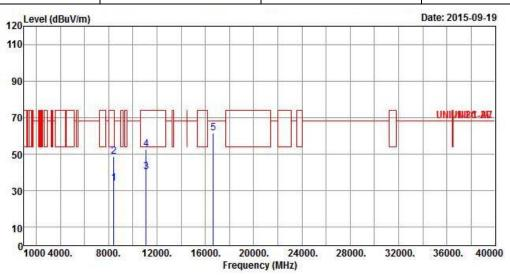


	Freq	Level	Over Limit	Limit Line		Antenna Factor		A STATE OF THE STATE OF	Remark
	MHz	dBuV/m	dB	dBuV/m	dBuV	dB/m	dB	dB	
1	7988.000	48.51	-19.69	68.20	42.23	36.10	5.31	35.13	Peak
2	11100.000	41.50	-12.50	54.00	31.21	38.20	6.26	34.17	Average
3	11100.000	53.94	-20.06	74.00	43.65	38.20	6.26	34.17	Peak
4	16650.000	61.62	-6.58	68.20	45.80	41.50	8.80	34.48	Peak

- Note 1: ">20dB" means spurious emission levels that exceed the level of 20 dB below the applicable limit.
- Note 2: "N/F" means Nothing Found spurious emissions (No spurious emissions were detected.)
- Note 3: Measurement receive antenna polarization: H (Horizontal), V (Vertical)
- Note 4: For restricted bands, the peak measurement is fully sufficient, as the max field strength as measured with the Peak-Detector meets the AV-Limit so that the AV level does not need to be reported in addition.
- Note 5: For un-restricted bands emission satisfies both the average and peak limits of 15.209, it is not required to satisfy the -27 dBm peak emission limit of 15.407.
- Note 6: No level of unwanted emissions exceeds the level of the fundamental emission.

SPORTON INTERNATIONAL INC. Page No. : 134 of 191
TEL: 886-3-327-3456 Report Version : Rev. 01

Transmitter Radiated Unwanted Emissions (Above 1GHz)							
Modulation Mode HT40 Test Freq. (MHz) 5550							
$N_{TX}$	Polarization	Н					

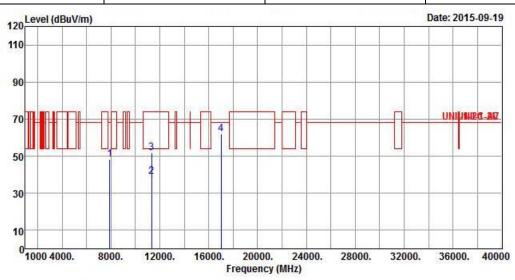


	Freq	Level		Limit Line				NEED TO SEE STATE	Remark
	MHz	dBuV/m	dB	dBuV/m	dBuV	dB/m	dB	dB	
1	8432.000	33.96	-20.04	54.00	27.31	36.27	5.45	35.07	Average
2	8432.000	48.82	-25.18	74.00	42.17	36.27	5.45	35.07	Peak
3	11100.000	40.16	-13.84	54.00	29.87	38.20	6.26	34.17	Average
4	11100.000	52.60	-21.40	74.00	42.31	38.20	6.26	34.17	Peak
5	16650.000	61.34	-6.86	68.20	45.52	41.50	8.80	34.48	Peak

- Note 1: ">20dB" means spurious emission levels that exceed the level of 20 dB below the applicable limit.
- Note 2: "N/F" means Nothing Found spurious emissions (No spurious emissions were detected.)
- Note 3: Measurement receive antenna polarization: H (Horizontal), V (Vertical)
- Note 4: For restricted bands, the peak measurement is fully sufficient, as the max field strength as measured with the Peak-Detector meets the AV-Limit so that the AV level does not need to be reported in addition.
- Note 5: For un-restricted bands emission satisfies both the average and peak limits of 15.209, it is not required to satisfy the -27 dBm peak emission limit of 15.407.
- Note 6: No level of unwanted emissions exceeds the level of the fundamental emission.

SPORTON INTERNATIONAL INC. Page No. : 135 of 191
TEL: 886-3-327-3456 Report Version : Rev. 01

Transmitter Radiated Unwanted Emissions (Above 1GHz)								
Modulation Mode	HT40	Test Freq. (MHz)	5670					
$N_{TX}$	2	Polarization	V					

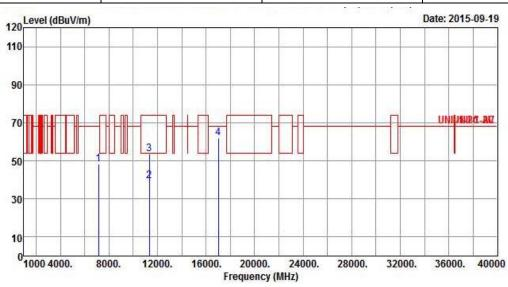


	Freq	Level		Limit Line				X25 XXXXX	Remark
	MHz	dBuV/m	— dB	dBuV/m	dBuV	dB/m	dB	dB	-
1	7888.000	48.27	-19.93	68.20	41.91	36.08	5.38	35.10	Peak
2	11340.000	39.17	-14.83	54.00	28.98	38.20	6.32	34.33	Average
3	11340.000	51.76	-22.24	74.00	41.57	38.20	6.32	34.33	Peak
4	17010.000	62.14	-6.06	68.20	45.49	41.51	8.99	33.85	Peak

- Note 1: ">20dB" means spurious emission levels that exceed the level of 20 dB below the applicable limit.
- Note 2: "N/F" means Nothing Found spurious emissions (No spurious emissions were detected.)
- Note 3: Measurement receive antenna polarization: H (Horizontal), V (Vertical)
- Note 4: For restricted bands, the peak measurement is fully sufficient, as the max field strength as measured with the Peak-Detector meets the AV-Limit so that the AV level does not need to be reported in addition.
- Note 5: For un-restricted bands emission satisfies both the average and peak limits of 15.209, it is not required to satisfy the -27 dBm peak emission limit of 15.407.
- Note 6: No level of unwanted emissions exceeds the level of the fundamental emission.

SPORTON INTERNATIONAL INC. Page No. : 136 of 191 TEL: 886-3-327-3456 Report Version : Rev. 01

Transmitter Radiated Unwanted Emissions (Above 1GHz)							
Modulation Mode HT40 Test Freq. (MHz) 5670							
$N_{TX}$	2	Polarization	Н				

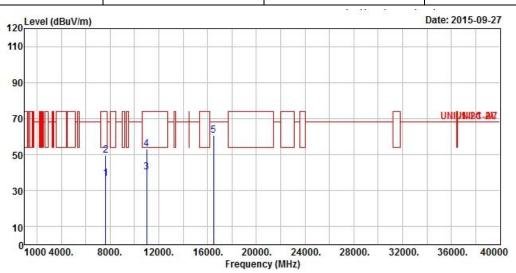


	Freq	Level		Limit Line					
	MHz	dBuV/m	dB	dBuV/m	dBuV	dB/m	dB	dB	-
1	7158.000	48.46	-19.74	68.20	42.24	35.86	5.28	34.92	Peak
2	11340.000	39.44	-14.56	54.00	29.25	38.20	6.32	34.33	Average
3	11340.000	53.62	-20.38	74.00	43.43	38.20		34.33	The state of the s
4	17010.000	62.15	-6.05	68.20	45.50	41.51	8.99	33.85	Peak

- Note 1: ">20dB" means spurious emission levels that exceed the level of 20 dB below the applicable limit.
- Note 2: "N/F" means Nothing Found spurious emissions (No spurious emissions were detected.)
- Note 3: Measurement receive antenna polarization: H (Horizontal), V (Vertical)
- Note 4: For restricted bands, the peak measurement is fully sufficient, as the max field strength as measured with the Peak-Detector meets the AV-Limit so that the AV level does not need to be reported in addition.
- Note 5: For un-restricted bands emission satisfies both the average and peak limits of 15.209, it is not required to satisfy the -27 dBm peak emission limit of 15.407.
- Note 6: No level of unwanted emissions exceeds the level of the fundamental emission.

SPORTON INTERNATIONAL INC. : 137 of 191
TEL: 886-3-327-3456 : Report Version : Rev. 01

Transmitter Radiated Unwanted Emissions (Above 1GHz)								
Modulation Mode 11a Test Freq. (MHz) 5500								
N <sub>TX</sub> 1 Polarization V								



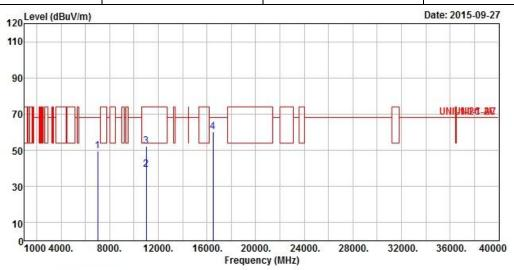
	Freq	Level	Over Limit	Limit Line		Antenna Factor			Remark
	MHz	dBuV/m	dB	dBuV/m	dBuV	dB/m	dB	dB	il.
1	7642.000	36.85	-17.15	54.00	30.23	36.03	5.61	35.02	Average
2	7642.000	49.61	-24.39	74.00	42.99	36.03	5.61	35.02	Peak
3	11000.000	40.32	-13.68	54.00	29.99	38.20	6.23	34.10	Average
4	11000.000	52.98	-21.02	74.00	42.65	38.20	6.23	34.10	Peak
5	16500.000	60.83	-7.37	68.20	45.40	41.50	8.70	34.77	Peak

- Note 1: ">20dB" means spurious emission levels that exceed the level of 20 dB below the applicable limit.
- Note 2: "N/F" means Nothing Found spurious emissions (No spurious emissions were detected.)
- Note 3: Measurement receive antenna polarization: H (Horizontal), V (Vertical)
- Note 4: For restricted bands, the peak measurement is fully sufficient, as the max field strength as measured with the Peak-Detector meets the AV-Limit so that the AV level does not need to be reported in addition.
- Note 5: For un-restricted bands emission satisfies both the average and peak limits of 15.209, it is not required to satisfy the -27 dBm peak emission limit of 15.407.
- Note 6: No level of unwanted emissions exceeds the level of the fundamental emission.

SPORTON INTERNATIONAL INC. Page No. : 138 of 191
TEL: 886-3-327-3456 Report Version : Rev. 01

Report No.: FR131667-15AN

Transmitter Radiated Unwanted Emissions (Above 1GHz)							
Modulation Mode	11a	Test Freq. (MHz)	5500				
N <sub>TX</sub>	1	Polarization	Н				



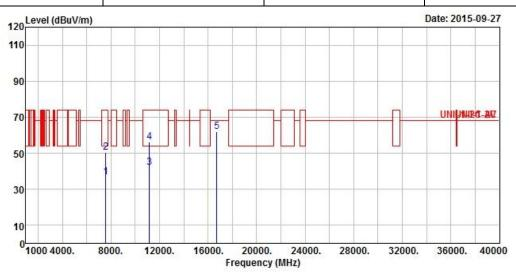
	Freq	Level		Limit Line					Remark
	MHz	dBuV/m	dB	dBuV/m	dBuV	dB/m	dB	dB	( <u>)</u>
1	7009.000	49.61	-18.59	68.20	43.61	35.80	5.09	34.89	Peak
2	11000.000	39.56	-14.44	54.00	29.23	38.20	6.23	34.10	Average
3	11000.000	52.32	-21.68	74.00	41.99	38.20	6.23	34.10	Peak
4	16500.000	60.41	-7.79	68.20	44.98	41.50	8.70	34.77	Peak

- Note 1: ">20dB" means spurious emission levels that exceed the level of 20 dB below the applicable limit.
- Note 2: "N/F" means Nothing Found spurious emissions (No spurious emissions were detected.)
- Note 3: Measurement receive antenna polarization: H (Horizontal), V (Vertical)
- Note 4: For restricted bands, the peak measurement is fully sufficient, as the max field strength as measured with the Peak-Detector meets the AV-Limit so that the AV level does not need to be reported in addition.
- Note 5: For un-restricted bands emission satisfies both the average and peak limits of 15.209, it is not required to satisfy the -27 dBm peak emission limit of 15.407.
- Note 6: No level of unwanted emissions exceeds the level of the fundamental emission.

SPORTON INTERNATIONAL INC. Page No. : 139 of 191
TEL: 886-3-327-3456 Report Version : Rev. 01

	Transmitter Rad	iated Unwanted Emissions (Above	1GHz)
Modulation Mode	11a	Test Freq. (MHz)	5580
N <sub>TX</sub>	1	Polarization	V

Report No.: FR131667-15AN



	Level	Limit	Line				Preamp Factor	
MHz	dBuV/m	dB	dBuV/m	dBuV	dB/m	dB	dB	7
7585.000	36.68	-17.32	54.00	30.02	36.02	5.64	35.00	Average
7585.000	50.28	-23.72	74.00	43.62	36.02	5.64	35.00	Peak
1160.000	42.28	-11.72	54.00	32.01	38.20	6.28	34.21	Average
1160.000	56.26	-17.74	74.00	45.99	38.20	6.28	34.21	Peak
6740.000	61.82	-6.38	68.20	45.80	41.50	8.86	34.34	Peak
	MHz 7585.000 7585.000 1160.000	MHz dBuV/m 7585.000 36.68 7585.000 50.28 1160.000 42.28 1160.000 56.26	MHz dBuV/m dB 7585.000 36.68 -17.32 7585.000 50.28 -23.72 1160.000 42.28 -11.72 1160.000 56.26 -17.74	MHz dBuV/m dB dBuV/m 7585.000 36.68 -17.32 54.00 7585.000 50.28 -23.72 74.00 1160.000 42.28 -11.72 54.00 1160.000 56.26 -17.74 74.00	MHz dBuV/m dB dBuV/m dBuV 7585.000 36.68 -17.32 54.00 30.02 7585.000 50.28 -23.72 74.00 43.62 1160.000 42.28 -11.72 54.00 32.01 1160.000 56.26 -17.74 74.00 45.99	MHz dBuV/m dB dBuV/m dBuV dB/m 7585.000 36.68 -17.32 54.00 30.02 36.02 7585.000 50.28 -23.72 74.00 43.62 36.02 1160.000 42.28 -11.72 54.00 32.01 38.20 1160.000 56.26 -17.74 74.00 45.99 38.20	MHz dBuV/m dB dBuV/m dBuV dB/m dB 7585.000 36.68 -17.32 54.00 30.02 36.02 5.64 7585.000 50.28 -23.72 74.00 43.62 36.02 5.64 1160.000 42.28 -11.72 54.00 32.01 38.20 6.28 1160.000 56.26 -17.74 74.00 45.99 38.20 6.28	MHz dBuV/m dB dBuV/m dBuV dB/m dB dB 7585.000 36.68 -17.32 54.00 30.02 36.02 5.64 35.00 7585.000 50.28 -23.72 74.00 43.62 36.02 5.64 35.00 1160.000 42.28 -11.72 54.00 32.01 38.20 6.28 34.21 1160.000 56.26 -17.74 74.00 45.99 38.20 6.28 34.21

- Note 1: ">20dB" means spurious emission levels that exceed the level of 20 dB below the applicable limit.
- Note 2: "N/F" means Nothing Found spurious emissions (No spurious emissions were detected.)
- Note 3: Measurement receive antenna polarization: H (Horizontal), V (Vertical)
- Note 4: For restricted bands, the peak measurement is fully sufficient, as the max field strength as measured with the Peak-Detector meets the AV-Limit so that the AV level does not need to be reported in addition.
- Note 5: For un-restricted bands emission satisfies both the average and peak limits of 15.209, it is not required to satisfy the -27 dBm peak emission limit of 15.407.
- Note 6: No level of unwanted emissions exceeds the level of the fundamental emission.

SPORTON INTERNATIONAL INC. Page No. : 140 of 191
TEL: 886-3-327-3456 Report Version : Rev. 01

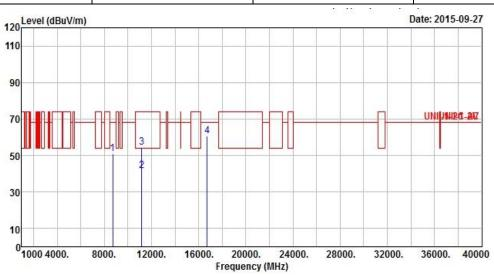


Transmitter Radiated Unwanted Emissions (Above 1GHz)

Modulation Mode 11a Test Freq. (MHz) 5580

N<sub>TX</sub> 1 Polarization H

Report No.: FR131667-15AN

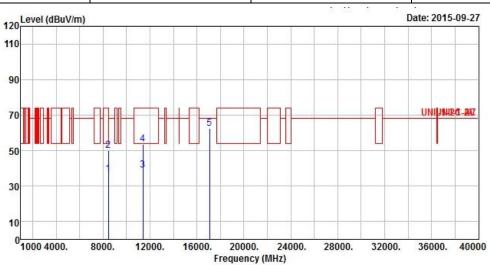


			0ver	Limit	Read	Antenna	Cable	Preamp	
	Freq	Level	Limit	Line	Level	Factor	Loss	Factor	Remark
	MHz	dBuV/m	dB	dBuV/m	dBuV	dB/m	dB	dB	
1	8714.000	50.80	-17.40	68.20	43.86	36.34	5.70	35.10	Peak
2	11160.000	41.41	-12.59	54.00	31.14	38.20	6.28	34.21	Average
3	11160.000	54.25	-19.75	74.00	43.98	38.20	6.28	34.21	Peak
4	16740.000	60.87	-7.33	68.20	44.85	41.50	8.86	34.34	Peak

- Note 1: ">20dB" means spurious emission levels that exceed the level of 20 dB below the applicable limit.
- Note 2: "N/F" means Nothing Found spurious emissions (No spurious emissions were detected.)
- Note 3: Measurement receive antenna polarization: H (Horizontal), V (Vertical)
- Note 4: For restricted bands, the peak measurement is fully sufficient, as the max field strength as measured with the Peak-Detector meets the AV-Limit so that the AV level does not need to be reported in addition.
- Note 5: For un-restricted bands emission satisfies both the average and peak limits of 15.209, it is not required to satisfy the -27 dBm peak emission limit of 15.407.
- Note 6: No level of unwanted emissions exceeds the level of the fundamental emission.

SPORTON INTERNATIONAL INC. Page No. : 141 of 191
TEL: 886-3-327-3456 Report Version : Rev. 01

Tra	nsmitter Radiated Unwan	ted Emissions (Above 1G	Hz)
Modulation Mode	11a	Test Freq. (MHz)	5700
$N_{TX}$	1	Polarization	V

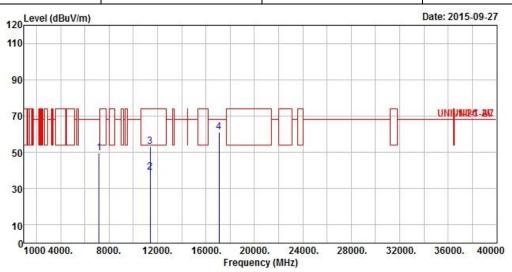


	Freq	Level	Over Limit			Antenna Factor			Remark
	MHz	dBuV/m	dB	dBuV/m	dBuV	dB/m	dB	dB	
1	8452.000	36.89	-17.11	54.00	30.23	36.28	5.45	35.07	Average
2	8452.000	50.07	-23.93	74.00	43.41	36.28	5.45	35.07	Peak
3	11400.000	39.16	-14.84	54.00	29.01	38.20	6.34	34.39	Average
4	11400.000	53.67	-20.33	74.00	43.52	38.20	6.34	34.39	Peak
5	17100.000	62.42	-5.78	68.20	45.74	41.54	8.98	33.84	Peak

- Note 1: ">20dB" means spurious emission levels that exceed the level of 20 dB below the applicable limit.
- Note 2: "N/F" means Nothing Found spurious emissions (No spurious emissions were detected.)
- Note 3: Measurement receive antenna polarization: H (Horizontal), V (Vertical)
- Note 4: For restricted bands, the peak measurement is fully sufficient, as the max field strength as measured with the Peak-Detector meets the AV-Limit so that the AV level does not need to be reported in addition.
- Note 5: For un-restricted bands emission satisfies both the average and peak limits of 15.209, it is not required to satisfy the -27 dBm peak emission limit of 15.407.
- Note 6: No level of unwanted emissions exceeds the level of the fundamental emission.

SPORTON INTERNATIONAL INC. Page No. : 142 of 191
TEL: 886-3-327-3456 Report Version : Rev. 01

Tra	nsmitter Radiated Unwan	ted Emissions (Above 1G	Hz)
Modulation Mode	11a	Test Freq. (MHz)	5700
$N_{TX}$	1	Polarization	Н

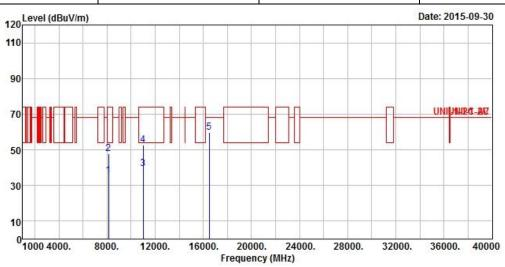


	F	1.000.000		Limit					D
	Freq	revel	Limit	Line	revel	Factor	Loss	Factor	Kemark
	MHz	dBuV/m	dB	dBuV/m	dBuV	dB/m	dB	dB	
1	7196.000	49.53	-18.67	68.20	43.25	35.88	5.33	34.93	Peak
2	11400.000	39.18	-14.82	54.00	29.03	38.20	6.34	34.39	Average
3	11400.000	53.00	-21.00	74.00	42.85	38.20	6.34	34.39	Peak
4	17100.000	61.21	-6.99	68.20	44.53	41.54	8.98	33.84	Peak

- Note 1: ">20dB" means spurious emission levels that exceed the level of 20 dB below the applicable limit.
- Note 2: "N/F" means Nothing Found spurious emissions (No spurious emissions were detected.)
- Note 3: Measurement receive antenna polarization: H (Horizontal), V (Vertical)
- Note 4: For restricted bands, the peak measurement is fully sufficient, as the max field strength as measured with the Peak-Detector meets the AV-Limit so that the AV level does not need to be reported in addition.
- Note 5: For un-restricted bands emission satisfies both the average and peak limits of 15.209, it is not required to satisfy the -27 dBm peak emission limit of 15.407.
- Note 6: No level of unwanted emissions exceeds the level of the fundamental emission.

SPORTON INTERNATIONAL INC. Page No. : 143 of 191
TEL: 886-3-327-3456 Report Version : Rev. 01

Tra	nsmitter Radiated Unwan	ted Emissions (Above 1G	Hz)
Modulation Mode	HT20	Test Freq. (MHz)	5500
N <sub>TX</sub>	1	Polarization	V

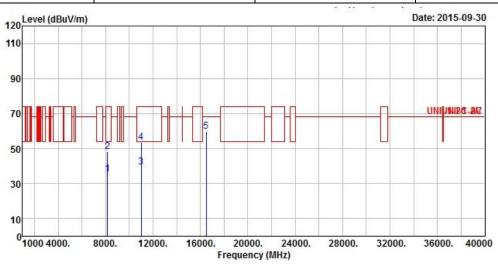


	Freq	Level		Limit Line					Remark
	MHz	dBuV/m	dB	dBuV/m	dBuV	dB/m	dB	dB	<u> </u>
1	8128.000	35.38	-18.62	54.00	28.99	36.15	5.36	35.12	Average
2	8128.000	47.74	-26.26	74.00	41.35	36.15	5.36	35.12	Peak
3	11000.000	39.23	-14.77	54.00	28.90	38.20	6.23	34.10	Average
4	11000.000	52.64	-21.36	74.00	42.31	38.20	6.23	34.10	Peak
5	16500.000	59.88	-8.32	68.20	44.45	41.50	8.70	34.77	Peak

- Note 1: ">20dB" means spurious emission levels that exceed the level of 20 dB below the applicable limit.
- Note 2: "N/F" means Nothing Found spurious emissions (No spurious emissions were detected.)
- Note 3: Measurement receive antenna polarization: H (Horizontal), V (Vertical)
- Note 4: For restricted bands, the peak measurement is fully sufficient, as the max field strength as measured with the Peak-Detector meets the AV-Limit so that the AV level does not need to be reported in addition.
- Note 5: For un-restricted bands emission satisfies both the average and peak limits of 15.209, it is not required to satisfy the -27 dBm peak emission limit of 15.407.
- Note 6: No level of unwanted emissions exceeds the level of the fundamental emission.

SPORTON INTERNATIONAL INC. Page No. : 144 of 191
TEL: 886-3-327-3456 Report Version : Rev. 01

Transmitter Radiated Unwanted Emissions (Above 1GHz)								
Modulation Mode	HT20	Test Freq. (MHz)	5500					
$N_{TX}$	1	Polarization	Н					



	Freq	Level	Over Limit	1 TO 1 TO 1 TO 1 TO 1 TO 1	ReadAntenna Level Factor			Remark	
	MHz	dBuV/m	dB	dBuV/m	dBuV	dB/m	dB	dB	il.
1	8164.000	35.29	-18.71	54.00	28.87	36.16	5.37	35.11	Average
2	8164.000	48.19	-25.81	74.00	41.77	36.16	5.37	35.11	Peak
3	11000.000	39.42	-14.58	54.00	29.09	38.20	6.23	34.10	Average
4	11000.000	53.36	-20.64	74.00	43.03	38.20	6.23	34.10	Peak
5	16500.000	59.60	-8.60	68.20	44.17	41.50	8.70	34.77	Peak

- Note 1: ">20dB" means spurious emission levels that exceed the level of 20 dB below the applicable limit.
- Note 2: "N/F" means Nothing Found spurious emissions (No spurious emissions were detected.)
- Note 3: Measurement receive antenna polarization: H (Horizontal), V (Vertical)
- Note 4: For restricted bands, the peak measurement is fully sufficient, as the max field strength as measured with the Peak-Detector meets the AV-Limit so that the AV level does not need to be reported in addition.
- Note 5: For un-restricted bands emission satisfies both the average and peak limits of 15.209, it is not required to satisfy the -27 dBm peak emission limit of 15.407.
- Note 6: No level of unwanted emissions exceeds the level of the fundamental emission.

SPORTON INTERNATIONAL INC. Page No. : 145 of 191
TEL: 886-3-327-3456 Report Version : Rev. 01