## **Appendix B. Test Photos**

Page No. : B1 of B7

## 1 Photographs of Conducted Emissions Test Configuration



**FRONT VIEW** 



**REAR VIEW** 

Page No. : B2 of B7 RYK-WMIR268GN

FCC ID




**SIDE VIEW** 

Page No. : B3 of B7

## 2 Photographs of Radiated Emissions Test Configuration

For radiated emissions 9kHz~30MHz




**FRONT VIEW** 




**REAR VIEW** 

Page No. : B4 of B7

For radiated emissions 30MHz~1GHz




**FRONT VIEW** 




**REAR VIEW** 

Page No. : B5 of B7

For radiated emissions above 1GHz



**FRONT VIEW** 



**REAR VIEW** 

Page No. : B6 of B7

EUT take a close-up.



FRONT VIEW



**REAR VIEW** 

Page No. : B7 of B7