
### FCC ID:RMXHSBUB-SDS IC:1000V-HSBUBSDS

# **EUT Internal Photos**

Figure 15 Internal View (Removed Cover)



Figure 16 Internal View



## FCC ID:RMXHSBUB-SDS IC:1000V-HSBUBSDS

#### Figure 17 Internal View (FAN)



Figure 18 Internal View (RAM, Front View)



Figure 19 Internal View (RAM, Back View)




Figure 20 Internal View (3G Module, Front View)



### Figure 21 Internal View (3G Module, Front View)



Figure 22 Internal View (3G Module, Back View )



### FCC ID:RMXHSBUB-SDS IC:1000V-HSBUBSDS

Figure 23 Internal View (WiFi+BT Module, Front View)



Figure 24 Internal View (WiFi+BT Module, Front View)





Figure 26 Internal View (Main Board, Front View)




Figure 27 Internal View (Main Board, Back View)





Figure 28 Internal View



## FCC ID:RMXHSBUB-SDS IC:1000V-HSBUBSDS

Figure 29 Internal View (Touch PAD Board, Front View)




Figure 30 Internal View (Touch PAD Board, Back View)



### Figure 31 Internal View (Keyboard)



Figure 32 Internal View (Removed Cover)



# FCC ID:RMXHSBUB-SDS IC:1000V-HSBUBSDS

Figure 33 Internal View




Figure 34 Internal View (LCD Panel, Back View)



Figure 35 Internal View (Control Board)



Figure 36 Internal View (NFC Module, Front View)



Figure 37 Internal View (NFC Module, Back View)

