

# Test setup photos of EUT



#### 1. Orthogonal plane of EUT

- The testing was set in the three orthogonal planes and measured for each position (X, Y, Z).

#### X-axis








#### Y-axis








#### Z-axis








## 2. Photo of Radiated Spurious Emission Test (Below 1 @ )







### 3. Photo of Radiated Spurious Emission Test (Above 1 @)

