
# **Appendix B. Test Photos**

Page No. : B1 of B7 FCC ID : RK9-CBV704W

## 1. Photographs of Conducted Emissions Test Configuration



**FRONT VIEW** 



**REAR VIEW** 

Page No. : B2 of B7 FCC ID : RK9-CBV704W




**SIDE VIEW** 


Page No. : B3 of B7 FCC ID : RK9-CBV704W

### 2. Photographs of Radiated Emissions Test Configuration

For radiated emissions 9kHz~30MHz




**FRONT VIEW** 




**REAR VIEW** 

Page No. : B4 of B7 FCC ID : RK9-CBV704W

#### For radiated emissions 30MHz~1GHz




**FRONT VIEW** 




**REAR VIEW** 

Page No. : B5 of B7 FCC ID : RK9-CBV704W

#### For radiated emissions above 1GHz




#### **FRONT VIEW**



### **REAR VIEW**

Page No. : B6 of B7 FCC ID : RK9-CBV704W

#### **Test Fixture**



#### **FRONT VIEW**



**REAR VIEW** 

Page No. : B7 of B7 FCC ID : RK9-CBV704W