

# **APPENDIX B: Photographs** (Module ZE51-2.4 with antenna connector)



#### **RF MODULE ON DIP SUPPORT**






### EQUIPMENT ON TEST BOARD FOR RADIATED MEASUREMENTS






EQUIPMENT ON TEST BOARD FOR CONDUCTED MEASUREMENTS






#### GENERAL SET-UP FOR RADIATED MEASUREMENTS






#### TEST SET-UP FOR RADIATED MEASUREMENTS BELOW 1 GHz





#### TEST SET-UP FOR RADIATED MEASUREMENTES ABOVE 1GHz





## TEST SET-UP FOR CONDUCTED MEASUREMENTES

