

# Kangtai Electric Co., Ltd. SAR COMPLIANCE REPORT

## **Report Type:**

FCC SAR assessment report

#### Model:

50123USA, 20020USA, SN20012USA, SN20016USA

### **REPORT NUMBER:**

220901272SHA-002

## **ISSUE DATE:**

October 18, 2022

## **DOCUMENT CONTROL NUMBER:**

TTRFFCCSAR-01 V2 © 2022 Intertek





Intertek Testing Services Shanghai Building No.86, 1198 Qinzhou Road (North) Caohejing Development Zone Shanghai 200233, China

Telephone: 86 21 6127 8200

www.intertek.com

Report no.: 220901272SHA-002

**Applicant:** Kangtai Electric Co., Ltd.

No.5, Kangtai Rd., Huanghua Industrial District, Yueqing, Zhejiang,

P.R.China

Manufacturer: Kangtai Electric Co., Ltd.

No.5, Kangtai Rd., Huanghua Industrial District, Yueqing, Zhejiang,

P.R.China

**Factory:** Kangtai Electric Co., Ltd.

No.5, Kangtai Rd., Huanghua Industrial District, Yueqing, Zhejiang,

P.R.China

FCC ID: RHT020

### **SUMMARY:**

Sky Yang

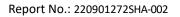
The equipment complies with the requirements according to the following standard(s) or Specification:

KDB447498 D01 General RF Exposure Guidance v07 FCC Part2.1091, FCC Part2.1093 FCC Part1.1307(b)

PREPARED BY:	REVIEWED BY:				
Sky Yang	Zrie. li				
Project Engineer	Reviewer				

Eric Li

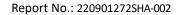
This report is for the exclusive use of Intertek's Client and is provided pursuant to the agreement between Intertek and its Client. Intertek's responsibility and liability are limited to the terms and conditions of the agreement. Intertek assumes no liability to any party, other than to the Client in accordance with the agreement, for any loss, expense or damage occasioned by the use of this report. Only the Client is authorized to permit copying or distribution of this report and then only in its entirety. Any use of the Intertek name or one of its marks for the sale or advertisement of the tested material, product or service must first be approved in writing by Intertek. The observations and test results in this report are relevant only to the sample tested. This report by itself does not imply that the material, product, or service is or has ever been under an Intertek certification program.





# **Revision History**

Report No.	Version	Description	Issued Date		
220901272SHA-002 Rev. 01		Initial issue of report	October 18, 2022		





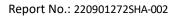
## **1 GENERAL INFORMATION**

# 1.1 Description of Equipment Under Test (EUT)

Product Name:	Transmitter
Model:	50123USA, 20020USA, SN20012USA, SN20016USA
Description of EUT:	The product is a transmitter. It works at 433.92MHz Frequency. There are four models, they are same except the model name. We test 50123USA and list the result in this report.
Rating:	3Vdc, 10mA
Category of EUT:	Class B
EUT type:	☐ Table top ☐ Floor standing
Software Version:	/
Hardware Version:	/
Sample number:	0220925-15-001
Sample received date:	September 26, 2022
Date of test:	September 26, 2022 ~ September 30, 2022

# 1.2 Technical Specification

Operation Frequency:	433.92MHz
Type of Modulation:	ASK
Product Type:	<ul><li></li></ul>
Channel Number:	1
Antenna Designation:	PCB antenna





# 1.3 Description of Test Facility

Name:	Intertek Testing Services Shanghai
Address:	Building 86, No. 1198 Qinzhou Road(North), Shanghai 200233, P.R. China
Telephone:	86 21 61278200
Telefax:	86 21 54262353

The test facility is recognized, certified, or accredited by these organizations:	CNAS Accreditation Lab Registration No. CNAS L0139
	FCC Accredited Lab Designation Number: CN0175
	IC Registration Lab CAB identifier.: CN0014
	VCCI Registration Lab Registration No.: R-14243, G-10845, C-14723, T-12252
	A2LA Accreditation Lab Certificate Number: 3309.02



## 2 SAR Assessment

Test result: Pass

## 2.1 SAR Test Exclusion Limit

This method shall only be used at separation distances up to 40 cm and at frequencies from 0.3 GHz to 6 GHz (inclusive). Pth is given by Formula below:

$$P_{\text{th}} \text{ (mW)} = \begin{cases} ERP_{20 \text{ cm}} (d/20 \text{ cm})^x & d \le 20 \text{ cm} \\ ERP_{20 \text{ cm}} & 20 \text{ cm} < d \le 40 \text{ cm} \end{cases}$$

$$x = -\log_{10} \left( \frac{60}{ERP_{20 \text{ cm}} \sqrt{f}} \right)$$

f is in GHz, d is the separation distance (cm), and  $ERP_{20cm}$  is per Formula above.

The example values shown in below are for illustration only.

	Distance (mm)										
(2		5	10	15	20	25	30	35	40	45	50
	300	39	65	88	110	129	148	166	184	201	217
(MHz)	450	22	44	67	89	112	135	158	180	203	226
ency	835	9	25	44	66	90	116	145	175	207	240
Frequency	1900	3	12	26	44	66	92	122	157	195	236
F	2450	3	10	22	38	59	83	111	143	179	219
	3600	2	8	18	32	49	71	96	125	158	195
	5800	1	6	14	25	40	58	80	106	136	169

## 2.2 Assessment Results

As we can see from the test report 220802983SHA-001:

The highest EIRP adjusted with tune-up tolerance is: 80.9-95.3 = -14.4dBm=0.036mW 0.036mW < 22mW (Test Exclusion Thresholds of 450MHz at 5mm). Therefore, the SAR requirement is deemed to be satisfied without test.