Conducted Emission Limits Test Setup




Conducted Emissions Test Setup

Radiated Emission Limits Test Setup




Radiated Emission Test Setup 30 MHz - 1 GHz




Photograph 1. Test Equipment and setup for various Radiated Measurements 5dbi Omni



Photograph 2. Test Equipment and setup for various Radiated Measurements 10dbi Omni



Photograph 3. Test Equipment and setup for various Radiated Measurements 16dbi Sector



Photograph 4. Test Equipment and setup for various Radiated Measurements 23dbi Panel