

Photograph 1. Conducted Emissions, Test Setup, AC-DC Power Supply



Photograph 2. Conducted Emissions, Test Setup, PoE



Photograph 3. Radiated Emission, Test Setup, AC-DC Power Supply




Photograph 4. Radiated Emission, Test Setup, PoE




Photograph 5. Conducted Emissions, 15.207(a), Test Setup, AC-DC Power Supply




Photograph 6. Conducted Emissions, 15.207(a), Test Setup, PoE




Photograph 7. Radiated Spurious Emissions, Test Setup, 30 MHz – 1 GHz




Photograph 8. Radiated Spurious Emissions, Test Setup, Above 1 GHz



Photograph 9. Radiated Spurious Emissions, Test Setup, 30 MHz – 1 GHz



Photograph 10. Radiated Spurious Emissions, Test Setup, Above 1 GHz



Photograph 11. Above 1 GHz, 2 dBi Duc Antenna