

Appendix B. Test Photos

FCC ID: RAX-AIOS4-0F Page No. : B1 of B10






1. Photographs of Conducted Emissions Test Configuration

Test Mode: Mode 3



FRONT VIEW




REAR VIEW

FCC ID: RAX-AIOS4-0F Page No. : B2 of B10







CLOSE-UP VIEW

FCC ID: RAX-AIOS4-0F Page No. : B3 of B10





2. Photographs of Radiated Emissions Test Configuration

Test Configuration: $9kHz \sim 30MHz$ / Test Mode: Mode 2



FRONT VIEW




REAR VIEW

FCC ID: RAX-AIOS4-0F Page No. : B4 of B10






Test Configuration: 30MHz~1GHz / Test Mode: Mode 2



FRONT VIEW



REAR VIEW

FCC ID: RAX-AIOS4-0F Page No. : B5 of B10








CLOSE-UP VIEW

FCC ID: RAX-AIOS4-0F Page No. : B6 of B10






Test Configuration: Above 1GHz / Test Mode: Mode 2



FRONT VIEW



REAR VIEW

FCC ID: RAX-AIOS4-0F Page No. : B7 of B10








CLOSE-UP VIEW

FCC ID: RAX-AIOS4-0F Page No. : B8 of B10





Test Mode: Mode 4



FRONT VIEW




REAR VIEW

FCC ID: RAX-AIOS4-0F Page No. : B9 of B10







CLOSE-UP VIEW

FCC ID: RAX-AIOS4-0F Page No. : B10 of B10