

Picture 11: Left Hand Touch Cheek Position



Picture 12: Left Hand Tilt 15 Degree Position

Report No.: RXA1307-0086SAR01R2 Page 250 of 254




Picture 13: Right Hand Touch Cheek Position




Picture 14: Right Hand Tilt 15 Degree Position

Report No.: RXA1307-0086SAR01R2 Page 251 of 254



Picture 15: Back Side, the distance from handset to the bottom of the Phantom is 15mm




Picture 16: Front Side, the distance from handset to the bottom of the Phantom is 15mm

Report No.: RXA1307-0086SAR01R2 Page 252 of 254




Picture 17: Back Side, the distance from handset to the bottom of the Phantom is 10mm



Picture 18: Front Side, the distance from handset to the bottom of the Phantom is 10mm

Report No.: RXA1307-0086SAR01R2 Page 253 of 254




Picture 19: Left Edge, the distance from handset to the bottom of the Phantom is 10mm



Picture 20: Right Edge, the distance from handset to the bottom of the Phantom is 10mm

Report No.: RXA1307-0086SAR01R2 Page 254 of 254



Picture 21: Top Edge, the distance from handset to the bottom of the Phantom is 10mm



Picture 22: Bottom Edge, the distance from handset to the bottom of the Phantom is 10mm