

# The Photos of SAR test

# No. 2013SAR00003

#### For

### **TCT Mobile Limited**

## HSDPA/HSUPA/UMTS triband / GSM quad bands mobile phone

Model name: Beetle Lite US

Marketing name: ONE TOUCH 4010A

With

Hardware Version: Proto

**Software Version: vCA2** 

FCC ID: RAD317

Issued Date: 2013-02-06



The test results in this test report relate only to the devices specified in

this report. This report shall not be reproduced except in full without the written approval of TMC Beijing.

#### **Test Laboratory:**

TMC Beijing, Telecommunication Metrology Center of MIIT

No. 52, Huayuan Bei Road, Haidian District, Beijing, P. R. China 100191.

Tel:+86(0)10-62304633-2079, Fax:+86(0)10-62304633 Email:welcome@emcite.com. www.emcite.com



Picture 1: Constituents of the sample – Slide down




**Picture 2: Left Hand Touch Cheek Position** 



Picture 3: Left Hand Tilt 15° Position




Picture 4: Right Hand Touch Cheek Position




Picture 5: Right Hand Tilt 15° Position

## Test positions for body:


The Body SAR is tested at the following 6 test positions all with the distance =10mm between the EUT and the phantom bottom:




**Picture 6: Toward Phantom** 




Picture 6-1: Toward Phantom



Picture 7: Toward Ground




Picture 7-1: Toward Ground




**Picture 8: Toward Ground with Headset** 




**Picture 8-1: Toward Ground with Headset** 




Picture 9: Left Side




Picture 9-1: Left Side




Picture 10: Right Side




Picture 10-1: Right Side



Picture 11: Top Side




Picture 12: Bottom Side



Picture 12-1: Bottom Side



Picture 13: Bottom Side with Headset



Picture 13-1: Bottom Side with Headset