## Navigation key (1) Main menu,confirm rofiles 🔺 /Calendar 🔻 Side key New Messages FM Radio Right softker Voicemail-Del kev **\_**\_\_\_\_\_


Your cellphone.....



Confirm an option (press the middle of the key)

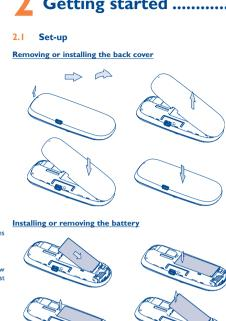
Access to menu (short keypress)

Show/hide shortlist menu(long keypress)

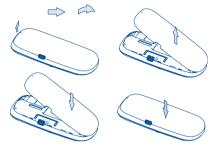


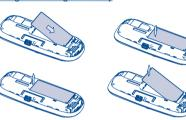
The icons and illustrations in this guide are provided for informational purposes (i) Depending on your network operator

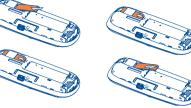












Place the SIM card with the chip facing downwards and slide it into its housing. Make sure that it is correctly inserted. To remove the card, press destination and confirm with key. the bottom and slide it out. Please power off your cellphone before you remove the SIM card

## 2.2 Power on your cellphone

Hold down the Akey until the cellphone powers on.

## Power off your cellphone

Hold down the key from the main screen.

## Calls.....

## Making a call

Dial the desired number then press the key to place the call. If you or the message contains more than 8 pages of text. make a mistake, you can delete the incorrect digits by pressing the right

To hang up the call, press the Akey.

## Making an emergency call

If your cellphone has network coverage, dial emergency number and press the key to make an emergency call. This works even without a SIM card and without typing the PIN code or unlocking the keypad

## 5.1 Messages: Text/Multimedia message Create message

3.2 Call memory

Change the order

Show/Hide

From the main menu select "Messages" to create text/multimedia

Messages .....

You can access your call memory by pressing the key from the main

Menu arrange.....

From main menu, press left softkey and select "Move" or long keypress

Access "Menu arrange", press key till tick ("V") show or off, it will

key till tick " $\sqrt{}$ " is shown, then move the cursor to your favorite

Main Menu is designed to vary according to your preference.

screen. Check "Outgoing calls", "Missed calls", "Answered calls"

An SMS will be converted to MMS automatically when images, videos, audios, slides, attachments inserted, Subject, CC/BCC/email address added,

All received messages (read and unread) are stored in the same Inbox

## Group by sender/Group by receiver

(1) Depending on your network operator.

OT-255A

ALCATEL

search the messages by pressing the key associated with the first letter of sender/receiver's name.

## Group unread message

Unread messages will always be be positioned above the read messages.

## 5.2 SMS Conversation (chat) (2)

Access to "Options" and select "Settings/SMS Chat mode", keep the conversation going in real time using SMS chat. You may separate chat for every contact with whom you exchange short text messages.



## 6.1 Consulting your directory

To access the **Directory** from the main screen, press the key and select the 😦 icon.

## 6.2 Adding a contact

(2) Depending on your network operator.

Select the contacts list in which you wish to add a contact to, press the 'Options" softkey, select "Add contact" then Save

# Fake Call......

real cellphone call. Press key, pretend answering a call, the screen will display just like have an ongoing call. Press ( key, pretend to reject the call, the call will terminate automatically



Your cellphone is equipped with a Radio (1) with RDS functionality. You can use the application as a traditional Radio with saved channels or with parallel visual information related to the radio program on the display, if while running other applications.

# Internet.....

Your cellphone has an email client with the settings predefined for a few environments popular email services like - GoogleMail, Windows live, Yahoo, AOL, etc.

Access Web options: Homepage, Bookmarks, Go to URL, Last web

address, Recent pages, Offline pages, Alert inbox.

HTML email and image in email not supported.

# Messages can be grouped by sender/receiver ("Options\Group by Protect yourself from annoying situations with the "Fake Call". In this

When the timer reaches, the cellphone will ring and display like receiving a



Games.....

ICE .....



9.3 Weather (1

3-day forecast of favorite cities.

are available: View, Add/Edit. Delete.

# Media album.....

You will have an access to all audio and visual files stored in cellphone or in Allows you to have settings of date and time, including 12/24h format. Medium Album. You can access a number of items with this option: My audios, My images, My creations, Unknown files and Memory 15.5.3 World clock

(i) The option of Group by receiver is available in Outbox, Sent, and Draft folders (ii) The quality of the radio depends on the coverage of the radio station in that Depending on your network operator. May cause additional network charges roaming states.

## Your cellphone is equipped with a weather function for consulting up to Services......

Contact your network operator to check service availability.

Contact your network operator to check service availability

## Others..... ICE (in case of emergency) are 3 numbers emergency services can call if you have an accident, you can also add useful information such as blood type, allergy. Access to "ICE" menu from main menu and below options

15.1 Calendar Once you enter this menu from main menu, there is a monthly-view Days with events entered will be marked in color.

15.2 Calculator Access this feature by selecting "Calculator" from the main menu. ou tune to stations that offer Visual Radio service. You can listen to it Your cellphones includes some games, Select "Game settings", it allows Enter a number, select the type of operation to be performed using the

softkey to display the result. You can create a note in text or voice format by accessing "Notes" from My numbers

15.4 Tasks With this menu, you may personalize ringtones for different events and Enables you to easily manage and track the progress of an task with priorities. All the tasks will be sorted by due date

## Your cellphone has a built-in alarm clock with a snooze feature

15.5 Clock

The World clock shows current local time and the time zone in different

The stopwatch is a simple application for measuring time with the possibility

15.6 Converter.

Unit converter and Currency converter



From the main menu, select the menu icon 20 and select the function of calendar for you to keep track of important meetings, appointments, etc. your choice in order to customize your cellphone: Display, Languages, Headset mode, Input mode, Vocabulary, Keypad, Security, Network, Connectivity, Restore default set, Call settings.

You may set the keypad to which you prefer to.

you to manage settings, in which you may set background audio and navigation keys, and enter the second number, then press key or left Fn + Keys: you may define the combined Fn key function and to get shortcuts with below options: Edit/Add/Delete .

## 16.2 Call settings

Type in or modify your cellphone number or the number to access your voicemail and confirm by pressing . Your cellphone number is usually written on your SIM card.

## Billings

You can access different items with this option: Amount, Duration

GPRS counter. Beep duration.

To write messages, there are two writing methods:

- Normal: this mode allows you to type a text by choosing a letter or a sequence of characters associated with a key.

- Predictive with the Zi mode: This mode speeds up the writing of your text.

Press once: input top-half character. Press twice: lock top-half character inputting mode, then press once to unlock top-half character inputting mode.

Long press: access to Dictionary

Long keypress & Fn + Sym: popup smileys page

Long press: press to switch language Fn+Space: switch input mode

Short press once: only switch one character from minuscule to uppercase Short press twice: lock uppercase input mode

> Short press once: to eZi Abc Short press twice: to eZi ABC

## Latin input mode......

Short keypress: access the Symbols table

Short press: input space

In abc (Multitapabc) input mode (no Abc mode):

Short press once: unlock the uppercase In eZiahc (Smartahc) input mode:

Short keypress: delete one by one. Long keypress: delete one by one quickly ALCATEL is a trademark of Alcatel-Lucent and is used under license by TCT Mobile Limited.

> All rights reserved © Copyright 2010 TCT Mobile Limited.

TCT Mobile Limited reserves the right to alter material or technical specification without prior notice.

13

Prolonged exposure to music at full volume on the music player may damage the listener's hearing. Set your cellphone volume safely. Use only eadphones recommended by TCT Mobile Limited and its affiliates.

English - CJB21EBALAAA

IP3041\_255A\_QG\_Eng\_USA\_03\_100604.indd 1 2010-6-4 14:52:40

The manufacturer disclaims any liability for damage, which may result as a max value depends on device, materials and housing paint/texture) consequence of improper use or use contrary to the instructions contained Over 55°C the legibility of the cellphone's display may be impaired, though this is

### TRAFFIC SAFETY

real risk, even when the hands-free kit is used (car kit, headset...), drivers are Do not paint it. requested to refrain from using their cellphone when the vehicle is not parked. Use only batteries battery chargers and accessories which are recommended by Check the laws and regulations on the use of wireless cellphones and their. TCT Mobile Limited and its affiliates and are compatible with your cellphone accessories in the areas where you drive. Always obey them. The use of these model. TCT Mobile Limited and its affiliates disclaim any liability for damage caused by the use of other chargers or batteries

the radio. Using a headphone can be dangerous and forbidden in some areas.

with the vehicle's electronic systems such as ABS anti-lock brakes or airbags. To information stored in your cellphone. ensure that there is no problem:

- do not place your cellphone on top of the dashboard or within an airbag deployment area.
- check with your car dealer or the car manufacturer to make sure that the car's electronic devices are shielded from cellphone RF energy.

## CONDITIONS OF USE:

You are advised to switch off the cellphone from time to time to optimize it Switch the cellphone off before boarding an aircraft to avoid prosecution

Switch the cellphone off when you are in health care facilities except in designated areas. As with many other types of equipment now in regular use, cellphones can interfere with other electrical or electronic devices, or equipment using radio

Switch the cellphone off when you are near gas or flammable liquids. Strictly obey all signs and instructions posted in a fuel depot, gas station, or chemical plant, or in

When you play games on your cellphone, you may experience occa any potentially explosive atmosphere

medical device such as a pacemaker, a hearing aid or insulin pump. In particular other musculoskeletal disorders: when using the cellphone you should hold it against the ear on the opposite side . Take a minimum of a 15-minute break every hour of game playing. to the device, if any,

To avoid hearing impairment, answer the call before holding your cellphone to your ear. Also move the handset away from your ear while using the "hands-free" option pecause the amplified volume might cause hearing damage

Do not let children use the cellphone and/or play with the cellphone and accessories without supervision

When replacing the cover please note that your cellphone may contain substance that could create an allergic reaction 15

Always handle your cellphone with care and keep it in a clean and dust-free place PRIVACY: ditions (moisture, humidity, rain, infiltration of liquids, dust, sea air, etc.). The We recommend that you read this chapter carefully before using your cellphone. manufacturer's recommended operating temperature range is -10°C to +55°C (the

temporary and not serious

Do not open or attempt to repair your cellphone yoursel Do not drop, throw or try to bend your cellphone

When driving, do not use your cellphone and headphone to listen to music or to Your cellphone should not be disposed of in a municipal waste. Please check local regulations for disposal of electronic products

When switched on, your cellphone emits electromagnetic waves that can interfere Remember to make back-up copies or keep a written record of all important

lights, or when playing video games. These seizures or blackouts may occur even if a person never had a previous seizure or blackout If you have experienced seizures or blackouts, or if you have a family history of such occurrences, please consult your doctor before playing video games on your cellphone or enabling a flashinglights feature on your cellphone. Parents should monitor their children's use of regulations. Only use the battery for the purpose for which it was designed. Never video games or other features that incorporate flashing lights on the cellphones. All use damaged batteries or those not recommended by TCT Mobile Limited and/or persons should discontinue use and consult a doctor if any of the following its affiliates. symptoms occur; convulsion, eye or muscle twitching, loss of awareness, involuntary ements, or disorientation. To limit the likelihood of such symptoms, please take

Do not play or use a flashing-lights feature if you are tired or need sleep.

- Take a minimum of a 15-minute break hourly
- Play in a well lit environment.

Play at the farthest distance possible from the screen

discomfort in your hands, arms, shoulders, neck, or other parts of your body. Follow In European Union countries: When the cellphone is switched on, it should be kept at least 15 cm from any these instructions to avoid problems such as tendinitis, carpal tunnel syndrome, or These collection points are accessible free of charge. All products with this sign

- If your hands, wrists, or arms become tired or sore while playing, stop and rest
- for several hours before playing again. If you continue to have sore hands, wrists, or arms during or after playing, stop the game and see a doctor.

Prolonged exposure to music at full volume on the music player may cause the

ase note that you must respect the laws and regulations in force in your or other jurisdiction(s) where you will use your cellphone regarding and regulations, it may be strictly forbidden to take photographs and/or t record the voices of other people or any of their personal attributes and reproduce or distribute them as this may be considered to be an invasion of

It is the user's sole responsibility to ensure that prior authorization be obtained if ecessary, in order to record private or confidential conversations or take a • RADIO WAVES: graph of another person; the manufacturer, the seller or vendor of your THIS CELLPHONE MEETS THE GOVERNMENT'S REQUIREMENTS FOR

### BATTERY AND ACCESSORIES.

Before removing the battery from your cellphone, please make sure that the cellphone is switched off

- Observe the following precautions for battery use
- Do not attempt to open the battery (due to the risk of toxic filmes and burns) Do not puncture, disassemble or cause a short-circuit in a battery.
- Do not burn or dispose of a used battery in the garbage or store it at

Batteries must be disposed of in accordance with locally applicable environmenta



This symbol on your cellphone, the battery and the accessories the end of their life

- Municipal waste disposal centers with specific bins for these items of equipment - Collection bins at points of sale

They will then be recycled, preventing substances being dispose environment, so that their components can be reused.

must be brought to these collection points

## In non European Union jurisdictions

Items of equipment with this symbol are not be thrown into ordinary bins if your jurisdiction or your region has suitable recycling and collection facilities; instead they are to be taken to collection points for them to be recycled In the United States you may learn more about CTIA's Recycling Program at www

listener's hearing impairment. Adjust the volume before placing headphones CAUTION: RISK OF EXPLOSION IF BATTERY IS REPLACED BY AN INSTRUCTIONS

### • CHARGERS

The chargers designed for your cellphone meet with the standard for safety of information technology equipment and office equipment use. Due to different residential installation. This equipment generates, uses and can radiate radio applicable electrical specifications, a charger you purchased in one jurisdiction may frequency energy and, if not installed and used in accordance with the instructions, not work in another jurisdiction. They should be used for this purpose only. Characteristics of power supply (depending on the country):

Travel charger: Input: 100-240 V. 50/60 Hz. 150 mA Output: 5 V. 350/400 mA

Lithium 650 mAh

## EXPOSURE TO RADIO WAVES

Your cellphone is a radio transmitter and receiver. It is designed and manufactured not to exceed the emission limits for exposure to radio-frequency (RF) energy. These limits are part of comprehensive guidelines and establish permitted levels of RF energy for the general population. The guidelines are based on standards that were developed by independent scientific organizations through periodic and thorough evaluation of scientific studies. These guidelines include a substantial safety margin (e.g. FM broadcast), they bear the following statement: designed to ensure the safety of all persons, regardless of age and health.

The exposure standard for cellphones employs a unit of measurement known as the condition that this device does not cause harmful interference. ecific Absorption Rate, or SAR. The SAR limit set by public authorities such as the For other devices, they bear the following statement: Federal Communications Commission of the US Government (FCC), or by Industry

This device complies with Part 15 of the FCC Rules, Operation is subject to t Canada, is 1.6 W/kg averaged over 1 gram of body tissue. Tests for SAR are conducted following two conditions: using standard operating positions with the cellphone transmitting at its highest
(I) this device may not cause harmful interference certified power level in all tested frequency bands.

Although the SAR is determined at the highest certified power level, the actual SAR level of the cellphone while operating can be well below the maximum value. This is means that these products must be taken to collection points at because the cellphone is designed to operate at multiple power levels so as to use only the power required to reach the network. In general, the closer you are to a wireless base station antenna, the lower the power output of the cellphone Before a cellphone model is available for sale to the public, compliance with national ulations and standards must be shown.

the ear and 1.08 W/Kg for use close to the body.

While there may be differences between the SAR levels of various cellphones and at various positions, they all meet the government requirement for RF exposure. For  $\, \bullet \, \, \text{LICENCES} \,$ body-worn operation, the cellphone meets FCC RF exposure guidelines provided Obigo® that it is used with a non-metallic accessory with the handset at least 1.5 cm fro the body. Use of other accessories may not ensure compliance with FCC RF or eZiText™ and Zi™ are trademarks of Zi Corporation and/or its exposure guidelines.

The World Health Organization (WHO) considers that present scientific information does not indicate the need for any special precautions for use of cellphones. If individuals are concerned, they might choose to limit their own or their children's RF exposure by limiting the length of calls, or using "hands-free" devices to keep on or in your ear. Only use headphones recommended by TCT Mobile

INCORRECT TYPE. DISPOSE OF USED BATTERIES ACCORDING TO THE

information about electromagnetic fields and public health are available on the following website: http://www.who.int/peh-emf.

Home A.C./Travel chargers will operate within the temperature range of 0°C to 40°C. Class R digital device pursuant to part 15 of the ECC Rules These limits are designed to provide reasonable protection against harmful interference in a may cause harmful interference to radio communications. However, there is no • Hot Line Number: see "TCT Mobile Services" leaflet or go to guarantee that interference to radio or television reception, which can be etermined by turning the equipment off and on, the user is encouraged to try to correct the interference by one or more of the following measures:

- Recrient or relocate the receiving antenna.
- Increase the separation between the equipment and receiver Connect the equipment into an outlet on a circuit different from that to which
- the receiver is connected

Consult the dealer or an experienced radio/TV technician for help. Changes or modifications not expressly approved by the party responsible empliance could void the user's authority to operate the equipment

For the receiver devices associated with the operation of a licensed radio service This device complies with Part 15 of the FCC Rules. Operation is subject to the **Protection against theft** (1)

- (2) this device must accept any interference received, including interference that
- may cause undesired operation Your cellphone is equipped with a built-in antenna. For optimal operation you

should avoid touching it or degrading it

As mobile devices offer a range of functions, they can be used in positions other than against your ear. In such circumstances the device will be compliant with the **Disclaimer** guidelines when used with headset or usb data cable. If you are using another

There may be certain differences between the user manual description and The highest SAR value for this model cellphone when tested is 1.15 W/Kg for use at accessory ensure that whatever product is used is free of any metal and that it positions the cellphone at least 2cm away from the body

is a registered trademark of Obigo AB

## Website: www.alcatel-mobilephones.com

On our Internet site you will find our FAO (Frequently Asked Questions) section. You can also contact us by e-mail to ask any questions you may against any defect which may occur during the first six (6) months (1)

languages according to availability on our server; www.alcatel- normal use thereof, you must immediately inform your vendor and mobilephones com

Your cellphone is a transceiver that operates on GSM networks with 850. 1800 and 1900 MHz bands.

Your cellphone is identified by an IMEI (cellphone serial number) shown o the packaging label and in the product's memory. We recommend that you note the number the first time you use your cellphone by entering \* # 0 6 # other costs. and keep it in a safe place. It may be requested by the police or your erator if your cellphone is stolen. This number allows your cellphone to be blocked preventing a third person from using it, even with a different SIM

conditions of normal use during the warranty period of twelve (12) months (1) from the date of purchase as shown on your original invoice. Batteries (2) and accessories sold with your cellphone are also warranted from the date of purchase as shown on your original invoice. An electronic version of this user guide is available in English and other. In case of any defect of your cellphone which prevents you from

Your cellphone is warranted against any defect which may occur in

present your cellphone with your proof of purchase.

If the defect is confirmed your cellphone or part thereof will be either replaced or repaired, as appropriate. Repaired Cellphone and accessories are entitled to a one (I) month warranty for the same defect. Repair or replacement may be carried out using reconditioned components offering equivalent functionality.

This warranty covers the cost of parts and labor but excludes any

the cellphone's operation, depending on the software release of your cellphone or specific operator services

The warranty period may vary depending on your country

(3) The life of a rechargeable cellphone battery in terms of conversation time standby time and total service life will depend on the conditions of use and network configuration. Batteries being considered expendable supplies, the specifications state that you should obtain optimal performance for you cellphone during the first six months after purchase and for approximately 200 more recharges.

() Contact your network operator for service availabilit

This warranty shall not apply to defects to your cellphone and/or **Troubleshooting......** 

- 1) Non-compliance with the instructions for use or installation, o area where your cellphone is used.
- by TCT Mobile Limited
- TCT Mobile Limited or its affiliates or your vendor. 4) Inclement weather, lightning, fire, humidity, infiltration of liquids • Avoid storing large amounts of data in your cellphone as this may or foods, chemical products, download of files, crash, high voltage, corrosion, oxidation...

Your cellphone will not be repaired in case labels or serial numbers (IMEI) have been removed or altered.

There are no express warranties, whether written, oral or implied, other than this printed limited warranty or the mandatory warranty provided by your jurisdiction.

In no event shall TCT Mobile Limited or any of its affiliates be liable for incidental or consequential damages of any nature whatsoever, including but not limited commercial loss, to the full extent those damages can be disclaimed by law. Some countries/states do not allow the exclusion or limitation of incidental or consequential damages, or limitation of the duration of implied warranties, so the preceding limitations or exclusions may not apply to you.

IP3041 255A QG Eng USA 03 100604.indd 2

with technical and safety standards applicable in the geographical Before contacting the aftersales department, you are advised to follow the

- optimize its performance.

## My cellphone will not switch on

- Press until the screen comes on
- Check the battery charge level
- Check the battery contacts, remove and reinstall your battery, then turn your cellphone back on

## My cellphone has not responded for several minutes

- Press the A key

## My screen is difficult to read

- Clean your screen
- conditions of use

## My cellphone will not charge properly

- accompanied by a quiet whistling sound
- Make sure charging is carried out under normal conditions (0°C -+40°C

- 2) Connection to any equipment not supplied or not recommended You are advised to switch off the cellphone from time to time to

## and carry out the following checks:

- Check that your keypad is locked when you are not using your cellphone

- battery charge indicator can take several minutes and may be

- 3) Modification or repair performed by individuals not authorized by You are advised to fully charge ( ) the battery for optimal
  - affect the performance of your cellphone.

- Remove the battery and re-insert it, then switch the cellphone back

- My cellphone turns off by itself
- Check the battery charge level

- Make sure your battery is inserted. It must be inserted before The sound quality of the calls is not optimal plugging in the charger
  - Make sure you are using an Alcatel battery and charger
  - When abroad, check that the electrical current is compatible My cellphone will not connect to a network
  - Try connecting in another location Verify the network coverage with your operator
  - Check with your operator that your SIM card is valid

## Try selecting the available network(s) manually

- Try connecting at a later time if the network is overloaded SIM card error
- Make sure the SIM card has been correctly inserted Verify with your operator that your SIM card is 3V compatible; the
- old 5V SIM cards cannot be used Make sure the chip on your SIM card is not damaged or scratched

## Unable to make outgoing calls

- Make sure you have dialled a valid number and press the key
- For international calls, check the country and area codes Make sure your cellphone is connected to a network, and that the network is not overloaded or unavailable
- Check your subscription status with your operator (credit, SIM card valid, etc.)
- Make sure you have not barred outgoing calls

Make sure that you have not barred certain calls

## Use your cellphone in accordance with the recommended Unable to receive incoming calls

- Make sure your cellphone is switched on and connected to a network (check for overloaded or unavailable network)
- Check your subscription status with your operator (credit, SIM card valid, etc.) Make sure you have not forwarded incoming calls
- Make sure that your battery is not completely discharged; the The caller's name does not appear when a call is received Check that you have subscribed to this service with your operator Your caller has concealed his/her number

## You can adjust the volume during a call by means of the key Check the radio reception icon level

- I am unable to use the features described in the manual Check with your operator to make sure that your subscription
- includes this service

## Make sure this feature does not require an Alcatel accessory When I select a number from my directory, the number is not dialled

Make sure that you have correctly recorded the number in your • Check for free space

I am unable to create a file in my directory Make sure that your SIM card directory is not full; delete some files or save the files in the product directory (i.e. your professional or personal directories)

My callers are unable to leave messages on my voicemail Contact your network operator to check service availability

## Make sure your operator's voicemail number is correctly entered in "My numbers"

Try later if the network is busy

I cannot access my voicemail

## I am unable to send and receive messages MMS, Vox MMS

- Check your cellphone memory available as it might be full Contact your network operator to check service availability and check MMS parameters
- Verify the server center number or your MMS profile with your operator

## some of them or archive them in the product memory "No service" is displayed

You are outside of the network coverage area

The server center may be saturated; try again later

The icon is displayed on my standby screen

## I have already entered 3 incorrect PIN codes

Contact your network operator to obtain the PUK code (Personal Unblocking Key)

- Suite installation I am unable to download new files
- Delete some files
- Make sure that Bluetooth is turned on and your cellphone is visible

- Make sure your battery is not completely used up or damaged.
- Remove your battery, remove your SIM card then power it on

## How to make your battery last longer

- Make sure you follow the complete charge time (minimum 3
- Wait for at least 20 minutes after removing the charger to obtain an exact indication.
- Extend email auto-check interval to as long as possible.

25

- Update news, weather info. upon demand manually or set its auto-

- 20











- I am unable to connect my cellphone to my computer Install first of all Alcatel's PC suite
- Use "Install the connection" and perform the installatio Check that your computer meets the requirements for Alcatel's PC

Make sure that you have selected the country prefix when calling a • Check your subscription status with your operator The cellphone can't be detected by others via Bluetooth

## My cellphone is dead, can't power on

- Hold down # + power on/off key at same time to reset it. ALL User cellphone data: contacts, photos, messages and files, downloade applications like lava games will be lost permanent
- After a partial charge, the battery level indicator may not be exact.
- Switch on the backlight upon request.
- You have saved too many short messages on your SIM card; delete Exit Java background-running applications if unused for a long time



2010-6-4 14:52:41