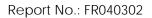


Appendix B. Test Photos

FCC ID: QZE520 Page No. : 1 of 11





1. Photographs of AC Power Line Conducted Emissions Test Configuration

For Ant. 5:

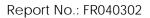


FRONT VIEW



REAR VIEW

FCC ID: QZE520 Page No. : 2 of 11





2. Photographs of Radiated Emissions Test Configuration

9kHz ~30MHz

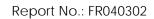


FRONT VIEW



REAR VIEW

FCC ID: QZE520 Page No. : 3 of 11





30MHz~1GHz

For Ant. 1:



FRONT VIEW



REAR VIEW

FCC ID: QZE520 Page No. : 4 of 11





For Ant. 5:

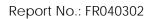


FRONT VIEW



REAR VIEW

FCC ID: QZE520 Page No. : 5 of 11





Above 1GHz

For Ant. 1:

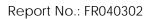


FRONT VIEW




REAR VIEW

FCC ID: QZE520 Page No. : 6 of 11





For Ant. 2:



FRONT VIEW




REAR VIEW

FCC ID: QZE520 Page No. : 7 of 11





For Ant. 3:



FRONT VIEW




REAR VIEW

FCC ID: QZE520 Page No. : 8 of 11





For Ant. 4:




FRONT VIEW




REAR VIEW

FCC ID: QZE520 Page No. : 9 of 11





For Ant. 5:



FRONT VIEW



REAR VIEW

FCC ID: QZE520 Page No. : 10 of 11





For Ant. 6:



FRONT VIEW



REAR VIEW

FCC ID: QZE520 Page No. : 11 of 11