

Appendix B. Test Photos

FCC ID: QZE250 Page No. : 1 of 8





1. Photographs of Conducted Emissions Test Configuration



FRONT VIEW



REAR VIEW

FCC ID: QZE250 Page No. : 2 of 8







SIDE VIEW


FCC ID: QZE250 Page No. : 3 of 8





2. Photographs of Radiated Emissions Test Configuration

9kHz ~1GHz



FRONT VIEW



REAR VIEW


FCC ID: QZE250 Page No. : 4 of 8





Mode 1: Internal Antenna (F Type Ant. 1) for IEEE 802.11a

Mode 1: Internal Antenna (F Type Ant. 1) for IEEE 802.11b/g



FRONT VIEW

REAR VIEW


FCC ID: QZE250 Page No. : 5 of 8





Mode 2: External Antenna (60° Panel Ant. 4) for IEEE 802.11a

Mode 2: External Antenna (60° Panel Ant. 4) for IEEE 802.11b/g



FRONT VIEW


REAR VIEW

FCC ID: QZE250 Page No. : 6 of 8





Mode 3: Omni ANT for 5GHz and 2.4GHz.



FRONT VIEW


REAR VIEW

FCC ID: QZE250 Page No. : 7 of 8





Mode 4: Omnidirectionall for 5GHz and 2.4GHz.



FRONT VIEW

REAR VIEW

FCC ID: QZE250 Page No. : 8 of 8