## Nike+ iPod® WatchRemote

Nike+ iPod<sup>®</sup> WatchRemote is a watch and a remote for the Nike + iPod experience. Hear instant voice feedback of your time, distance, calories and pace when you add the Nike + iPod Sport Kit and Nike+ ready shoes. At any time during a workout, press a button for your PowerSong – the song you love to hear when you need a boost.

A Nike+ iPod® WatchRemote (Included)

в iPod® nano

### C Nike + iPod Sport Kit

Nike+ iPod receiver Nike+ iPod sensor



iPod nano sold separately. Nike + iPod Sport Kit, Nike+ ready shoes sold separately. iPod is a registered trademark of Apple, Inc.

# Linking

Linking the Nike+ iPod® WatchRemote to your iPod nano.

- 1. Connect the Nike+ iPod receiver to the iPod nano.
- 2. Select the following through the menu Nike+iPod > Settings
- 3. Push the play/pause button.
- 4. Select Remote > Link and follow the on-screen instructions.



iPod	-
Music	
Photos	
Extras	
Nike+iPod	
Settings	
Shuffle Songs	

Workout	
Basic	>
Time	>
Distance	>
Calories	>
Settings	
History	>



English

## Workout Functions

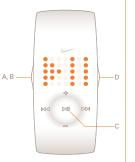
- A Start Workout
- A Voice Feedback

Once the run is started, press to hear instant voice feedback of your time, distance, calories and pace.

B Play PowerSong HOLD FOR 3 SECONDS

PowerSong plays your favorite song when you need a boost.

- c Pause / Resume Workout
- c End Workout HOLD FOR 3 SECONDS AFTER WORKOUT PAUSED
- D Display Time



iPod		Workout	
Music	>	Basic	
Photos	>	Time	
Extras	>	Distance	
Nike+iPod	>	Calories	
Settings	>	Settings	
Shuffle Songs		History	

Settings	
Spoken Feedback	Female
Distances	Miles
Weight	>
Sensor	>
Remote	>

To preset a PowerSong for use during workout, select the following through the iPod nano menu:

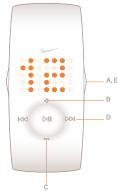
Nike+iPod > Settings > PowerSong > Select one...

## Time Adjust Mode

- A Display Time
- A Enter Adjust Mode (HOLD FOR 3 SECONDS)
- B Increase Number\*/ Adjust Up\*
- c Decrease Number\*/ Adjust Down\*
- D Continue to Next Setting
- E Exit Adjust mode

\*Hold down to scroll quickly



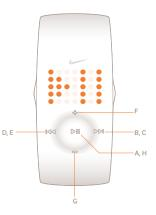


## iPod nano Remote Control Functions

- A Play/Pause
- **B** Next Track
- c Fast Forward HOLD FOR 3 SECONDS
- D Previous Track

### E Rewind HOLD FOR 3 SECONDS

- F Volume Up\*
- G Volume Down\*
- H Put iPod nano to Sleep HOLD FOR 3 SECONDS
- \*Hold down to change volume quickly



### Specifications

### BATTERY TYPE: CR1632 LITHIUN

BATTERY LIFE: The battery in your Nike watch is estimated to last 1 year, depending on frequency and use of certain features. WARNINGI Keep watch batteries away from children. If swallowed, contact a doctor immediately.

WARNINGI Batteries contain chemical substances. They should be disposed of properly according to local regulations

### WATER RESISTANCE: 5ATM

Suitable for immersion of 1 meter for up to 30 minutes. ATTENTION: Water damage may occur if the buttons are pressed underwater.

ATTENTION: Hot steam may cause damage to the watch. Do not wear in steaming shower, spa or hot tub.

ATTENTION: Watch cases and metal bracelets should be rinsed thoroughly in fresh water after being exposed to salt water.

OPERATING TEMPERATURE: -5 TO 50° CELSIUS

#### MATERIAL SPECIFICATIONS

Battery Door: Stainless Steel Buckle: Stainless Steel Case: Polycarbonate Strap: Polyurethane

#### WARNING: NOT A MEDICAL DEVICE.

Should not be used to diagnose, treat or prevent any disease or medical condition.

### SUPPORT

www.nikeplus.com/support/contact Nike consumer affairs: 1-888-350-6453 This document with updates is available online at www.nikeplus.com/manuals/watchremote

