




1. Photographs of Conducted Emissions Test Configuration

Test Mode: Mode 5



FRONT VIEW





2. Photographs of Radiated Emissions Test Configuration

Test Configuration: 30MHz~1GHz / Test Mode: Mode 7



FRONT VIEW

REAR VIEW




Test Configuration: Above 1GHz

Test Mode: Mode 1


For Radiated Emission:







For Band Edge Emission: For Test Mode: 1T1S Mode




FRONT VIEW

REAR VIEW



Appendix H


For Test Mode: 2T2S, 4T1S, 4T4S Mode





Appendix H

Test Mode: Mode 2




FRONT VIEW



Appendix H

Test Mode: Mode 3

For Radiated Emission:




FRONT VIEW





For Band Edge Emission:

For Test Mode: 1T1S, 2T2S, 4T1S, 4T4S Mode



FRONT VIEW

REAR VIEW

_