

Appendix G Test Photos

1. Photographs of Conducted Emissions Test Configuration
Sample 1






Front view



Side view

Sporton International Inc. Page No. : G1 of G14





Under table view

Sporton International Inc. Page No. : G2 of G14

## Sample 2




Front view



Side view

Sporton International Inc. Page No. : G3 of G14





Under table view

Sporton International Inc. Page No. : G4 of G14



Appendix G **Test Photos** 

## 2. Photographs of Radiated Emissions Test Configuration For radiated emissions 30MHz~1GHz

Sample 1 X-axis(1T1S)



Front view




Rear view

Sporton International Inc. Page No. : G5 of G14



Sample 1 Y-axis(2T2S)



Front view




Rear view


Sporton International Inc. Page No. : G6 of G14



Sample 2 Radio 1 Omni Antenna



Front view




Rear view


Sporton International Inc. Page No. : G7 of G14



Sample 2 Radio 1 Panel 1



Front view




Rear view


Sporton International Inc. Page No. : G8 of G14



Sample 2 Radio 1 Panel 2



Front view



Rear view

Sporton International Inc. Page No. : G9 of G14



Appendix G Test Photos



Front view



Rear view

Sporton International Inc. Page No. : G10 of G14



Sample 1 Y-axis(2T2S)



Front view




Rear view

Sporton International Inc. Page No. : G11 of G14



Sample 2 Radio 1 Omni Antenna



Front view



Rear view

Sporton International Inc. Page No. : G12 of G14



Sample 2 Radio 1 Panel 1



Front view



Rear view

Sporton International Inc. Page No. : G13 of G14



Sample 2 Radio 1 Panel 2



Front view



Rear view

——THE END——

Sporton International Inc. Page No. : G14 of G14