


# **Photographs of the Test Configuration**








Report No.: FR482702-04 Page: : 1 of 24



Conducted Emission Test (PIFA antenna, POE mode)






Report No.: FR482702-04 Page: : 2 of 24



Conducted Emission Test (Dipole antenna, Adapter mode)






Report No.: FR482702-04 Page: : 3 of 24



Conducted Emission Test (Dipole antenna, POE mode)







Report No.: FR482702-04 Page: : 4 of 24



## Conducted Emission Test (Directional Panel antenna (model WS-Al-DQ04360), Adapter mode)






Report No.: FR482702-04 Page: : 5 of 24



## Conducted Emission Test (Directional Panel antenna (model WS-Al-DQ04360), POE mode)






Report No.: FR482702-04 Page: : 6 of 24



## Conducted Emission Test (Directional Panel antenna (model WS-Al-DD05120), Adapter mode)






Report No.: FR482702-04 Page: : 7 of 24



## Conducted Emission Test (Directional Panel antenna (model WS-Al-DD05120), POE mode)







Report No.: FR482702-04 Page: : 8 of 24



For 2.4G
Radiated Emission Test (PIFA antenna, Adapter mode)






Report No.: FR482702-04 Page: : 9 of 24



Radiated Emission Test (PIFA antenna, POE mode)







Report No.: FR482702-04 Page: : 10 of 24



Radiated Emission Test (Dipole antenna, Adapter mode)







Report No.: FR482702-04 Page: : 11 of 24



Radiated Emission Test (Dipole antenna, POE mode)







Report No.: FR482702-04 Page: : 12 of 24



Radiated Emission Test (Directional Panel antenna (model WS-Al-DQ04360), Adapter mode)







Report No.: FR482702-04 Page: : 13 of 24



Radiated Emission Test (Directional Panel antenna (model WS-Al-DQ04360), POE mode)







Report No.: FR482702-04 Page: : 14 of 24



Radiated Emission Test (Directional Panel antenna (model WS-Al-DD05120), Adapter mode)







Report No.: FR482702-04 Page: : 15 of 24



Radiated Emission Test (Directional Panel antenna (model WS-Al-DD05120), POE mode)







Report No.: FR482702-04 Page: : 16 of 24



For 5G

Radiated Emission Test (PIFA antenna, Adapter mode)







Report No.: FR482702-04 Page: : 17 of 24



Radiated Emission Test (PIFA antenna, POE mode)







Report No.: FR482702-04 Page: : 18 of 24



Radiated Emission Test (Dipole antenna, Adapter mode)







Report No.: FR482702-04 Page: : 19 of 24



Radiated Emission Test (Dipole antenna, POE mode)







Report No.: FR482702-04 Page: : 20 of 24



Radiated Emission Test (Directional Panel antenna (model WS-Al-DQ04360), Adapter mode)







Report No.: FR482702-04 Page: : 21 of 24



Radiated Emission Test (Directional Panel antenna (model WS-Al-DQ04360), POE mode)






Report No.: FR482702-04 Page: : 22 of 24



Radiated Emission Test (Directional Panel antenna (model WS-Al-DD05120), Adapter mode)






Report No.: FR482702-04 Page: : 23 of 24



Radiated Emission Test (Directional Panel antenna (model WS-Al-DD05120), POE mode)





Report No.: FR482702-04 Page: : 24 of 24