



Photograph No.1 Wireless access point unit internal view




Photograph No.2 Wireless access point unit internal view with LAN Ethernet card removed



Photograph No.3 Wireless LAN Ethernet card front view



Photograph No.4 Wireless LAN Ethernet card view without shield



Photograph No.5 Wireless LAN Ethernet card view without shield




Photograph No.6 Wireless LAN Ethernet card second side view


Photograph No.7 Wireless LAN Ethernet card second side without shield




Photograph No.8 Wireless access point adapter PCB first side view



Photograph No.9 Wireless access point adapter PCB first side view




Photograph No.10 Wireless access point adapter PCB second side view



Photograph No.11 Outlet unit internal view



Photograph No.12 Outlet unit PCB first side view



Photograph No.13 Outlet unit PCB second side view

