
Annex 3: Test Setup Photographs to TEST REPORT No.: 17-1-0290002T08e

According to: FCC Regulations §1.1310 §1.1307(b) § 2.1091 & 2.1093

for

peiker acustic GmbH

Wireless Mobile Interface WMI2-W205 2609-090-305-51



The test results relate only to the individual items which have been tested. This report shall not be reproduced in parts without the written approval of the testing laboratory © Copyright: All rights reserved by CETECOM

Page 1 of 10



TABLE OF CONTENTS:

1. TEST SETUP PHOTOGRAPH


3



1. Test Setup Photographs




Photograph 1: Measurements in the anechoic chamber, 5 cm distance between measurement probe and EUT, Position 1



Photograph 2: Measurements in the anechoic chamber, 10cm distance between measurement probe and EUT, Position 1






Photograph 3 Measurements in the anechoic chamber, 10cm distance between measurement probe and EUT, Position 1




Photograph 4: Measurements in the anechoic chamber, 5cm distance between measurement probe and EUT, Position 2



Annex 3 to Test Report 17-1-0290002T08e, Page 5 of 10



Photograph 5: Measurements in the anechoic chamber, 10cm distance between measurement probe and EUT, Position 2




Photograph 6: Measurements in the anechoic chamber, 10cm distance between measurement probe and EUT, Position 2



Annex 3 to Test Report 17-1-0290002T08e, Page 6 of 10



Photograph 7: Measurements in the anechoic chamber, 5cm distance between measurement probe and EUT, Position 3



Photograph 8: Measurements in the anechoic chamber, 10cm distance between measurement probe and EUT, Position 3



Annex 3 to Test Report 17-1-0290002T08e, Page 7 of 10




Photograph 9: Measurements in the anechoic chamber, 5cm distance between measurement probe and EUT, Position 4




Photograph 10: Measurements in the anechoic chamber, 10cm distance between measurement probe and EUT, Position 4



Annex 3 to Test Report 17-1-0290002T08e, Page 8 of 10




Photograph 11: Measurements in the anechoic chamber, 5cm distance between measurement probe and EUT, Position 5




Photograph 12: Measurements in the anechoic chamber, 10cm distance between measurement probe and EUT, Position 5



Annex 3 to Test Report 17-1-0290002T08e, Page 9 of 10



Photograph 13: Measurements in the anechoic chamber, 5cm distance between measurement probe and EUT, Position 5




Photograph 14: Measurements in the anechoic chamber, 5cm distance between measurement probe and EUT, Position 6



Annex 3 to Test Report 17-1-0290002T08e, Page 10 of 10



Photograph 15: Measurements in the anechoic chamber, 10cm distance between measurement probe and EUT, Position 6



Photograph 18: Measurements in the anechoic chamber, 5cm distance between measurement probe and EUT, Position 6